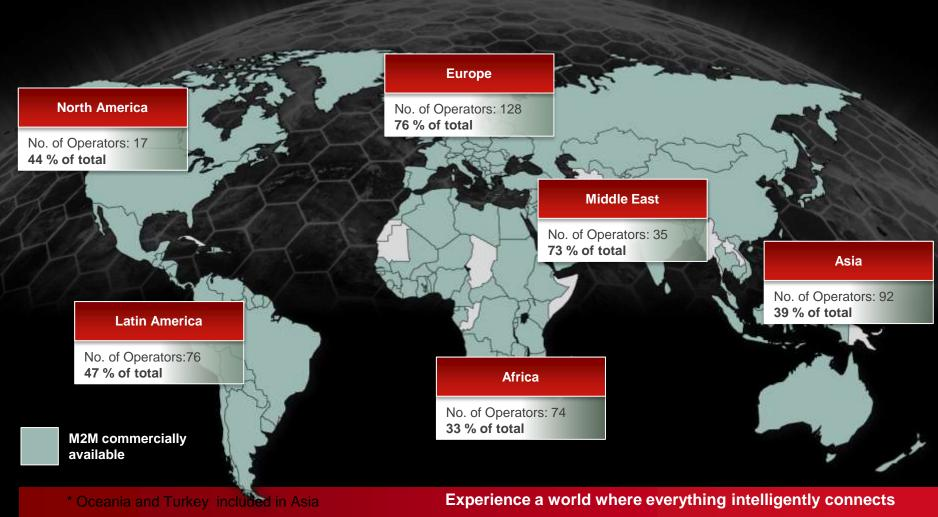


Connected Living World Overview Global Activity

Nearly 50% of all operators offer some kind of M2M services or tariffs

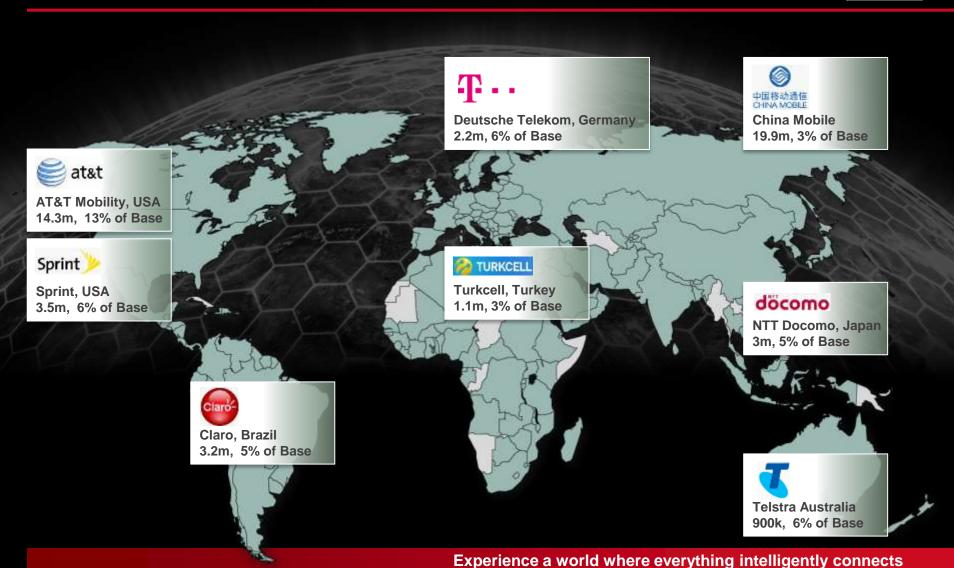


422 Operators across 176 countries currently offer M2M services



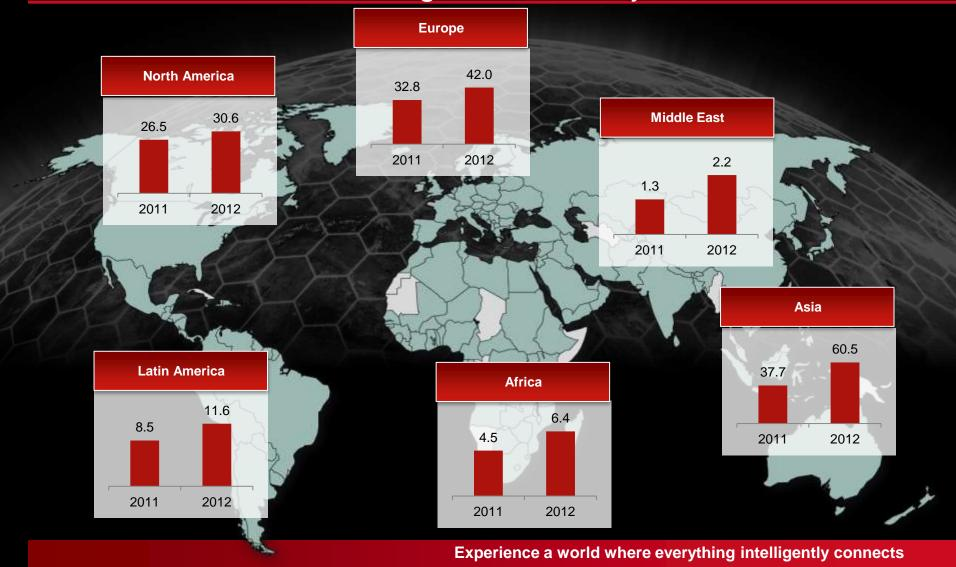
Examples of operator reported M2M connections





Initial estimates show M2M connections around 150m at the end of 2012 – YoY growth of nearly 40%





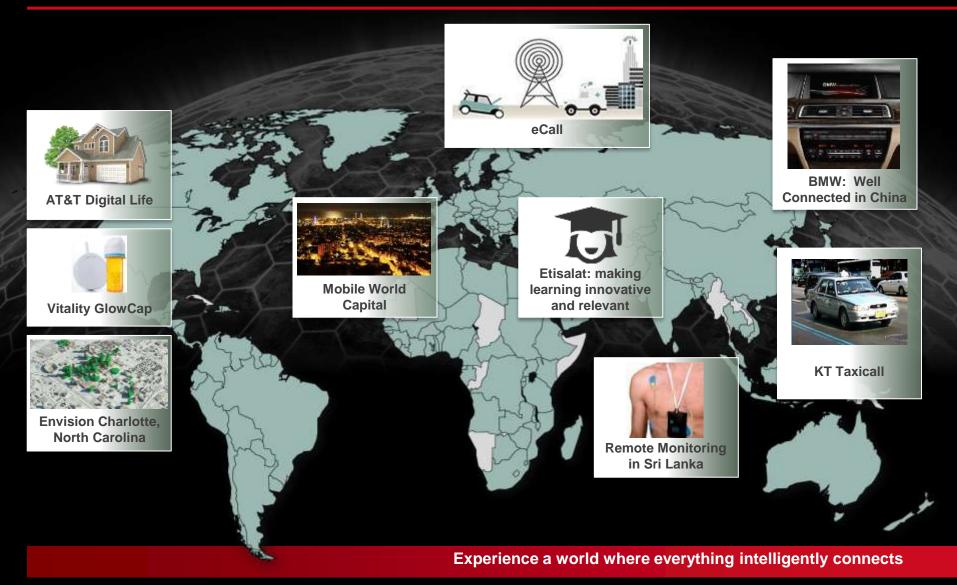
Middle East Regional growth clearly faster than global average – only Asia showing higher growth rates





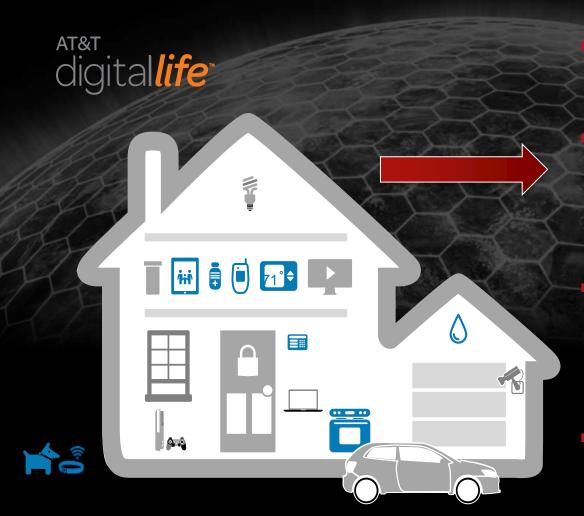
Network Operators already creating solutions that impact lives across the world





AT&T Digital Life





- It's a fully integrated **SMART** security

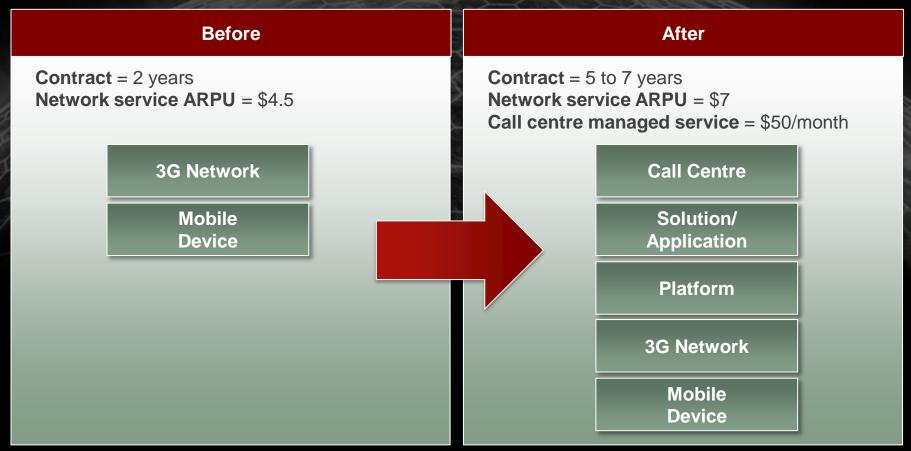
 and automation service
- It's a **SIMPLE** experience, making it easy for customers to learn, build, buy and manage their service
 - It's a **SECURE** solution offering a 24/7 wireless connection to an AT&T owned and operated monitoring center
- It's planned to be a national **SOLUTION** across AT&T's wireless footprint

Moving up the value chain delivers higher revenues





Example: KT Taxicall Service



Accelerating growth and operational efficiency in the M2M world

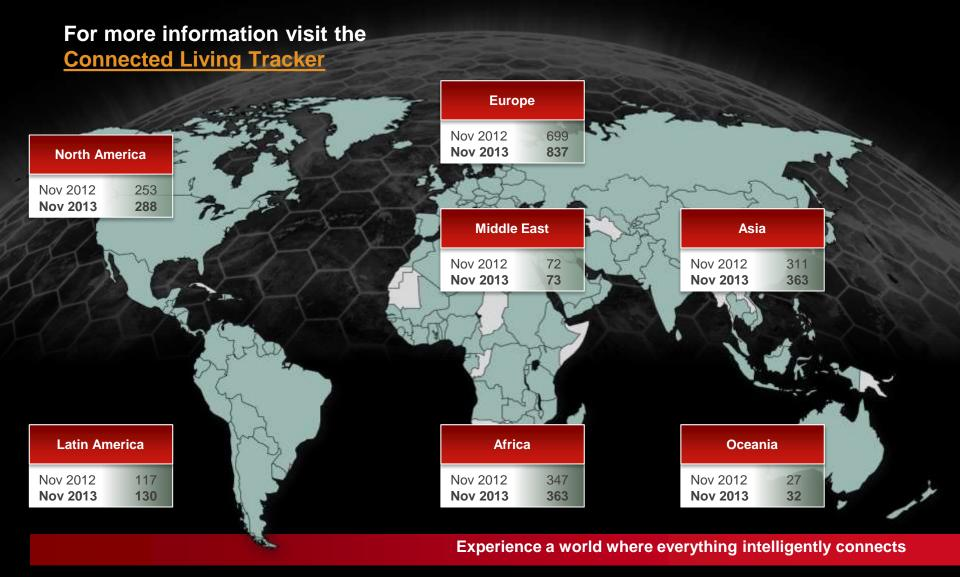
And some of the less well known examples





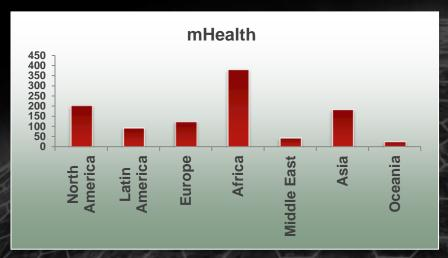
Over 2,200 services tracked globally – up from 1800 in 2012

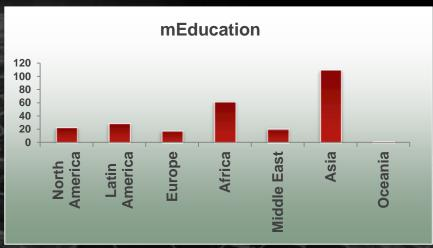


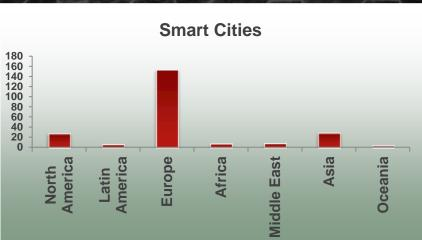


Regional focus on different verticals – reflected in variances in tracked services









- mHealth represents the largest number of services in the Connected Living Tracker – Africa being the largest region
- Asia leading the market in Education language courses a key component
- Europe currently showing the most Smart Cities mobile deployments

Connected Applications – Sound Business Models Deliver Growth



				2020					
Sector		Application Examples	Global % of CAGR M2M		18/19/11	Middle East CAGR % of M2M			
car internet radio	Connected Car	Infotainment and Apps, Navigation, Vehicle Platform	35%	26%		34%	33%	11111111	
	Smart Meters	Automated meter readings	40%	16%	Z	52%	10%	1	
5	Security and Tracking	Automobile tracking, Personal tracking (children, elderly, pets etc.)	25%	14%	X	18%	19%		
Service of the last	Pay as you Drive Insurance	Flexible time, usage, behaviour models in car insurance	42%	7%		25%	1%		
	Healthcare	Assisted Living, Worried Well Monitoring, Remote Monitoring	53%	4%		60%	4%		

Summary – In conclusion



- Initial M2M Connections data showing rapid growth rates in all region –
 Middle East one of the highest across the globe
 - To discuss the M2M data in more detail, please contact:
 - David Evans (devans@gsma.com)
 - Sylwia Kechiche (skechiche@gsma.com)
- Over 2,200 mobile services included in the Connected Living Services tracker
- Intelligent M2M solutions already providing meaningful solutions in everyday lives – with clear revenue opportunities for operators

