CDP SCORE REPORT - CLIMATE CHANGE 2020



GSMA

Region Europe

Country United Kingdom of Great Britain and

Northern Ireland

Questionnaire General

Activity Group Media, telecommunications & data center

services

The CDP Score Report allows companies to understand their score and indicate which categories require attention to reach higher scoring levels. This enables companies to progress towards environmental stewardship through benchmarking and comparison with peers, in order to continuously improve their climate governance. Investors will additionally receive a copy of the CDP Score Report upon request. For further feedback please contact your account manager or your key CDP contact.

Your CDP score



C



Average performance

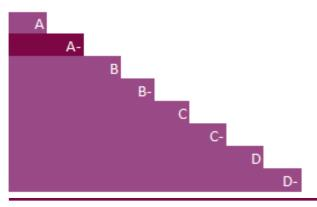


Media, telecommunication s & data center services

Europe

Global Average

UNDERSTANDING YOUR SCORE REPORT



GSMA received a A- which is in the Leadership band. This is higher than the Europe regional average of C, and higher than the Media, telecommunications & data center services sector average of C.

Leadership (A/A-): Implementing current best practices

Management (B/B-): Taking coordinated action on climate issues

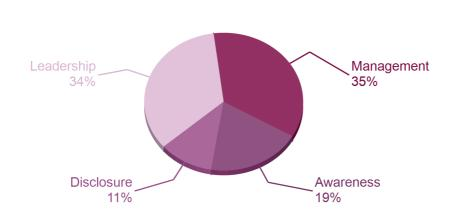
Awareness (C/C-): Knowledge of impacts on, and of, climate issues

Disclosure (D/D-): Transparent about climate issues

ACTIVITY GROUP PERFORMANCE

Media, telecommunications & data center services

Your company is amongst 34% of companies that reached Leadership level in your Activity Group



A sample of A-list companies from your Activity Group:

Bolloré SA

BT Group

Deutsche Telekom AG

Hewlett Packard Enterprise Company

Koninklijke KPN NV (Royal KPN)

CDP SCORE REPORT - CLIMATE CHANGE 2020

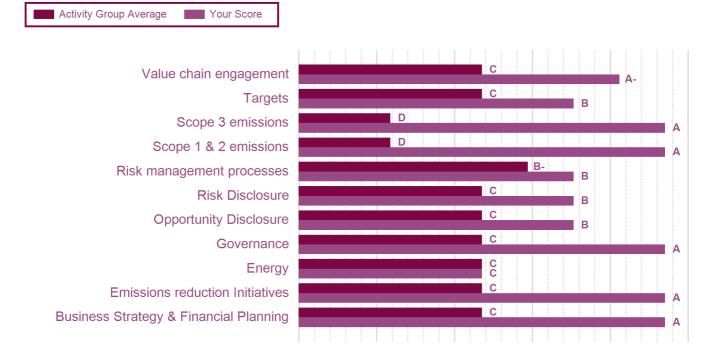


CATEGORY SCORES



If a company scored C or below, they will not have been scored for management or leadership points (the dark purple line represents this). Please download the <u>'CDP Scoring Introduction'</u> for more information.

CATEGORY SCORES BENCHMARKING



Scenario analysis Yes, qualitative

Each category score in the bar chart represents the progression within each scoring level. Some categories have not been included for category score breakdown as either not enough questions feed into these categories to give a representative score or they are not scored at Management and Leadership levels.

Scoring categories are groupings of questions by topic. They are sub-groups of the 2020 questionnaire modules and are consistent across all sectors. Weighting applied to each category varies across sectors to highlight the areas most important to environmental stewardship in specific sectors. To find out more about category weightings for each sector, please download the 'CDP Scoring Categories and Weighting' documents.