Changes to CDP climate change questionnaire for 2023

GSMA & CDP Supply Chain



Content

- Overview: scope of change and headlines
- Changes to note
- Resources
- Q&A



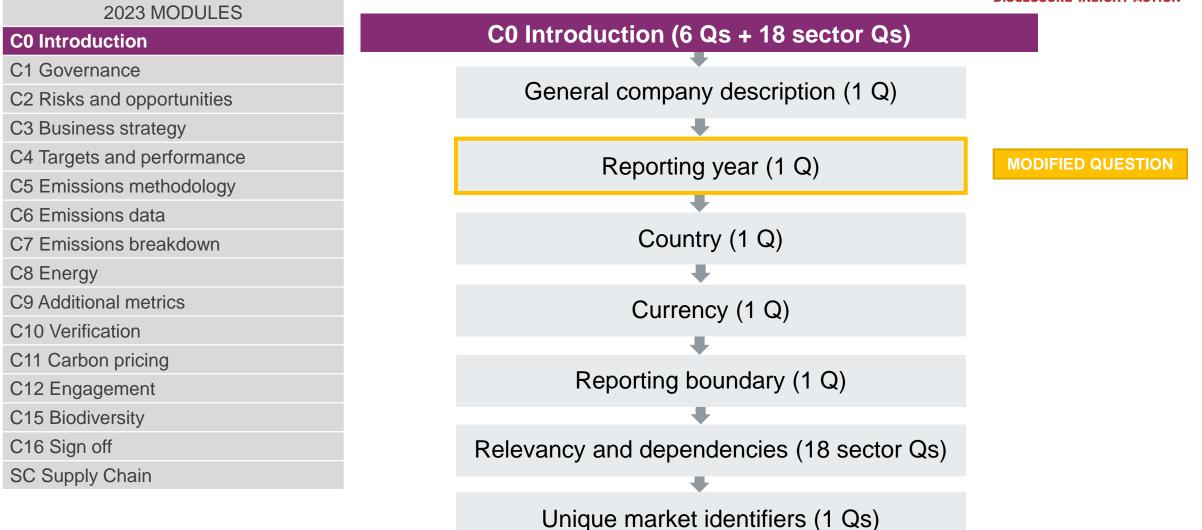
2023 Changes

- 79% of the questionnaire has no change or a minor change
- Removed questions:
 - **1** from the core questionnaire
 - **2** sector-specific questions
- **7** new questions for all companies



C0 Introduction

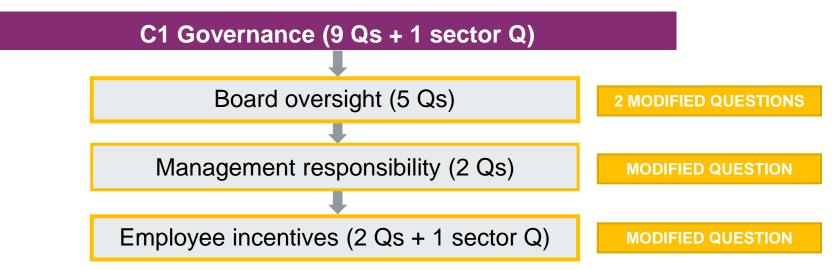




C1 Governance

2023 MODULES





C0 Introduction

C1 Governance

C2 Risks and opportunities

C3 Business strategy

C4 Targets and performance

C5 Emissions methodology

C6 Emissions data

C7 Emissions breakdown

C8 Energy

C9 Additional metrics

C10 Verification

C11 Carbon pricing

C12 Engagement

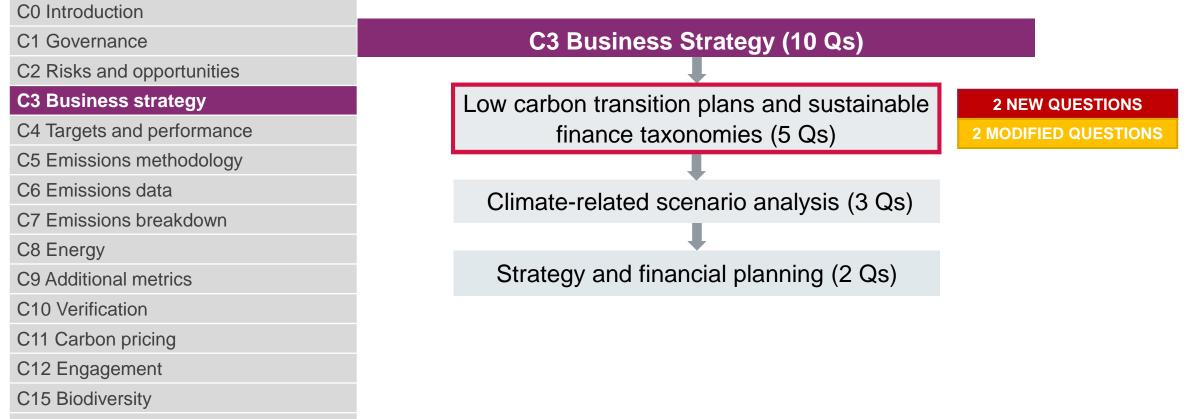
C15 Biodiversity

C16 Sign off

C3 Business strategy



2023 MODULES



C16 Sign off

C3 – Business strategy



(C3.5b) Quantify the percentage share of your spending/revenue that was associated with eligible and aligned activities under the sustainable finance taxonomy in the

reporting year.

NEW QUESTION

- Asks about the share of spending and revenue aligned with sustainable finance taxonomies at the activity level.
- This allows companies to provide evidence of the extent to which their spending and revenue is directed at/derived from activities defined as sustainable by a sustainable finance taxonomy.

1	2	3		4		5	
	Taxonomy under which information is being reported	Taxonomy alignment	Fina	ancial metric(s)	from this	y-aligned turnover activity in the year (unit currency as in C0.4)*	C5-23 repea for each financial
Select from drop-down options below	Select from: • EU Taxonomy for Sustainable Activities • Other, please specify	Select from: • Taxonomy-aligned • Taxonomy-eligible aligned	d • e but not •	ect all that apply: Turnover CAPEX OPEX	from 0-99	I field [enter a number 19,999,999,999,999 1aximum of 2 decimal	metric
24	25		26	27		28	
Calculation methodology and supporting information	Technical screening criteria met	Details of tech criteria analysi		g Do no significant l requirements met	iarm	Details of do no sigr harm analysis	nificant
Text field [maximum 2,500 characters]	Select from: • Yes • No	Text field [max characters]	imum 2,500	Select from: • Yes • No		Text field [maximum characters]	1 2,500
				•	0		

29	30
Minimum safeguards compliance requirements met	Details of minimum safeguards compliance analysis
Select from:	Text field [maximum 2,500 characters]
• Yes	
• No	

C3 – Business strategy



(C3.5c) Provide any additional contextual and/or verification/assurance information relevant to your organization's taxonomy alignment.

NEW QUESTION

Requests additional contextual information relevant to taxonomy alignment. This helps CDP data users interpret the information companies provide on the alignment of their spending/revenue with a sustainable finance taxonomy. Assurance and verification provide confidence in the accuracy of data reported.

[Open text question with a limit of 5,000 characters]



C4 Targets and performance



2 MODIFIED QUESTIONS

2023 MODULES

C0 Introduction

C1 Governance

C2 Risks and opportunities

C3 Business strategy

C4 Targets and performance

C5 Emissions methodology

C6 Emissions data

C7 Emissions breakdown

C8 Energy

C9 Additional metrics

C10 Verification

C11 Carbon pricing

C12 Engagement

C15 Biodiversity

C16 Sign off

SC Supply Chain

C4 Targets and Performance (15 Qs + 19 sector Qs)

Emissions Targets (4 Qs)

Other climate-related targets (4 Qs)

Methane targets (2 sector Qs)

Emissions reduction initiatives (5 Qs)

Land management practices (2 sector Qs)

Low-carbon products (2 Qs)

Methane reduction efforts (3 sector Qs)

Leak detection and repair (6 sector Qs)

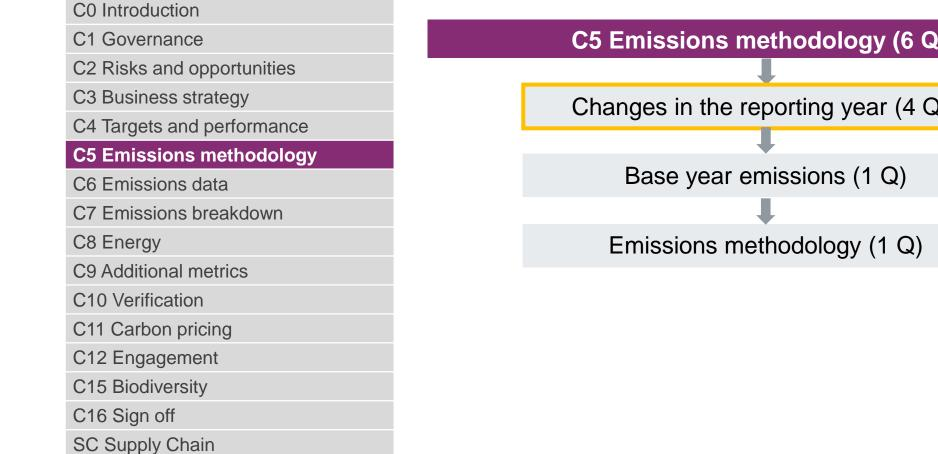
Flaring reduction efforts (2 sector Qs)

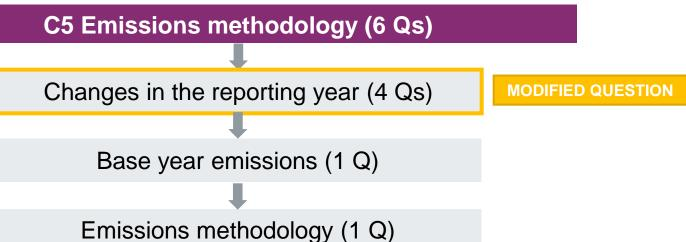
Best available techniques (2 sector Qs)

C5 Emissions methodology




2023 MODULES





C6 Emissions data





C0 Introduction

C1 Governance

C2 Risks and opportunities

C3 Business strategy

C4 Targets and performance

C5 Emissions methodology

C6 Emissions data

C7 Emissions breakdown

C8 Energy

C9 Additional metrics

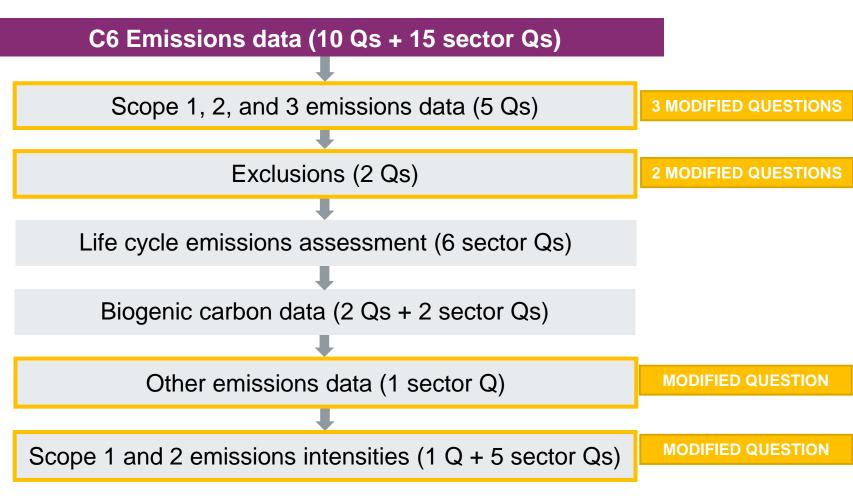
C10 Verification

C11 Carbon pricing

C12 Engagement

C15 Biodiversity

C16 Sign off



C7 Emissions breakdown



2023 MODULES

C0 Introduction

C1 Governance

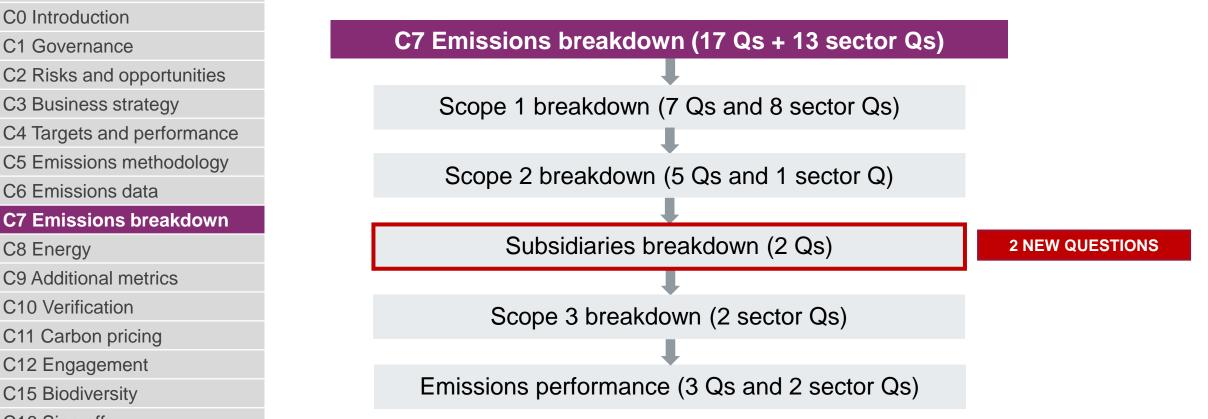
C8 Energy

C10 Verification

C15 Biodiversity

SC Supply Chain

C16 Sign off



C7 – Emissions breakdown



(C7.7) Is your organization able to break down your emissions data for any of the subsidiaries included in your CDP response?

(C7.7a) Break down your gross Scope 1 and Scope 2 emissions by subsidiary.

NEW QUESTIONS

Two new questions have been added to allow companies to break down their emissions data by subsidiary.

Ambition: Companies are transparent about their emissions inventories, including their subsidiaries Response options
Select from:C7.7• Yes
• No
• Not relevant as we do not have any subsidiaries

1	2	3	4	5	б	7
Subsidiary name	Primary activity	Select the unique identifier(s) you are able to provide for this subsidiary	ISIN code – bond*	ISIN code – equity*	CUSIP number*	Ticker symbol*
Text field [maximum 200 characters]	Select from [Drop-down list of CDP-ACS activities]	Select all that apply: ISIN code – bond ISIN code - equity CUSIP number Ticker symbol SEDOL code LEI number Another unique identifier, please specify No unique identifier	Text field [maximum 12 characters] C7.7a	Text field [maximum 12 characters]	Text field [maximum 9 characters]	Text field [maximum 5 characters]
8	9	10	11	12	13	14
SEDOL code*	LEI number*	Other unique identifier*	Scope 1 emissions (metric tons CO ₂ e)	Scope 2, location-based emissions (metric tons CO ₂ e)	Scope 2, location-based emissions (metric tons CO ₂ e)	Comment
Text field [maximum 7 characters]	Text field [maximum 20 characters]	Text field [maximum 50 characters]	Numerical field [enter a number from 0-99,999,999,999 using a maximum of 3 decimal places and no commas]	Numerical field [enter a number from 0-99,999,999,999 using a maximum of 3 decimal places and no commas]	Numerical field [enter a number from 0-99,999,999,999 using a maximum of 3 decimal places and no commas]	Text field [maximum 2,500 characters]

C8 Energy

2023 MODULES

C0 Introduction

C1 Governance

C2 Risks and opportunities

C3 Business strategy

C4 Targets and performance

C5 Emissions methodology

C6 Emissions data

C7 Emissions breakdown

C8 Energy

C9 Additional metrics

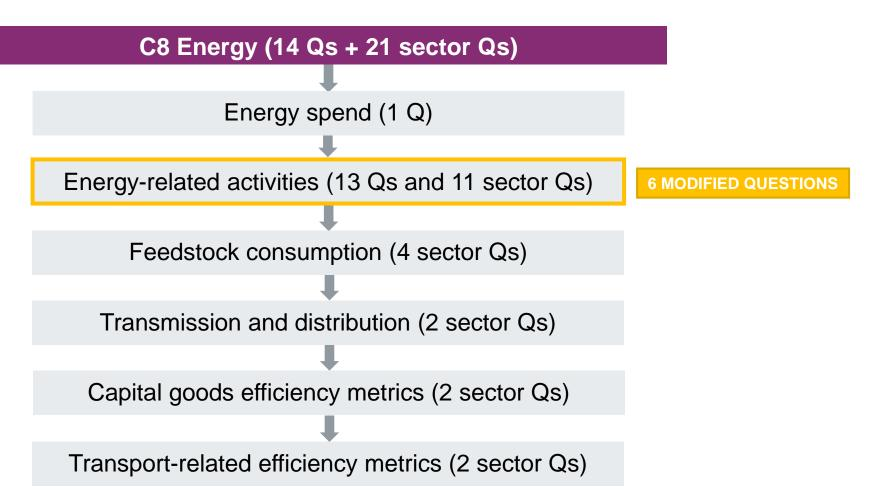
C10 Verification

C11 Carbon pricing

C12 Engagement

C15 Biodiversity

C16 Sign off





C9 Additional metrics



2023 MODULES

C0 Introduction

C1 Governance

C2 Risks and opportunities

C3 Business strategy

C4 Targets and performance

C5 Emissions methodology

C6 Emissions data

C7 Emissions breakdown

C8 Energy

C9 Additional metrics

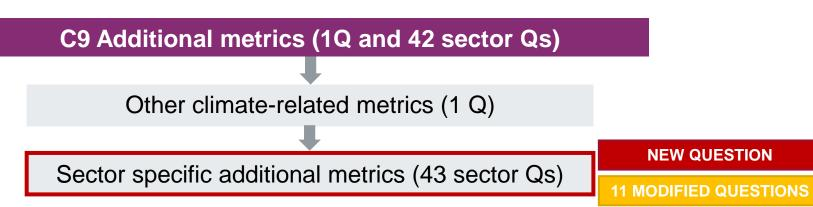
C10 Verification

C11 Carbon pricing

C12 Engagement

C15 Biodiversity

C16 Sign off



C10 Verification



2023 MODULES

C0 Introduction

C1 Governance

C2 Risks and opportunities

C3 Business strategy

C4 Targets and performance

C5 Emissions methodology

C6 Emissions data

C7 Emissions breakdown

C8 Energy

C9 Additional metrics

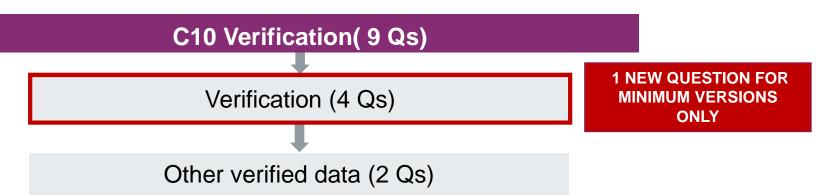
C10 Verification

C11 Carbon pricing

C12 Engagement

C15 Biodiversity

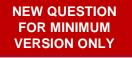
C16 Sign off



C10 – Verification



(C10.1) Indicate the verification/assurance status that applies to your reported emissions.

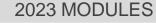


Requests the verification/assurance status that applies to Scope 1, Scope 2, and Scope 3 emissions. CDP supports verification and assurance as good practice in environmental reporting. This question gives data users further confidence in the accuracy of the data reported.

Scope	Verification/assurance status
Scope 1	Select from:
	 No emissions data provided No third-party verification or assurance Third-party verification or assurance process in place
Scope 2 (location-based or market-based)	Select from: No emissions data provided No third-party verification or assurance Third-party verification or assurance process in place
Scope 3	Select from: No emissions data provided No third-party verification or assurance Third-party verification or assurance process in place

C11 Carbon pricing





Carbon pricing systems (5 Qs) Carbon pricing systems (2 Qs) Project-based carbon credits (2 Qs) Internal price on carbon (2 Qs) MODIFIED QUESTION

C0 Introduction

C1 Governance

C2 Risks and opportunities

C3 Business strategy

C4 Targets and performance

C5 Emissions methodology

C6 Emissions data

C7 Emissions breakdown

C8 Energy

C9 Additional metrics

C10 Verification

C11 Carbon pricing

C12 Engagement

C15 Biodiversity

C16 Sign off

C12 Engagement

2023 MODULES

C0 Introduction

C1 Governance

C2 Risks and opportunities

C3 Business strategy

C4 Targets and performance

C5 Emissions methodology

C6 Emissions data

C7 Emissions breakdown

C8 Energy

C9 Additional metrics

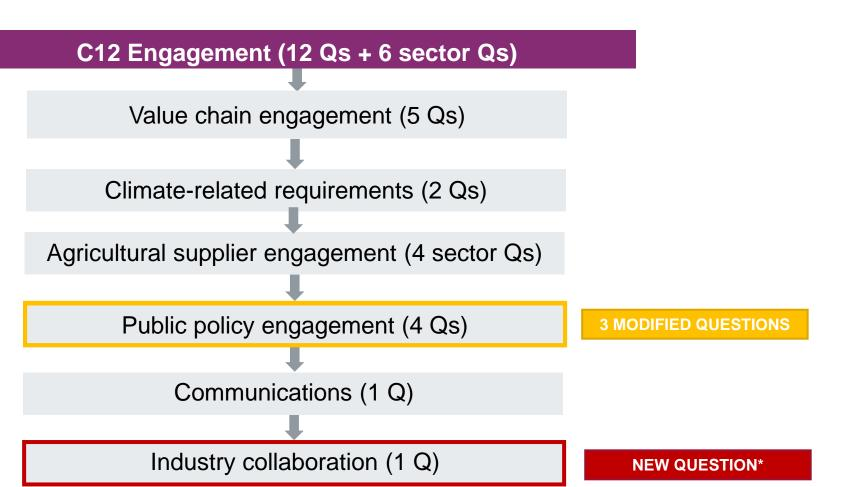
C10 Verification

C11 Carbon pricing

C12 Engagement

C15 Biodiversity

C16 Sign off





C12 – Engagement

CDP

(C12.5) Indicate the collaborative frameworks, initiatives and/or commitments related to **DISCLOSURE INSIGHT ACTION** environmental issues for which you are a signatory/member.

NEW QUESTION for all sectors except FS

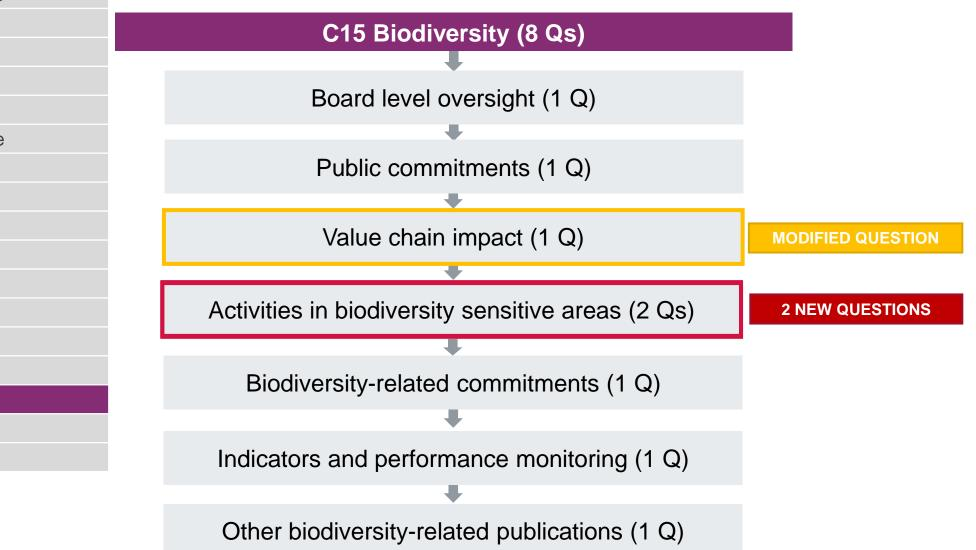
This new question asks about collaborative industry initiatives related to environmental issues. By becoming a signatory of environmental collaborative industry initiatives, organizations contribute to the development of environmental disclosure frameworks, metrics and commitments that will help their sector and the wider real economy meet the goals of the Paris Agreement.

Environmental collaborative framework, initiative and/or commitment	Describe your organization's role within each framework, initiative and/or commitment*
Select all that apply:	Text field [maximum 5,000 characters]
[dropdown list below]	



C15 Biodiversity





2023 MODULES

C0 Introduction

C1 Governance

C2 Risks and opportunities

C3 Business strategy

C4 Targets and performance

C5 Emissions methodology

C6 Emissions data

C7 Emissions breakdown

C8 Energy

C9 Additional metrics

C10 Verification

C11 Carbon pricing

C12 Engagement

C15 Biodiversity

C16 Sign off

C15 – Biodiversity



(C15.4) Does your organization have activities located in or near to biodiversity- sensitive Insight areas in the reporting year?

(C15.4a) Provide details of your organization's activities in the reporting year located in or near to biodiversity -sensitive areas.

NEW QUESTIONS

Two new questions which request details of activities in or near biodiversity sensitive areas

Aligned with EU Sustainable **Finance Disclosure** Regulation (SFDR) indicator 7

C15.4

Response options

Select one of the following options:

- Yes
- No
- Not assessed

1	2		3	4	5
Classification of biodiversity -sensitive area	Country/area		ne of the biodiversity- isitive area	Proximity	Briefly describe your organization's activities in the reporting year located in or near to the selected area
Select from: • Natura 2000 network of protected areas • UNESCO World Heritage site • Key Biodiversity Area (KBAs) • Other biodiversity sensitive area, please specify	Select from: [List of countries/areas]		t field [maximum 500 racters]	Select from: • Overlap • Adjacent • Up to 5 km • Up to 10 km • Up to 25 km • Up to 50 km • Up to 70 km • Data not available	Text field [maximum 2,500 characters]
6			7		8
Indicate whether any of your org located in or near to the selecte affect biodiversity			measures implemented selected area*	selected area could negatively	s activities located in or near to the affect biodiversity, how this was tigation measures implemented*
Select from:		Select all that apply:		Text field [maximum 3,000 characters]	
 Yes, but mitigation measures have been implemented Yes, and no mitigation measures have been implemented No Not assessed 		AbatemRestoraBiodiver	design ling I controls onal controls ent controls		





CLIMATE CHANGE SUPPLY CHAIN MODULE: Changes for 2023

2022 MODULES		DISCLOSURE INSIGHT ACTION
C0 Introduction		
C1 Governance		
C2 Risks and opportunities	SC Supply Chain (18 Qs)	
C3 Business strategy		
C4 Targets and performance	Introduction (2 Qs)	
C5 Emissions methodology		
C6 Emissions data		l
C7 Emissions breakdown	Emissions allocations to customers (6 Qs)	MODIFIED QUESTION
C8 Energy		
C9 Additional metrics	Collaborative opportunities with supply chain members (3 Qs)	
C10 Verification		
C11 Carbon pricing		ADDITIONAL
C12 Engagement	Product-level data (7 Qs)	GUIDANCE
C13 Other land management impacts		
C14 Portfolio impact		
C15 Biodiversity		
C16 Sign off		
SC Supply Chain		
FW-FS Financial Services		@CDP25



SC – Supply chain



(SC1.1) Allocate your emissions to your customers listed below according to the goods or services you have sold them in this reporting period.

MODIFIED QUESTION

Two new columns allows disclosers to specify the Scope 2 methodology used and which Scope 3 categories have been included in their emissions allocations

1	2	3	4
Requesting member	Scope of emissions	Scope 2 accounting method*	Scope 3 category(ies)*
Select from: [Drop-down menu of requesting members]	Select from: • Scope 1 • Scope 2 • Scope 3	Select from: • Location-based • Market-based	 Select all that apply: Category 1: Purchased goods and services Category 2: Capital goods Category 3: Fuel-and- energy-related activities (not included in Scopes 1 or 2) Category 4: Upstream transportation and distribution Category 5: Waste generated in operations Category 6: Business travel Category 7: Employee commuting Category 8: Upstream leased assets Category 9: Downstream transportation and

SC – Supply chain



(SC4.1) Are you providing product level data for your organization's goods or services?

ADDITIONAL GUIDANCE

- Additional information has been added to the question to inform disclosers aware of the new CO2 AI Product Ecosystem
- To support with the exchange of product-level data, CDP in partnership with BCG, has developed the <u>CO2</u> <u>AI Product Ecosystem</u>.
- The CO2 AI Product Ecosystem enables companies to collaborate on—and accelerate—their emissions optimization journeys by enabling the sharing of product-level sustainability data in a secure, auditable, and action-oriented manner.
- For more information, please reach out to your CDP account manager.




Resources



Where can I find details of all changes to the Questionnaires?

See the guidance page of CDP website:

"CDP Question Changes and Map: 2022 to 2023"



CDP questionnaire changes 2022-2023





A map of the relationship between

and the 2023 forests questionnaire.

Forests

Climate change

A map of the relationship between questions in the 2022 climate change questionnaire and the 2023 climate change questionnaire

Water security

A map of the relationship between questions questions in the 2022 forests questionnaire in the 2022 water security questionnaire and the 2023 water security questionnaire.



Details of all 2023 revisions



'Changes' documents on the Guidance for companies page of the CDP website



CDP questionnaire changes 2022-2023



Climate change

A map of the relationship between questions in the 2022 climate change questionnaire and the 2023 climate change questionnaire.



Forests

A map of the relationship between questions in the 2022 forests questionnaire and the 2023 forests questionnaire.



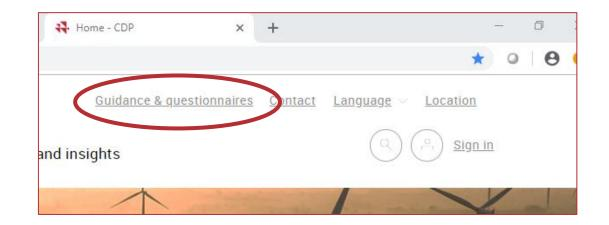
A map of the relationship between questions in the 2022 water security questionnaire and the 2023 water security questionnaire.

Other resources



CDP website guidance page:

- Questionnaire
- Reporting guidance
- Technical Notes
- Scoring methodology
- Technical feedback form



Q&A







THANK YOU!

Headline content changes



2 Removed questions	7 New questions	43 Modified questions
 C1.2a – on positions with responsibility for climate-related issues. These data points have been merged into C1.2 C-AC6.9a/C-FB6.9a/C-PF6.9a – on greenhouse gas emissions by commodity. These data points have been merged into C-AC6.9/C-FB6.9/C-PF6.9 	 C3.5b - on spending and revenue aligned with sustainable finance taxonomies C3.5c - on taxonomy alignment C7.7 - on subsidiary emissions data C7.7a - on subsidiary emissions data C15.4 - on activities in or near biodiversity sensitive areas C15.4a - on activities in or near biodiversity sensitive areas 	 C0 – 1 question (C0.2) C1 – 4 questions (C1.1a, C1.1b, C1.2, C1.3a) C3 – 2 questions (C3.5, C3.5a) C4 – 2 questions (C4.1a, C4.1b) C5 - 1 question (C5.1c) C6 – 8 questions (C6.1, C6.3, C6.4, C6.4a, C6.5a, C-AC6.9/C-FB6.9/C-PF6.9, C6.10, C-OG6.13) C8 – 6 questions (C-CE8.2c, C8.2e, C8.2g, C8.2h, C8.2i, C8.2j) C9 – 11 questions (C-EU9.5a, C-[CE/CG/CH/CN/RE/CO/EU/OG/MM/ST/CE/T O/TS]9.6a, C-OG9.8a, C-OG9.8b) C11 – 3 questions (C11.2, C11.2a, C11.3a) C12 – 3 questions (C12.3, C12.3a, C12.3b) C15 – 1 question (SC1.1)