GSM Association Non-confidential Official Document RCC.13 - Rich Communication Suite RCS API Detailed Requirements 2.4



Rich Communication Suite RCS API Detailed Requirements 2.4 Version 1.0 05 June 2014

This is a Non-binding Permanent Reference Document of the GSMA

Security Classification: Non-confidential

Access to and distribution of this document is restricted to the persons permitted by the security classification. This document is confidential to the Association and is subject to copyright protection. This document is to be used only for the purposes for which it has been supplied and information contained in it must not be disclosed or in any other way made available, in whole or in part, to persons other than those permitted under the security classification without the prior written approval of the Association.

Copyright Notice

Copyright © 2014 GSM Association

Disclaimer

The GSM Association ("Association") makes no representation, warranty or undertaking (express or implied) with respect to and does not accept any responsibility for, and hereby disclaims liability for the accuracy or completeness or timeliness of the information contained in this document. The information contained in this document may be subject to change without prior notice.

Antitrust Notice

The information contain herein is in full compliance with the GSM Association's antitrust compliance policy.

V1.0 Page 1 of 80

Table of Contents

1	Introdu	iction	3
	1.1 C	Overview	3
	1.2 S	Scope	4
	1.3 A	rchitecture	5
	1.4 C	Definition of Terms	5
	1.5 D	Oocument Cross-References	6
2	RCS hi	gh-level requirements	8
3	Author	isation framework	10
	3.1	Seneral requirements	10
	3.2 A	authorisation using OAuth	12
4	UNI AF	Pl requirements	15
	4.1	General requirements	15
	4.1.1	Common notification channel	15
	4.1.2	Examples (informative)	17
	4.1.3	Service Tags	18
	4.2 A	nonymous Customer Reference (ACR) API Requirements	20
	4.3 N	letwork Address Book API requirements	20
	4.3.1	General considerations (informative)	21
	4.3.2	RCS NAB basic operations	21
	4.4 C	Capability Management API Requirements	23
	4.4.1	Capability Discovery	23
	4.4.2	User Discovery	25
	4.5 F	Presence UNI API requirements	25
	4.5.1	Publish Presence information and content	25
	4.5.2	Retrieval of presence information, subscriptions, notifications, and	
		presence relationship management	26
	4.5.3	Services capabilities	29
	4.6 N	lessaging UNI API requirements	29
	4.7 C	Chat UNI API requirements	31
	4.7.1	Confirmed One to One Chat	31
	4.7.2	Adhoc One to One Chat	33
	4.7.3	Group chat	34
	4.7.4	Long Lived Group Chat	37
	4.7.5	Media	40
	4.7.6	Notifications	43
	4.8 F	ile Transfer UNI API requirements	44
	4.8.1	Introduction (informative)	44
	4.8.2	Originating side	45
	4.8.3	Terminating side	47
	4.9 C	Call Control and Notification UNI API requirements	49
	4.9.1	Call Functionality available to originating side	49

Annex B	Document Management	79
Annex A	RCS API Authentication and Authorisation – Use Cases	69
4.15 F	RCS Network Message Storage UNI API requirements	67
4.14 F	RCS Personal Network Blacklists basic operations	66
4.13 l	ocation Pull	65
4.12.4	Capability Query UNI API requirements	65
4.12.3	Image Share functionality available to terminating side	64
4.12.2	Image Share functionality available to originating side	63
4.12.1	Image Share use cases (informative)	62
4.12 l	mage Share UNI API requirements	62
4.11.3	Video Share functionality available to terminating side	61
4.11.2	Video Share functionalities available to originating side	59
4.11.1	Video Share use cases (informative)	56
4.11 \	/ideo Share UNI API requirements	56
4.10.4	Media	56
4.10.3	Call Functionality available to originating side and terminating side	54
4.10.2	Call Functionality available to terminating side	53
4.10.1	Call Functionality available to originating side	52
4.10 \	NebRTC Signaling API requirements	52
4.9.3	Media Information	51
4.9.2	Call functionality available to originating side and terminating side	49

1 Introduction

1.1 Overview

The GSMA Rich Communication Suite (RCS) initiatives main objective is to bring a suite of services (using enablers from Open Mobile Alliance [OMA] and other Standards Development Organisations) to market.

RCS is entering a new phase in its evolution; the introduction of Application Programming Interfaces (APIs) to bring RCS to the market has been identified in GSMA RCS as a key priority.

GSMA RCS is looking for defined APIs to reference, which includes exposing of RCS capabilities to Web and Internet based developers, offering a set of commonly supported, lightweight, Web-friendly APIs to allow mobile operators and other Service Providers to expose useful information and capabilities to application developers. It aims to reduce the effort and time needed to create applications and content that is portable across Service Providers.

This document details the functional requirements for the RCS APIs.

In order to specify the RCS API model and requirements for RCS 5.1 and 5.2, this document is based on the work already achieved in the GSMA RCS group using the Rich Communication Suite RCS API and Rich Communication Suite RCS API. The detailed requirements document [RCS-API] resulting from that effort is the basis for this document.

Each individual deployment can consist of all the APIs or a subset of them (i.e., each individual API is optional).

The requirements realisation is a subset of the latest OMA technical specifications for:

- REST_NetAPI_FileTransfer
- REST NetAPI NotificationChannel
- REST_NetAPI_Chat
- REST NetAPI ThirdPartyCall
- REST NetAPI CallNotification
- REST_NetAPI_ImageShare
- REST_NetAPI_VideoShare
- REST NetAPI ACR
- REST_NetAPI_CapabilityDiscovery
- REST NetAPI TerminalLocation
- REST NetAPI AddressBook
- REST_NetAPI_Presence
- REST_NetAPI_Messaging
- REST_NetAPI_Common
- REST_NetAPI_Guidelines

- Autho4API (mandatory OMA supporting enabler for enabling delegated authorisation)
- REST_NetAPI_WebRTCSignaling
- REST NetAPI NMS
- REST_NetAPI_RCSProfile 3.0

1.2 Scope

GSMA RCS has divided the APIs into three categories based on the target application developers, business model and location of the APIs. This classification is not completely precise but has been very instrumental in the discussions:

- 1. Device APIs
- 2. Wholesale/Business-to-Business (B2B) APIs
- 3. UNI/Long Tail APIs

The first category (Device APIs) characterizes APIs residing in a device meant for an application executing in that very same device. The other two latter categories access the service through an interface within the network and where the service could be executing in many different locations including the end-user devices.

When it comes to the second category, these APIs are more in line with the traditional approach taken by the industry. It is possible that many B2B scenarios are covered by current requirements, with appropriate policy and security mechanisms. The B2B APIs will be considered a future work item for GSMA RCS and should be considered for a later stage.

The intention with the UNI/Long Tail API is to put the threshold at the lowest possible level:

- 1. for "anyone" or any application developer to develop a service/application that embeds one or several RCS enablers;
- 2. allowing the embedding of RCS enablers in very lightweight environments (such as pure web browser applications).

Throughout this document the term RCS APIs refers to UNI/Long Tail APIs accessed through the network.

1.3 Architecture

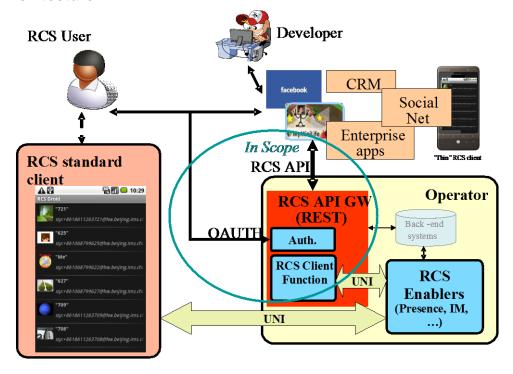


Figure 1: RCS API Architecture

The figure "RCS API Architecture" shows a sample RCS API Architecture supporting:

- 1. Application authorisation to access the RCS methods/functions on behalf of the RCS user.
- 2. End-user management of applications user has granted access to, which resource that is granted, and the possibility to revoke the access for a given application.
- 3. Operation of the RCS user's services via the existing RCS UNI using the defined API primitives.
- 4. Developer security mechanisms and engagement/registration processes aimed to individual or SME developers (out of scope of this document). Mechanisms and policies shall be defined by the Service Provider. In many cases the existing developer portals and communities could accommodate RCS.
- Application and user authentication (out of scope of this document). In an RCS
 deployment, authentication mechanisms will be defined by the Service Provider, and
 they could reuse the same authentication used for "regular" clients.

1.4 Definition of Terms

Term	Description
ACR	Anonymous Customer Reference
API	Application Programming Interface
СРМ	Converged IP Messaging

IP	Internet Protocol
IS	Image Share
MMS	Multimedia Messaging Service
MSRP	Message Session Relay Protocol
NAB	Network Address Book
NNI	Network-to-Network Interface
OMA	Open Mobile Alliance
PNB	Personal Network Blacklist
RCS	Rich Communication Suite
REST	Representational State Transfer
SME	Small and Medium Enterprises
SMS	Short Message Service
UNI	User-to-Network Interface
URI	Uniform Resource Identifier
URL	Uniform Resource Locator
VoIP	Voice over IP
WebRTC	Web Real-Time Communication

1.5 Document Cross-References

Ref	Title	
[RFC6202]	Known issues and best practices for the Use of Long Polling and	
	Streaming in Bidirectional HTTP	
	http://tools.ietf.org/html/rfc6202	
[RFC6455]	The WebSocket Protocol	
	http://tools.ietf.org/html/rfc6455	
[OAUTH20]	The OAuth 2.0 Protocol Framework	
	http://tools.ietf.org/html/rfc6749	
[RCS5.2]	RCS 5.2 Advanced Communications Services and Client Specification	
	http://www.gsma.com/rcs/specifications	
[RCSR5OMAIMEND]	RCS 5.2 Endorsement of OMA SIP Simple IM http://www.gsma.com/rcs/specifications	
[RCS-API]	RCS API Detailed Requirements version 2.1	
	http://www.gsma.com/rcs/wp-	
	content/uploads/2012/03/rcsapirequirementsv2_1.pdf	
[IR74]	GSMA IR.74 - Video Share Interoperability Specification	
	http://www.gsma.com/newsroom/technical-documents/technical-	
	documents/	
[IR79]	GSMA [IR79] Image Share Interoperability Specification	
	http://www.gsma.com/newsroom/technical-documents/technical-	
	documents/	

[IR84]	GSMA IR.84 - Video Share Phase 2 Interoperability Specification		
	http://www.gsma.com/newsroom/technical-documents/technical-		
	documents/		
[IR58]	GSMA IR.58 – IMS Profile for Voice over HSPA		
	http://www.gsma.com/newsroom/technical-documents/technical-		
	documents/		
[IR92]	GSMA IR.92 – IMS Profile for Voice and SMS		
	http://www.gsma.com/newsroom/technical-documents/technical-		
	documents/		
[IR94]	GSMA IR.94 – IMS Profile for Conversational Video Service		
	http://www.gsma.com/newsroom/technical-documents/technical-		
	documents/		
[ACRDRAFT]	The acr URI for anonymous users – Last DRAFT		
	http://tools.ietf.org/html/draft-uri-acr-extension		
[Autho4API_10]	"Authorization Framework for Network APIs", Open Mobile Alliance™,		
	OMA-ER-Autho4API-V1_0		
	http://www.openmobilealliance.org/		
[REST_NetAPI_3PC]	"RESTful Network API for Third Party Call", Open Mobile Alliance™, OMA-		
	TS-REST_NetAPI_ThirdPartyCall-V1_0		
	http://www.openmobilealliance.org/		
[REST_NetAPI_Addres	"RESTful Network API for Address Book", Open Mobile Alliance™, OMA-		
sBook]	TS-REST_NetAPI_AddressBook-V1_0		
	http://www.openmobilealliance.org/		
[REST_NetAPI_ACR]	RESTful Network API for Anonymous Customer Reference Management",		
	Open Mobile Alliance™, OMA-TS-REST_NetAPI_ACR-V1_0		
	http://www.openmobilealliance.org/		
[REST_NetAPI_CallNot "RESTful Network API for Call Notification", Open Mobile Alliance if] TS-REST_NetAPI_CallNotification-V1_0			
	http://www.openmobilealliance.org/		
[REST_NetAPI_	"RESTful Network API for Capability Discovery", Version 1.0, Open Mobile		
CapabilityDiscovery]	Alliance™, OMA-TS-REST_NetAPI_ CapabilityDiscovery -V1_0		
	http://www.openmobilealliance.org/		
[REST_NetAPI_Chat]	"RESTful Network API for Chat", Open Mobile Alliance™, OMA-TS-		
	REST_NetAPI_Chat-V1_0		
	http://www.openmobilealliance.org/		
[REST_TS_Common]	"Common definitions for RESTful Network APIs", Open Mobile Alliance™,		
[]	OMA-TS-REST_NetAPI_Common-V1_0		
	http://www.openmobilealliance.org/		
[REST_NetAPI_FileTra			
nsfer] TS-REST_NetAPI_FileTransfer-V1_0			
	http://www.openmobilealliance.org/		
[REST_NetAPI_Image			
Share]	TS-REST_NetAPI_ImageShare-V1_0		
	http://www.openmobilealliance.org/		
L	-		

[REST_NetAPI_NotifC hnl]	"RESTful Network API for Notification Channel", Version 1.0, Open Mobile Alliance™, OMA-TS-REST_NetAPI_NotificationChannel-V1_0		
	http://www.openmobilealliance.org/		
[REST_NetAPI_VideoS hare]	"RESTful Network API for Video Share", Version 1.0, Open Mobile Alliance™, OMA-TS-REST_NetAPI_VideoShare-V1_0		
	http://www.openmobilealliance.org/		
[REST_NetAPI_Locatio			
	http://www.openmobilealliance.org/		
[REST_NetAPI_Messa ging]	"RESTful Network API for Messaging", Version 1.0, Open Mobile Alliance™, OMA-TS-REST_NetAPI_Messaging-V1_0		
	http://www.openmobilealliance.org/		
[REST_NetAPI_Presen ce]	"RESTful Network API for Presence", Version 1.0, Open Mobile Alliance™, OMA-TS-REST_NetAPI_Presence-V1_0		
	http://www.openmobilealliance.org/		
[REST_NetAPI_Guideli nes]	OMA-WP-Guidelines_for_RESTful_Network_APIs-20120131-C, Open Mobile Alliance™		
	http://www.openmobilealliance.org/		
[OMACPM-MS]	CPM Message Storage, Version 1,0, Open Mobile Alliance™, OMA-TS-CPM_MessageStorage-V1_0-20101012-C		
	http://www.openmobilealliance.org/		
[REST_NetAPI_WRTC S]	RESTful Network API for WebRTC Signaling 1.0, Open Mobile Alliance™, OMA-TS-REST_NetAPI_WebRTCSignaling -V1_0		
	http://www.openmobilealliance.org/		
[REST_NetAPI_NMS]	RESTful Network API for Network Message Storage 1.0, Open Mobile Alliance™, OMA-TS-REST_NetAPI_NMS-V1_0		
	http://www.openmobilealliance.org/		
REST_NetAPI_RCSPr ofile 3.0	RCS Profile of RESTful Network APIs 3.0, Open Mobile Alliance™, OMA-TS-REST_RCSProfile-V3_0		
	http://www.openmobilealliance.org/		
[W3C_WebRTC]	WebRTC 1.0: Real-time Communication Between Browsers, W3C		
	http://www.w3.org/TR/webrtc/		
[RFC3264]	J. Rosenberg and H. Schulzrinne, RFC3264: An Offer/Answer Model with the Session Description Protocol, June 2002		
	http://www.ietf.org/rfc/rfc3264.txt		
[IETF-DRAFT-JSEP]	Javascript Session Establishment Protocol, Version 6, February 13, 2014 https://tools.ietf.org/html/draft-ietf-rtcweb-jsep-06		

2 RCS high-level requirements

Label	Description	Comment
UNI-HLF-001	The RCS API SHALL be HTTP/REST based.	

UNI-HLF-002	Resource URLs and primitive names SHALL have an intuitive relationship with the functions and resources they are intended to represent.	
UNI-HLF-003	It SHOULD be possible to reuse the Data definitions of the RCS APIs for future bindings.	
UNI-HLF-004	The RCS APIs SHALL allow including the API version in the resource URLs	
UNI-HLF-004b	The RCS APIs SHALL allow an application and a server to negotiate the version of a particular resource	This requirement might use the API version in the URL or not.
UNI-HLF-005	The RCS API SHALL expose a functional abstraction at the user level rather than at the level of underlying protocols.	
UNI-HLF-006	The RCS API SHALL support "server"-based application clients and "device"-based application clients. Instantiation examples include applications running on a Web server (where the user interacts with the application via a web browser), or running on a mobile or fixed device as a "widget" or as a native application.	
UNI-HLF-007	The RCS APIs SHALL support application authorisation based on OAuth2.0.	Cf. requirement [UNI-OAU-001] Ref: [OAUTH2.0] Users are expected to be authenticated by their Service Providers, however the authentication mechanisms for the user and application are out of scope of this document and are therefore out of scope for RCS APIs.
UNI-HLF-008	Subject to the underlying resource capabilities, the RCS APIs SHALL NOT expose the real identities of the user and her/his contacts. In particular, mobile telephone numbers (i.e., MSISDNs) or identities SHALL NOT be exposed either for users or for their contacts. Subject to Service Provider policies, only trusted applications will be authorized to know that information.	
UNI-HLF-009	The RCS APIs SHALL be restricted to the operations and procedures of the RCS UNI as defined by GSMA RCS.	Applications using the RCS APIs should not be able to perform operations not possible to a regular RCS client. Ref: [RCS5.2]

		Call UNI API Requirements (see section 4.10) exposes RCS UNI for IP Voice and Video Call functionality.
		Ref: [RCS5.2] ch 3.8 IP Voice Call (IR.92 and IR.58), ch 3.9 IP Video Call (IR.94).
UNI-HLF-010	RCS APIs shall be extensible in a backward compatible way	

Informative note: It is expected to be possible for a Service Provider to deploy developer security mechanisms and engagement/registration processes aimed at individual developers. Developer security mechanisms are out of the scope of this document, and therefore out-of-scope for RCS APIs.

3 Authorisation framework

Note: Authentication (of user, application, or developer) is out of the scope of this document, because in an RCS deployment authentication mechanisms will be defined by the Service Provider, typically re-using the authentication used for "regular" RCS clients. Application authorisation is under scope as per OAuth flow (see UNI-OAU-002 and ff).

Note: In the context of this section, "widget" should be understood in a general way as to denote a range of device software ranging from web applets to small non-native applications.

3.1 General requirements

Label	Description	Comment
UNI-AUT-001	The Authorisation framework SHALL enable a user owning network resources exposed by a RESTful API to authorize third-party applications to access these resources via this RESTful API on that user's behalf.	
UNI-AUT-002	The Authorisation framework SHALL support network-side Web applications, accessed from the user's Web browser.	
UNI-AUT-003	The Authorisation framework SHOULD support client-side stand-alone widget applications installed on the user's terminal and running outside of a Web browser.	
UNI-AUT-004	The Authorisation framework SHOULD support client-side native code applications installed on the user's terminal.	
UNI-AUT-005	The Authorisation framework SHALL NOT require a user to reveal to third-party applications the credentials he/she uses to authenticate to the Service Provider.	Note: This is an RCS user privacy requirement.
UNI-AUT-006	The Authorisation framework SHALL allow a third-party application to obtain from a	

	Service Provider (e.g., by provisioning or dynamic discovery) the parameters required	
	to request a user's authorisation and to access the user's network resources.	
UNI-AUT-007	The Authorisation framework SHALL support a third-party application to initiate the authorisation request by directing the user to the Service Provider's portal.	
UNI-AUT-008	The Authorisation framework SHALL support presenting the third-party application's authorisation request to the resource owner in the form of an explicit authorisation dialog or a user consent request.	It is assumed that the user has authenticated to the Service Provider before granting authorisation (user authentication is out of scope of the Authorisation framework).
		Note: Design and handling of this dialog are out of scope for the RCS API. However, the API needs to communicate the parameters needed for the dialog, and/or specified by the user in the dialog
UNI-AUT-009	The Authorisation framework SHOULD facilitate presenting to the resource owner at least the third-party application identity, the resources and the operations on these resources for which authorisation is requested.	Note: Design and handling of the dialog presenting this are out of scope for the RCS API. However, the API needs to communicate the parameters needed for the dialog, and/or specified by the user in the dialog.
UNI-AUT-010	The Authorisation framework SHALL enable the resource owner to authorize or deny access to each of the requested resources and operations.	
UNI-AUT-011	The Authorisation framework MAY enable the resource owner to specify the duration for which his/her access authorisation is granted.	
UNI-AUT-012	The Authorisation framework SHOULD facilitate communicating the resource owner's preferred language and terminal capabilities.	
UNI-AUT-013	In case the user authorizes the third-party application to access the user's resources, the Authorisation framework SHALL be able to provide to the third-party application an access token representing this user's authorisation subject to obtaining it from the issuer.	
UNI-AUT-014	The access token SHALL be usable only by the third-party application for the restricted scope (operations on resources) authorized	

	by the user at the time of authorisation request.	
UNI-AUT-015	VOID	VOID
UNI-AUT-016	The Authorisation framework SHALL support the inclusion of an access token (e.g. obtained by the third-party application from the Service Provider for the scope of this request) in requests to resources exposed by the RESTful API.	
UNI-AUT-017	The Authorisation framework SHOULD facilitate the possibility to retrieve the list of the third-party applications that have been authorized before and which resources have been authorized per third-party application by the user.	
UNI-AUT-018	The Authorisation framework SHOULD facilitate the possibility for the user to remove the authorisation for any third-party application that has previously been authorized.	
UNI-AUT-019	Notifications sent to the third-party application SHALL be filtered based on authorisation granted to the third-party application. As such, the server SHALL NOT send notifications regarding a resource for which the application has no authorisation.	Cf. requirement [UNI-NTF-005]

For an informative example, see Annex A.

3.2 Authorisation using OAuth

Label	Description	Comment
UNI-OAU-001	The Authorisation framework SHALL be based on OAuth 2.0 as specified in [OAUTH20].	Cf. requirement [UNI- HLF-007] Ref: [OAUTH20]
UNI-OAU-002	The Authorisation framework SHALL support the OAuth 2.0 "Authorisation Code flow", where the third-party application is a server-side web application.	
UNI-OAU-003	The Authorisation framework SHALL support OAuth 2.0, where the types of third-party applications can either be client-side installed widget applications or client-side native code applications.	
UNI-OAU-004	For the delivery of authorisation code ("Authorisation Code Flow") / access token ("Implicit Grant Flow") to a client-side installed application (widget or native code	Annex 1 provides an informative example of such a mechanism,

UNI-OAU-005 UNI-OAU-006	application), the Authorisation framework SHALL support at least one OS-agnostic and application-type agnostic delivery mechanism, which does not require end-user interaction such as manual input of authorisation code. The Authorisation framework MAY support OAuth 2.0 flows other than the "Authorisation Code Flow". The Authorisation framework SHALL support the OAuth 2.0 "Authorisation Server" and "Resource Server" roles.	An alternative option would be to use the notification channel as the delivery mechanism.
UNI-OAU-007	The Authorisation framework SHALL regard the user's resources accessed via the RESTful API as the OAuth 2.0 "Protected Resource".	
UNI-OAU-008	When following the Authorisation Code Flow the Authorisation framework SHALL generate an OAuth 2.0 authorisation code as a result of the user authorisation.	If other flows are used, a similar functionality should be provided.
UNI-OAU-009	The Authorisation framework SHALL support the exchange of an authorisation code for an access token according to OAuth 2.0.	
UNI-OAU-010	The Authorisation framework SHALL bind the authenticated user identity to the generated authorisation code and access token.	Note: The actual authentication mechanism used is out of the scope of this document because it is foreseen that in an RCS deployment authentication mechanisms will be defined by the Service Provider, typically reusing the authentication used for "regular" RCS clients.
UNI-OAU-011	The Authorisation framework SHALL be able to determine the user identity (e.g. MSISDN) from the access token received from the application.	
UNI-OAU-012	The Authorisation framework SHALL validate the access token received from the application according to OAuth 2.0.	
UNI-OAU-013	The values of the OAuth 2.0 "scope" parameter SHALL reflect selected granularity in the usage of RCS enablers/resources via the REST API.	
UNI-OAU-014	The values of OAuth 2.0 "scope" parameter SHALL have a direct mapping (1-to-1 or 1-to-many or many-to-many) to the available RCS APIs primitives.	
UNI-OAU-015	The following minimum set of "scope" values targeted	API design should

	granularity SHALL be supported:	assign one of these
	a. presence_publish_spi	scope values to each
	b. presence_publish_servicecapabilities	operation defined in
	c. presence_subscriptions	the APIs.
	d. chat	Note that the
	e. filetransfer	mandatory requirement applies only to the
	f. videoshare	targeted granularity of
	g. imageshare	the "scope values" and
	h. voice_call	not necessarily to the
	i. multimedia_call	listed identifiers
	j. call_notification	themselves. The way
	k. pnb_management	the identifiers are
		specified is left to the technical specification.
	Land Picture College Land Land Land College Co	teermeal specification.
UNI-OAU-016	In addition to the values defined in requirement [UNI-	
	AUT-015], it SHOULD be possible to define per-Service Provider values of "scope" parameter to accommodate	
	different granularity levels.	

Note: All figures are informative.

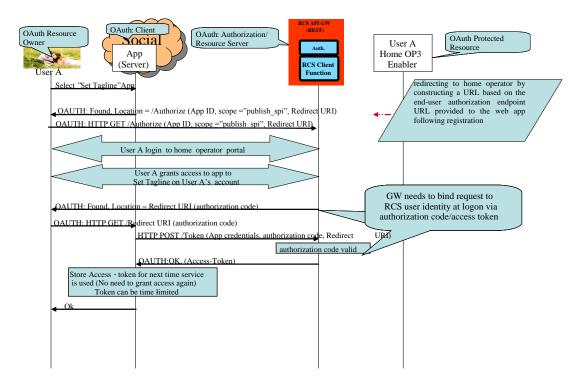


Figure 2: Example of Application Authorisation of OAuth 2.0 in RCS Using OAuth Authorisation Code Flow

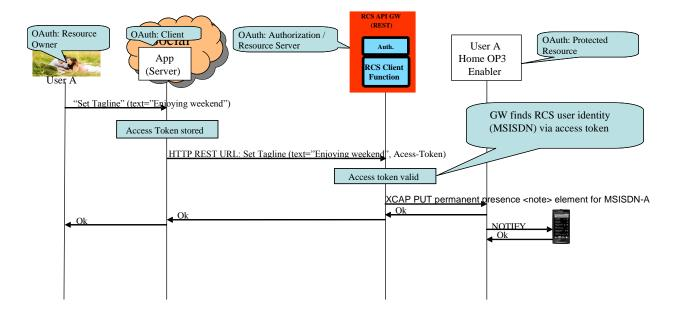


Figure 3: Example of Application Usage of OAuth 2.0 in RCS

4 UNI API requirements

4.1 General requirements

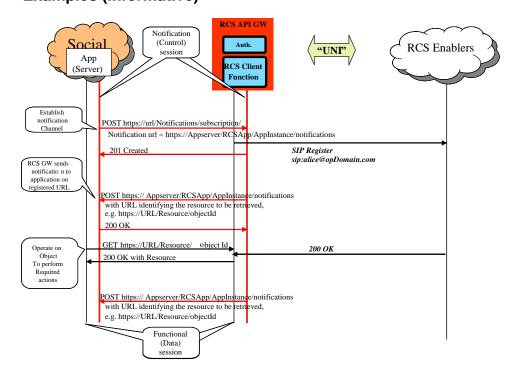
4.1.1 Common notification channel

Label	Description	Comment
UNI-NTF-001	The RCS APIs SHALL support a common notification mechanism that allows delivery of notifications for multiple different subscriptions to the same endpoint at the application.	Different RCS services need to alert a user of events (incoming chat invite, presence update from buddy, etc.). If each RCS service has its own notification channel, a multi-service application would need to manage multiple such notification channels. This would result in increased complexity and would be impossible to manage in some environments (for example, web browsers have a limitation in the number of open HTTP connections). Similar requirements from disparate domains have driven the development of so called bidirectional HTTP technologies (Comet, Reverse AJAX, long polling), see [RFC6202].

UNI-NTF-002	The RCS APIs SHALL support the delivery of notifications directly to an application-defined endpoint (i.e., a callback URL), using HTTP.	The application establishes a subscription to notifications by providing a call-back URL where the notifications are to be received. This method follows the well-known subscription/notification pattern using REST primitives. It is to be used mainly for server-to-server notifications. Emerging industry standards for such notifications like pubsubhubbub (http://code.google.com/p/pubsubhubbub/) could be taken into consideration.
UNI-NTF-003	The RCS APIs SHALL support the delivery of notifications to the application in an HTTP-based notification channel using the long-polling mechanism (see [RFC6202]).	This method is to be used mainly in environments that cannot receive requests from the network or cannot support server environments, such as browsers, devices, set top boxes, and so on. The application issues a "long" polling request to establish a notification channel for receiving notifications.
UNI-NTF-004	The notification mechanisms according to requirement [UNI-NTF-002] and [UNI-NTF-003] SHALL use the same data format and schemes for notifications.	
UNI-NTF-005	Notifications sent SHALL be filtered based on authorisation granted to the application, so the server SHALL NOT send notifications regarding a resource for which the application has no authorisation.	Cf. requirement [UNI-AUT-019]
UNI-NTF-006	The RCS APIs SHALL support selective subscriptions of the application to notifications about specific events.	As an example, an application that only reads / sets the free text field would not be interested in Video Share-related notifications, or contact list update notifications.
UNI-NTF-007	The RCS APIs SHALL be able to deliver multiple events in one single (long polling) notification.	This mechanism is to be used for long-polling but might be adopted in other cases (e.g., delivering notifications with a callback URL).
UNI-NTF-008	The RCS APIs SHALL support the inclusion of a reference to the relevant resource in the notification.	The application can use the received resource reference to perform relevant actions on the resource (e.g. accept invite or get presence data from buddies). Notification events are expected to

		be able to include details where applicable (e.g. session progress information such as "Chat answered"). Note: Some events will be self-contained, meaning they contain all information the application requires for further processing. Others notifications might require querying a resource, which requires the URL to be included in the event notification.
UNI-NTF-009	RCS APIs SHOULD include an informative description or reference model for the "long polling" notification channel.	Since there are no telco-related standards using these techniques, this would facilitate interworking and guide implementations, including aspects such as when connections should be closed, open or retried. Recommendations and best practices in [RFC6202] for "long polling" to be considered.
UNI-NTF-010	The RCS APIs SHOULD support the delivery of notifications to the application via a Websocket based notification channel (see [RFC6455]).	

4.1.2 Examples (informative)



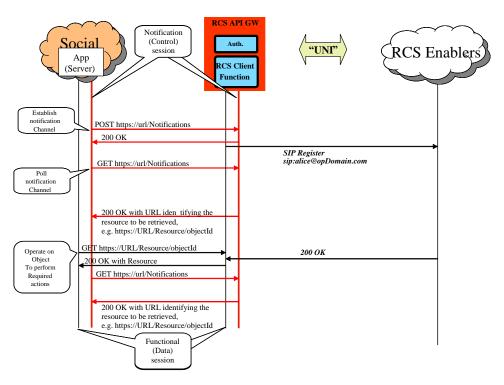


Figure 4: Notification Channel Using "subscription" Method, Example

Figure 5: Notification Channel Using "long polling" Method, Example

NOTE: In the following sections, the parameters mentioned in the "Required parameters (not complete list)" column should not be construed to be complete and final; the intention is to include only the parameters required by the semantics of each operation. In particular, elements such as a "tag" (to identify and correlate operations and notifications), and so on, are not included as they are understood to be part of the technical design.

4.1.3 Service Tags

Label	Description	Required parameters	Comment
UNI-ServTags- 001	The Messaging UNI API, Chat UNI API, File Transfer UNI API, Call Control and Notification UNI API, WebRTC Signaling UNI API, Video Share UNI API shall each allow: On sending, an IARI value identifying a third party application to be included in the API	oauth_token={access-token} Optional: IARI value Explicit_require tag set to yes or no (default is no)	A third party application can decide whether it requires that only traffic identified with the IARI shall be accepted between two or more applications using the same IARI (i.e., an application initiating an IARI requires the recipient application to also support the same IARI value) by setting

IMS framework below On receiving, an IARI value identifying the target third party application to be carried from the IMS framework towards the application level On sending, include an indication whether the recipient is required to be the application corresponding to the IARI value (i.e., the IARI value) be the application level NOTE 1: in protocol terms mandating that IARI segistered is accomplished by addi both the "explicit" and corresponding to the IARI value (i.e., the IARI value). by setting explicit require to be the application corresponding to the IARI value (i.e., the IARI value has to be registered by the receiving application via the Presence or Capability Discovery API) Syes, and the IARI can be accepted betweer two or more applications initiation support the same IARI (i.e., an application initiation application to also support the same IARI value). by setting explicit_require to NOTE 1: in protocol terms mandating that IARI is registered is accomplished by addi both the "explicit" and "require" parameters i accomplished by addi both the "explicit" and "require" parameters i he Accept-Contact header carrying the IA of the corresponding or request as per RFC 3841. NOTE 2: It is out of th scope of each particu API what IARI values are allowed. NOTE 3: If the IARI feature is used, the same IARI value mus be used in all messag belonging to the same session. See [RCSS.2] section 3.12.4 Extensions —		towards the		explicit_require to
framework below On receiving, an IARI value identifying the target third party application to be carried from the IMS framework towards the application level On sending, include an indication whether the recipient is required to be the application corresponding to the IARI value (i.e., the IARI value has to be registered by the receiving application via the Presence or Capability Discovery API) UNII-ServTags- 002 UNII-ServTags- 002 The Presence UNI API, and Capability Discovery UNI API, and Capability Discovery UNI API shall allow declaring the IARI canability to Coptonal: IARI value IARI value IARI can be accepted betweet two or more applications where not all application support the same IARI (i.e., an application initiation support the same IARI does not require the require the recipient is require to application to also support the same IARI value). by setting explication to also support the same IARI value). by setting explication does not require the recipient is require to application whether the receiving application to a corresponding to the IARI value has to be registered by the receiving application via the Presence or Capability Discovery API) The Presence UNI API, and Capability Discovery UNI API shall allow declaring the IARI PL capability token) Optional: IARI value IARI value IARI value Trequire to application support the same IARI value must be used in all message belonging to the same session. See [RCS5.2] section 3.12.4 Extensions — Technical Realisation Technical Realisation				
below On receiving, an IARI value identifying the target third party application to be carried from the IMS framework towards the application level On sending, include an indication whether the recipient is required to be the application corresponding to the IARI value (i.e., the IARI value has to be registered by the receiving application via the Presence or Capability Discovery API) UNI-ServTags- 002 The Presence UNI API shall allow declaring the IARI canability to be carried target third party application caccessable acceptable between two or more applications support the same IARI (i.e., an application intitation application to also support the same IARI value). by setting application to also support the same IARI value). by setting explicit_require to NOTE 1: in protocol terms mandating that IARI is registered is accomplished by addi both the "explicit" and "require" parameters the Accept-Contact header carrying the IA of the corresponding request as per RFC 3841. NOTE 2: It is out of the scope of each particularly are allowed. NOTE 3: If the IARI feature is used, the same IARI value must be used in all message belonging to the same session. See [RCSS.2] section 3.12.4 Extensions — Technical Realisation token) Quitable particularly and the presence unit token acceptable particularly application acceptability token) Quitable particularly application support the same IARI value for the corresponding to the same session.		framework		traffic identified with
- On receiving, an IARI value identifying the target third party application to be carried from the IMS framework towards the application level - On sending, include an indication whether the recipient is required to be the application corresponding to the IARI value has to be registered by the receiving application via the Presence or Capability Discovery API) UNI-ServTags- 002 UNI-ServTags- 002 The Presence UNI API shall allow declaring the IARI canability business in the ARI value identifiers and an indication whether the recipient is required to be the application corresponding to the IARI value has to be registered by the receiving application via the Presence or Capability Discovery API) UNI-ServTags- 002 UNI-ServTags- 002 The Presence UNI API, and Capability Discovery UNI API shall allow declaring the IARI value and identify application with the variety of the same session. See [RCSS.2] section 3.12.4 Extensions — Technical Realisation Technical Realisation Doptional: IARI value two or more applications support the same idapplication support the same idapplication initiating application to also application to also support the same idapplication to also application to also app		below		
an IARI value identifying the target third party application to be carried from the IMS framework towards the application level On sending, include an indication whether the recipient is required to be the application corresponding to the IARI value (i.e., the IARI value (i.e., the IARI value) has to be registered by the receiving application via the Presence or Capability Discovery API) The Presence UNI API, and Capability Discovery UNI API, and Capability Discovery UNI API shall allow declaring the IARI value UNI-ServTags- 002 The Presence UNI API, and Capability Discovery UNI API shall allow declaring the IARI value The IARI value The IARI value of the corresponding to the same session. See [RCSS.2] section 3.12.4 Extensions — Technical Realisation Technical Realisation Technical Realisation Technical Realisation To application when not all application wish same special population via the presence or Capability Discovery API) The Presence UNI API, and Capability Discovery UNI API shall allow declaring the IARI value The IARI value The Presence UNI API, and Capability Discovery UNI API shall allow declaring the IARI value The IARI value The IARI value The Presence UNI API shall allow declaring the IARI Presence UNI IARI value The IARI value The IARI value was be used in all message belonging to the same session. See [RCSS.2] section 3.12.4 Extensions — Technical Realisation Technical Realisation		· On receiving.		
identifying the target third party application to be carried from the IMS framework towards the application level On sending, include an indication whether the recipient is required to be the application corresponding to the IARI value (i.e., the IARI value (i.e., the IARI value has to be registered by the receiving application via the Presence or Capability Discovery API) UNI-ServTags-002 The Presence UNI API shall allow declaring the IARI capability Discovery UNI API shall allow declaring the IARI value UNI-ServTags-002 The Presence UNI API, and Capability Discovery UNI API shall allow declaring the IARI value UNI-ServTags-002 The Presence UNI API shall allow declaring the IARI value The Presence UNI API shall allow declaring th				•
target third party application to be carried from the IMS framework towards the application level On sending, include an indication whether the recipient is required to be the application corresponding to the IARI value has to be registered by the receiving application via the Presence or Capability Discovery API) UNII-ServTags-002 The Presence UNI API shall allow declaring the IARI capability Discovery UNI API shall allow declaring the IARI capability the IARI capability the IARI capability to IARI value file. IARI capability to IARI value file. IARI capability the IARI capability to IARI value file. IARI value fi				
party application to be carried from the IMS framework towards the application level On sending, include an indication whether the recipient is required to be the application corresponding to the IARI value has to be registered by the receiving application via the Presence or Capability Discovery API) The Presence UNI API shall allow declaring the IARI value UNII-ServTags- 002 The Presence UNI API shall allow declaring the IARI value IARI value IARI value IARI value (I.e., the IARI value). by setting explicit_require to NOTE 1: in protocol terms mandating that IARI is registered is accomplished by addited both the "explicit" and "require" parameters the Accept-Contact header carrying the IARI value has to be registered by the receiving application via the Presence or Capability Discovery API) The Presence UNI API shall allow declaring the IARI value The Presence UNI API shall allow declaring the IARI value The Presence UNI API shall allow declaring the IARI value IARI (I.e., an application initiatic an IARI does not require the recipie application to also support the same IARI value). by setting explicit_require to application via the recipier of the IARI value in the				
application to be carried from the IMS framework towards the application level On sending, include an indication whether the recipient is required to be the application corresponding to the IARI value (i.e., the IARI value has to be registered by the receiving application via the Presence or Capability Discovery UNI API shall allow declaring the IARI value mus be used in all message belonging to the same IARI value mus be used in all message belonging to the same session. See [RCS5.2] section 3.12.4 Extensions — Technical Realisation upper to taken application to be same session. See [RCS5.2] section 3.12.4 Extensions — Technical Realisation upper to taken application to be same session. See [RCS5.2] section 3.12.4 Extensions — Technical Realisation upper to taken application to be carried to the same session. See [RCS5.2] section 3.12.4 Extensions — Technical Realisation upper to taken application to the same session. See [RCS5.2] section 3.12.4 Extensions — Technical Realisation upper to the same session. See [RCS5.2] section 3.12.4 Extensions — Technical Realisation upper to the same session. See [RCS5.2] section 3.12.4 Extensions — Technical Realisation upper to the same session. See [RCS5.2] section 3.12.4 Extensions — Technical Realisation upper to the same session. See [RCS5.2] section 3.12.4 Extensions — Technical Realisation upper to the same session.		_		
be carried from the IMS framework towards the application level On sending, include an indication whether the recipient is required to be the application corresponding to the IARI value has to be registered by the receiving application via the Presence or Capability Discovery API) UNI-ServTags- 002 UNI-ServTags- 002 The Presence UNI API, and Capability Discovery UNI API shall allow declaring the IARI capability the IA				
from the IMS framework towards the application plevel On sending, include an indication whether the recipient is required to be the application corresponding to the IARI value has to be registered by the receiving application via the Presence or Capability Discovery API) WINI-ServTags- 002 API, and Capability Discovery UNI API shall allow declaring the IARI capability application support the same in IARI of the recipient is accomplished by addition to NOTE 1: in protocol terms mandating that IARI is registered is accomplished by addition to NOTE 1: in protocol terms mandating that IARI is registered is accomplished by addition to NOTE 1: in protocol terms mandating that IARI is registered is accomplished by action in NOTE 1: in protocol terms mandating that IARI is registered is accomplished by action in NOTE 1: in protocol terms mandating that IARI is registered is accomplished by addition to NOTE 1: in protocol terms mandating that IARI is registered is accomplished by action in NOTE 1: in protocol terms mandating that IARI value accomplished by action in NOTE 1: in protocol terms mandating that IARI value accomplished by action in NOTE 1: in protocol terms mandating that IARI value accomplished by action in NOTE 2: it is out of the scope of each particular API what IARI values are allowed. NOTE 2: It is out of the scope of each particular API what IARI values are allowed. NOTE 3: If the IARI feature is used, the same IARI value must be used in all message belonging to the same session. See [RCS5.2] section 3.12.4 Extensions — Technical Realisation is token). Optional: IARI value				•
towards the application level On sending, include an indication whether the recipient is required to be the application corresponding to the IARI value (i.e., the IARI value has to be registered by the receiving application via the Presence or Capability Discovery API) UNI-ServTags- 002 UNI-ServTags- 002 The Presence UNI API, and Capability Discovery UNI API shall allow declaring the IARI capability bis covery UNI API shall allow declaring the IARI capability value declaring the IARI capability value declaring the IARI capability policalion is application to also support the same IARI value). In April polication to also support the same IARI value by setting support the same IARI value is accomplished by addition indication indication is accomplished by addition indication indication is accomplished by addition indication indica		from the IMS		
towards the application level On sending, include an indication whether the recipient is required to be the application corresponding to the IARI value (i.e., the IARI value has to be registered by the receiving application via the Presence or Capability Discovery API) UNI-ServTags- 002 UNI-ServTags- 002 The Presence UNI API shall allow declaring the IARI capability Discovery UNI API shall allow declaring the IARI capability Discovery UNI API shall allow declaring the IARI capability Discovery UNI API shall allow declaring the IARI capability Discovery UNI API shall allow declaring the IARI capability Discovery UNI API shall allow declaring the IARI capability Discovery UNI API shall allow declaring the IARI capability Discovery UNI API shall allow declaring the IARI capability Discovery UNI API shall allow declaring the IARI capability application to also support the same IARI value) the support the same IARI value in IARI value in IARI value in IARI value application to also support the same IARI value) testing explicit_require to NOTE 1: in protocol terms mandating the IARI capability accomplished by setting explicit_require to NOTE 1: in protocol terms mandating the IARI capability accomplished by addi both the "explicit" and "require" parameters the Accept-Contact header carrying the IARI value in IARI value the Accept-Contact header carrying the IARI value in IARI val		framework		require the recipient
application level On sending, include an indication whether the recipient is required to be the application corresponding to the IARI value (i.e., the IARI value has to be registered by the receiving application via the Presence or Capability Discovery API) UNI-ServTags- 002 API, and Capability Discovery UNI API shall allow declaring the IARI capability Discovery UNI API shall allow declaring the IARI capability biscovery UNI API shall allow declaring the IARI value One indication support the same IARI value). Support the same IARI value indicated in IARI value in IARI val		towards the		application to also
level On sending, include an indication whether the recipient is required to be the application corresponding to the IARI value (i.e., the IARI value has to be registered by the receiving application via the Presence or Capability Discovery API) UNI-ServTags-002 The Presence UNI API, and Capability Discovery UNI API shall allow declaring the IARI capability Discovery UNI API shall allow declaring the IARI value indication and indication whether the explicit require to NOTE 1: in protocol terms mandating that IARI segistered is accomplished by addit both the "explicit" and "require" parameters in the Accept-Contact header carrying the IARI value has to be registered by the receiving application via the Presence or Capability Discovery API) NOTE 2: It is out of the scope of each particular API what IARI values are allowed. NOTE 3: If the IARI feature is used, the same IARI value must be used in all message belonging to the same session. See [RCS5.2] section 3.12.4 Extensions — Technical Realisation token) Optional: IARI value		application		support the same
include an indication whether the recipient is required to be the application corresponding to the IARI value (i.e., the IARI value has to be registered by the receiving application via the Presence or Capability Discovery API) UNI-ServTags- 002 UNI-ServTags- 002 Include an indication explicit and indication whether the recipient is required to be the application do the IARI value (i.e., the IARI value has to be registered by the receiving application via the Presence or Capability Discovery API) UNI-ServTags- 002 UNI-ServTags- 002 The Presence UNI API, and Capability Discovery UNI API shall allow declaring the IARI capability Discovery UNI API shall allow declaring the IARI capability Discovery UNI API shall allow declaring the IARI capability and indication indication in IARI value the same IARI value to the NOTE 1: in protocol terms mandating that IARI is accomplished by additional indication in the IARI capability and "require to NOTE 1: in protocol terms mandating that IARI is registered is accomplished by additional "require" parameters the IARI is registered is accomplished both the 'explicit' and "require" parameters the Accept-Contact header carrying the IAR is required by accomplished both the 'explicit' and "require" parameters the Accept-Contact header carrying the IARI is registered is accomplished both the 'explicit' and "require" parameters the Accept-Contact header carrying the IARI is registered is accomplished both the 'explicit' and "require" parameters the Accept-Contact header carrying the IARI is registered is accomplished both the 'explicit' and "require" parameters the Accept-Contact header carrying the IARI is acceptable by additional "require" parameters the Accept-Contact header carrying the IARI is acceptable by additional "require" parameters the Accept-Contact header carrying the IARI is acceptable by acceptabl		level		IARI value). by
include an indication whether the recipient is required to be the application corresponding to the IARI value has to be registered by the receiving application via the Presence or Capability Discovery API) UNI-ServTags-002 UNI-ServTags-002 The Presence UNI API shall allow declaring the IARI capability by IARI capability Discovery UNI API shall allow declaring the IARI capability by IARI capability Discovery UNI API shall allow declaring the IARI capability accounts to the IARI capability and indication to the IARI capability by IARI capability Discovery UNI API shall allow declaring the IARI capability and IARI value the IARI capability by IARI capability IARI value the IARI capability by IARI value the IARI capability and IARI value the IARI capability the IARI capability and IARI value the IARI capability and IARI value the IARI capability the IARI capability and IARI value the IARI capability the IARI capability and IARI value the IARI capability the IA		· On sending,		setting
whether the recipient is required to be the application corresponding to the IARI value (i.e., the IARI value has to be registered by the receiving application via the Presence or Capability Discovery API) UNI-ServTags- 002 Whether the recipient is required to be the application tis required to be the application of the corresponding to the IARI value has to be registered by the receiving application via the Presence or Capability Discovery API) UNI-ServTags- 002 UNI-ServTags- 002 The Presence UNI API, and Capability Discovery UNI API shall allow declaring the IARI capability to IARI capability IARI capabil		_		explicit_require to no
whether the recipient is required to be the application corresponding to the IARI value (i.e., the IARI value has to be registered by the receiving application via the Presence or Capability Discovery API) UNI-ServTags- 002 Whether the recipient is required to be the application tis required to be the application of the corresponding to the IARI value has to be registered by the receiving application via the Presence or Capability Discovery API) UNI-ServTags- 002 UNI-ServTags- 002 The Presence UNI API, and Capability Discovery UNI API shall allow declaring the IARI capability to IARI capability IARI capabil		indication		NOTE 1: in protocol
required to be the application corresponding to the IARI value (i.e., the IARI value has to be registered by the receiving application via the Presence or Capability Discovery API) UNI-ServTags-002 UNI-ServTags-002 The Presence UNI API shall allow declaring the IARI capability Discovery UNI API shall allow declaring the IARI capability Discovery UNI API shall allow declaring the IARI capability of the corresponding to the ARI each of the corresponding to the corresponding to the carrying the IARI capability according to the corresponding to the carrying the IARI capability and "require" parameters to the Accept-Contact the Accept		whether the		terms mandating that the
the application corresponding to the IARI value (i.e., the IARI value has to be registered by the receiving application via the Presence or Capability Discovery API) UNI-ServTags-002 The Presence UNI API, and Capability Discovery UNI API shall allow declaring the IARI capability Discovery UNI API shall allow declaring the IARI capability Discovery UNI API shall allow declaring the IARI capability Discovery UNI API shall allow declaring the IARI capability Discovery UNI ARI value must be used in all message belong to the same session. both the "explicit" and "require" parameters to the Accept-Contact header carrying the IARI and allow declaring the IARI capability value for the Accept-Contact header carrying the IARI capability and "require" parameters to the Accept-Contact header carrying the IARI capability and "require" parameters to the Accept-Contact header carrying the IARI value has a capability and the Accept-Contact header carrying the IARI capability and "require" parameters to the Accept-Contact header carrying the IARI capability and "require" parameters the Accept-Contact header carrying the IARI capability and "require" parameters to the Accept-Contact header carrying the IARI capability and "require" parameters the Accept-Contact header carrying the IARI capability and "require" parameters the Accept-Contact header carrying the IARI capability and "require" parameters the Accept-Contact header carrying the IARI capability and "require" parameters the Accept-Contact header carrying the IARI capability and "require" parameters the Accept-Contact header carrying the IARI capability and "require" parameters the Accept-Contact header carrying the IARI capability and "require" parameters the Accept-Contact header carrying the IARI capability and the Accept capability and "require" parameters the Accept carrying the IARI capability and "require" parameters the Accept carrying the IARI capability and "require" parameters the Accept carrying the IARI capability and "require" parameters the Accept carryi		recipient is		IARI is registered is
corresponding to the IARI value (i.e., the IARI value (i.e., the IARI value has to be registered by the receiving application via the Presence or Capability Discovery API) UNI-ServTags- 002 UNI-ServTags- 002 Corresponding to the IARI value has to be registered by the receiving application via the Presence or Capability Discovery (API) UNI-ServTags- 002 Corresponding to the corresponding to the corresponding to the same IARI value are allowed. NOTE 2: It is out of the scope of each particul API what IARI values are allowed. NOTE 3: If the IARI feature is used, the same IARI value must be used in all message belonging to the same session. See [RCS5.2] section 3.12.4 Extensions — Technical Realisation. UNI-ServTags- 002 UNI-ServTags- 002 The Presence UNI API, and Capability Discovery UNI API shall allow declaring the IARI capability. IARI value IARI value IARI value IARI value IARI value		required to be		accomplished by adding
to the IARI value (i.e., the IARI value has to be registered by the receiving application via the Presence or Capability Discovery API) UNI-ServTags- 002 The Presence UNI API, and Capability Discovery UNI API shall allow declaring the IARI capability Discovery UNI API shall allow declaring the IARI capability Discovery UNI API shall allow declaring the IARI value to the Accept-Contact header carrying the IAR of the Accept-Contact header carrying the IARI of the Accept-Contact header carrying the IARI of the corresponding 3 request as per RFC 3841. NOTE 2: It is out of th scope of each particul API what IARI values are allowed. NOTE 3: If the IARI feature is used, the same IARI value number of the corresponding 3 request as per RFC 3841. NOTE 2: It is out of th scope of each particul API what IARI values are allowed. NOTE 3: If the IARI feature is used, the same IARI value mus be used in all messag belonging to the same session. See [RCS5.2] section 3.12.4 Extensions — Technical Realisation.		the application		both the "explicit" and
value (i.e., the IARI value has to be registered by the receiving application via the Presence or Capability Discovery API) UNI-ServTags- 002 The Presence UNI API, and Capability Discovery UNI API shall allow declaring the IARI capability Discovery UNI API shall allow declaring the IARI capability Discovery UNI API shall allow declaring the IARI capability application via the receiving appli		corresponding		"require" parameters to
IARI value has to be registered by the receiving application via the Presence or Capability Discovery API) UNI-ServTags- 002 The Presence UNI API, and Capability Discovery UNI API shall allow declaring the IARI capability Discovery UNI API shall allow declaring the IARI capability Discovery UNI API shall allow declaring the IARI value IA		to the IARI		the Accept-Contact
to be registered by the receiving application via the Presence or Capability Discovery API) UNI-ServTags- 002 The Presence UNI API, and Capability Discovery UNI API shall allow declaring the IARI capability Discovery UNI API shall allow declaring the IARI capability Discovery UNI API shall allow declaring the IARI capability Discovery UNI API shall allow declaring the IARI capability The request as per RFC 3841. NOTE 2: It is out of the scope of each particul API what IARI values are allowed. NOTE 3: If the IARI feature is used, the same IARI value mus be used in all messag belonging to the same session. See [RCS5.2] section 3.12.4 Extensions — Technical Realisation. Optional: IARI value		value (i.e., the		header carrying the IARI
registered by the receiving application via the Presence or Capability Discovery API) UNI-ServTags- 002 The Presence UNI API, and Capability Discovery UNI API Shall allow declaring the IARI capability application via the Presence or Capability Discovery API) The Presence UNI API Shall allow declaring the IARI capability application via the Presence UNI API capability to the same session. See [RCS5.2] section 3.12.4 Extensions — Technical Realisation. The Presence UNI Optional: IARI value IARI value		IARI value has		of the corresponding SIP
the receiving application via the Presence or Capability Discovery API) What IARI values are allowed. NOTE 3: If the IARI feature is used, the same IARI value must be used in all message belonging to the same session. See [RCS5.2] section 3.12.4 Extensions — Technical Realisation. UNI-ServTags- 002 The Presence UNI API, and Capability Discovery UNI API shall allow declaring the IARI capability. IARI value NOTE 2: It is out of the scope of each particul API what IARI values are allowed. NOTE 3: If the IARI feature is used, the same session. See [RCS5.2] section 3.12.4 Extensions — Technical Realisation. IARI value		to be		request as per RFC
application via the Presence or Capability Discovery API) Scope of each particul API what IARI values are allowed. NOTE 3: If the IARI feature is used, the same IARI value must be used in all message belonging to the same session. See [RCS5.2] section 3.12.4 Extensions – Technical Realisation. UNI-ServTags- 002 The Presence UNI API piscovery UNI API shall allow declaring the IARI capability. IARI value Scope of each particul API what IARI values are allowed. NOTE 3: If the IARI feature is used, the same IARI value must be used in all message belonging to the same session. See [RCS5.2] section 3.12.4 Extensions – Technical Realisation.		•		3841.
the Presence or Capability Discovery API) API what IARI values are allowed. NOTE 3: If the IARI feature is used, the same IARI value mus be used in all message belonging to the same session. See [RCS5.2] section 3.12.4 Extensions — Technical Realisation UNI-ServTags- 002 The Presence UNI API, and Capability Discovery UNI API shall allow declaring the IARI capability IARI value API what IARI values are allowed. NOTE 3: If the IARI feature is used, the same is used in all message belonging to the same session. See [RCS5.2] section 3.12.4 Extensions — Technical Realisation UNI-ServTags- OO2 API, and Capability Discovery UNI API shall allow declaring the IARI capability IARI value		_		NOTE 2: It is out of the
or Capability Discovery API) are allowed. NOTE 3: If the IARI feature is used, the same IARI value mus be used in all messag belonging to the same session. See [RCS5.2] section 3.12.4 Extensions – Technical Realisation UNI-ServTags- 002 The Presence UNI API, and Capability Discovery UNI API shall allow declaring the IARI capability IARI value				scope of each particular
Discovery API) NOTE 3: If the IARI feature is used, the same IARI value must be used in all message belonging to the same session. See [RCS5.2] section 3.12.4 Extensions — Technical Realisation. UNI-ServTags- 002 The Presence UNI API, and Capability Discovery UNI API shall allow declaring the IARI capability. IARI value IARI value				
API) API) feature is used, the same IARI value must be used in all message belonging to the same session. See [RCS5.2] section 3.12.4 Extensions — Technical Realisation. UNI-ServTags- 002 API, and Capability Discovery UNI API shall allow declaring the IARI capability IARI value Discovery UNI API shall allow declaring the IARI capability The Presence UNI API shall allow declaring the IARI capability IARI value				are allowed.
UNI-ServTags- 002 The Presence UNI API, and Capability Discovery UNI API shall allow declaring the IARI capability I reattire is used, the same IARI value must be used in all messag belonging to the same session. See [RCS5.2] section 3.12.4 Extensions – Technical Realisation. Optional: IARI value		_		NOTE 3: If the IARI
be used in all message belonging to the same session. See [RCS5.2] section 3.12.4 Extensions – Technical Realisation. UNI-ServTags- 002		API)		feature is used, the
belonging to the same session. See [RCS5.2] section 3.12.4 Extensions – Technical Realisation. UNI-ServTags- 002				same IARI value must
UNI-ServTags- 002 API, and Capability Discovery UNI API shall allow declaring the IARI capability See [RCS5.2] section 3.12.4 Extensions – Technical Realisation oauth_token={access- token} Optional: IARI value				be used in all messages
UNI-ServTags- 002 The Presence UNI API, and Capability Discovery UNI API shall allow declaring the IARI capability See [RCS5.2] section 3.12.4 Extensions – Technical Realisation oauth_token={access- token} Optional: IARI value				belonging to the same
UNI-ServTags- 002 API, and Capability Discovery UNI API shall allow declaring the IARI capability 3.12.4 Extensions – Technical Realisation. Oauth_token={access- token} Optional: IARI value				session.
UNI-ServTags- 002				See [RCS5.2] section
UNI-ServTags- 002 The Presence UNI API, and Capability Discovery UNI API shall allow declaring the IARI capability Oauth_token={access- token} Optional: IARI value				3.12.4 Extensions –
O02 API, and Capability token} Discovery UNI API Optional: shall allow declaring the IARI capability				Technical Realisation.
O02 API, and Capability token} Discovery UNI API Optional: shall allow declaring the IARI capability	UNI-ServTags-	The Presence UNI	oauth_token={access-	
Discovery UNI API shall allow declaring the IARI capability JARI value	•		· •	
shall allow declaring the IARI capability			•	
the IARI canability		•	·	
' ' Explicit require tag set to				
yes or no (default is no)			yes or no (detault is no)	

4.2 Anonymous Customer Reference (ACR) API Requirements

The API gateway providing the RCS APIs SHALL NOT expose the real identities of the user and their contacts (see UNI-HLF-008). This means that the API will need to use Anonymous Customer References (ACRs).

Nevertheless, some applications do hold the real identities of their users as they get contact data from other sources (e.g., terminal address books, direct user input, Service Provider address books). Therefore, a mechanism to translate real identities (e.g., MSISDNs) into ACRs is needed and shall be provided by gateway.

Label	Description	Required parameters	Comment
UNI-ACR-001	The ACR API SHALL support requesting an Anonymous Customer Reference (ACR) associated to an MSISDN.	oauth_token={access- token} msisdn: {msisdn} return value: acr;{Anonymous Customer Reference}	The ACR needs to be stable for a given MSISDN and application ID if applicable. This means that the anonymized ID returned by the API shall not change over the time for a given MSISDN and application.
			For security and end user privacy reasons, it is recommended that the ACRs for a given MSISDN vary with the application ID. That is, it is recommended that two different applications get different anomymized IDs for the same MSISDN.
			For MSISDN, the tel: URI scheme [RFC3966] SHOULD be used in the interface for an MSISDN; and the acr: URI scheme ([ACRDRAFT]) SHOULD be used for the Anonymous Customer Reference.

4.3 Network Address Book API requirements

This section has an informative character. It captures the discussion of the working group about contact data and Network Address Books (NABs).

Contact data is essential for RCS communication. An RCS application can get contact data from different sources:

- 1. Direct user input
- 2. Terminal address book
- 3. An RCS API provider's NAB
- 4. NAB of a Service Provider that does not offer the RCS API

The interfaces through which the address book is accessed by the application are implementation-specific. However, a MSISDN or an anonymized identifier is needed to link to an RCS user.

For RCS API Service Providers that also run a NAB as specified below, it is recommended that the NAB works with the ACRs as specified in this document.

4.3.1 General considerations (informative)

NAB API's main use case is to allow applications to fetch contact information and to receive updates regarding contact information (i.e., new contact added, contact information modified, etc). Additional operations are defined to allow applications to update the address book.

Depending on a Service Provider's policies, in general, retrieve operations return a list of contacts, but not the complete information for each one of the contacts. The contact identity returned is the one that should be used by the rest of APIs.

Two different identities can be returned:

- 1. a human readable identity that the application can show to the user; and
- 2. an identity for use by the rest of APIs (e.g. a tokenized identifier which is not intended to be human readable).

An ACR for a user/contact is usually assigned by the Service Provider and may be common for all applications that may subsequently use it or may be assigned per each application basis, subject to Service Provider's policies. How a given ACR is generated and how it populates the resource representing the contact in the NAB is out of scope for the NAB API.

Depending on a Service Provider's policies, trusted applications can get complete information (potentially including an MSISDN or URI). OAuth 2.0 mechanisms can be leveraged to that end.

Retrieve address book allows optionally filtering. Only contacts or fields matching specified conditions will be returned.

Note: It is recommended that filtering re-uses existing OMA filtering syntax as much as possible.

4.3.2 RCS NAB basic operations

Label	Description	Required parameters (not complete list)	Comment
UNI-NAB-001	The Network Address Book API SHALL support retrieving a filtered list of contacts in the NAB and its associated information subject to Service Provider policies.	oauth_token={access- token} Optional: filtering parameters	The answer amounts to retrieval of the list of contacts in the address book, possibly based on some filtering conditions. If filtering is requested then only matching contacts are

			returned.
			Subject to Service Provider policies, the retrieved list may not include the contact identity as underlying identifiers (i.e., MSISDN or URI) but instead may include the contact identity as tokenized strings that hide that information (ACRs). The contact identity (i.e., MSISDN, URI, or ACR) returned is the only one that can be used by the rest of APIs (e.g., chat, file transfer,
			etc.). The contact name, which is the display name, is envisaged as the way for a human user to identify the contacts and it cannot be used as the contact identity to be used by the rest of APIs (e.g. chat, file transfer, etc). The name of the REST resource representing the contact is envisaged as a mechanism to uniquely identify the resource in the context of the NAB API and it cannot be used by the rest of APIs (e.g., chat, file transfer, etc)
UNI-NAB-002	The Network Address Book API SHALL support retrieving all information for a specified contact in the vCard format.	oauth_token={access- token} contact={contactid}	Retrieve information about an individual contact from the NAB. The API should transparently return the vCard as stored by the NAB, with the requirement to support both 2.1 and 3.0 vCard formats at least.
UNI-NAB-003	The Network Address Book API SHALL support delivery of notifications regarding updates to contacts in the NAB.		See "Common notification channel" for establishment of notification channel.
UNI-NAB-004	The Network Address Book API SHALL support deleting temporary resources which	oauth_token={access-token}	

	were created by the instance of an application (e.g., subscription for notifications).		
UNI-NAB-005	The Network Address Book API SHOULD support creating a new contact in the NAB.	oauth_token={access-token} contact={contactid}, contact data	Add a contact in the NAB. The answer will contain the contact identity assigned by the server for the new contact. This contact identity should be used by the rest of APIs (e.g., chat, file transfer, etc). If the contact already exists, then the operation will be rejected.
UNI-NAB-006	The Network Address Book API SHOULD support updating a new contact in the NAB.	oauth_token={access- token} contact={contactid}, contact data	Update a contact in the NAB.

4.4 Capability Management API Requirements

4.4.1 Capability Discovery

Capability discovery is one of the key functionalities and shall be exposed by the RCS API gateway.

Subject to a Service Provider policy, applications created using the APIs shall be able to register and exchange new capabilities to ascertain whether the other user supports that application.

This API can be mapped to different Capability Management mechanisms in the underlying network, such as SIP OPTIONS or Presence.

The following table describes the UNI API requirements for the capability discovery:

Label	Description	Required parameters	Comment
UNI-CPD-001	The Capability Discovery API SHALL be able to register a new service capability feature tag related to the application. This capability shall be enabled by UNI-CPD- 003 before being exposed by the application on behalf the user.	oauth_token={access-token} capability: {capability_id}	Use case: Game application using RCS to discover which contacts are also available for gaming. Note: Registering new application feature tags is subject to operator policies.
UNI-CPD-001b	The Capability Discovery API SHALL	oauth_token={access- token}	Return value can consist of a list of capabilities.

	be able to unregister a previously registered capability feature tag related to the application.	capability: {capability_id}	
UNI-CPD-002	The Capability Discovery API SHALL be able to enable or disable any standard RCS capability or a custom application registered capability per application instance.	oauth_token={access- token} enabled:{true/false} capability: {capability_id}	
UNI-CPD-003	The Capability Discovery API SHALL allow an application to query the service capabilities of a certain contact or list of contacts.	oauth_token={access-token} contact:{}	Return value can consist of a (possibly empty) list of capabilities (per contact). Aggregation via different notifications is possible for the response. The network element providing this API should answer any user capability user request (via OPTIONS) returning only the feature tags related to the enabled capabilities (see UNI-CPD-002). The refreshing of the capabilities exposed by the gateway is subject to operator policy, for example, to avoid abuse or impact in network load.
UNI-CPD-003a	The Capability Discovery API SHALL support retrieval of its own service capabilities	oauth_token={access- token}	Return value can consist of a list of capabilities.
UNI-CPD-004	The Capability Discovery API SHALL support receiving real time requests	oauth_token={access-token}	See "Common notification channel" for establishment of notification channel. Mechanism to be supported up to Service Provider policy. Only applies to Capability

			Discover based in SIP OPTIONS
UNI-CPD-005	The Capability Discovery API SHALL support replying to capability requests with current capabilities	oauth_token={access- token}	Only applies to Capability Discover based in SIP OPTIONS

4.4.2 User Discovery

User discovery supports an application to find out which of a user's contacts are RCS enabled. This API is typically called when an application initializes its address book.

Label	Description	Required parameters	Comment
UNI-CPD-004	The Capability Discovery API SHALL allow an application to query if a certain contact or list of contacts is RCS capable or not.	oauth_token={access- token} contact: { } Return value: {true, false}	Return value: {true, false} (per contact). Aggregation via different notifications is possible for the response.

4.5 Presence UNI API requirements

4.5.1 Publish Presence information and content

Label	Description	Required parameters (not complete list)	Comment
UNI-PRS-001	The Presence API SHALL support management of "freetext" presence attribute.	oauth_token={access-token} text={text} (e.g. "My picture is updated!")	Ref: [RCS5.2] ch 3.7.1.3 Social Presence Attributes, ch 3.7.4.2.2 Person
UNI-PRS-002	The Presence API SHALL support management of "portrait icon" which includes upload of the icon.	oauth_token={access-token} image={image} (jpeg/png etc.)	RCS specific requirements regarding size, aspect ratio, file type, etc., should be verified by the RCS API GW. Ref: [RCS5.2] ch 3.7.1.3 Social Presence Attributes, ch 3.7.4.2.2 Person, ch 3.7.4.3.2.2 Status Icon
UNI-PRS-003	The Presence API SHALL support management of "favourite link" presence attribute.	oauth_token={access-token} url={url} (e.g. "http://myblog.blogspot.com") label={text} (e.g. "My blog")	Ref: [RCS5.2] ch 3.7.1.3 Social Presence Attributes, ch 3.7.4.2.2 Person
UNI-PRS-004	The Presence API SHALL support	oauth_token={access-token} text={text} (e.g. "Herentals,	Ref: [RCS5.2] ch 3.7.4.3.3 Geolocation Information, ch

	management of "location" presence attribute.	Belgium") map_coordinate={coordinate} (format following RCS e.g. "51.1644 4.7880")	3.7.4.2.2 Person
		map_radius={radius} (e.g. "10") timezone={offset} (e.g.	
		"+120")	
UNI-PRS-005	The Presence API SHALL support management of "availability status" presence attribute.	oauth_token={access-token} status="Available" / "Not Available"	Ref: [RCS5.2] ch 3.7.1.3 Social Presence Attributes, ch 3.7.2.2 Person
UNI-PRS- 005a	The Presence API SHALL support management of multiple Social Presence Information attributes as a set.	oauth_token={access-token} list of attributes (with value) to be modified	This would support updating of multiple attributes out of the set of SPI attributes, in a single request.

4.5.2 Retrieval of presence information, subscriptions, notifications, and presence relationship management

Label	Description	Required parameters (not complete list)	Comment
UNI-PRS-006	The Presence API SHALL support invitation of a member to share presence information.	oauth_token={access-token} contact={contactId} allow_location=true (or false)	Adding an additional user to the "rcs" list will trigger a presence invitation toward the other party. Contact can be any URI (MSISDN, SIP URI or reference/object to a contact received via the NAB API) Ref: [RCS5.2] ch 3.7.1.4 Social Presence Authorisation, ch 3.7.4.5.4 Client Procedures, Initiation of Presence Sharing
UNI-PRS-007	The Presence API SHALL support cancellation of invitation for sharing presence information.	oauth_token={access-token} contact={contactId}	An presence sharing invitation can be cancelled only before the invitation has been accepted by the presentity (TBD if needed) Ref: [RCS5.2] ch 3.7.1.4 Social Presence Authorisation, ch 3.7.4.5.4 Client Procedures, Initiation of Presence Sharing

UNI-PRS-008	The Presence API SHALL support retrieval of presence information for a given contact or list of contacts.	oauth_token={access-token} contact={}	The returned presence information structure is to be defined, but must be on higher abstraction level than the existing protocol (possibly JSON) Note that the "contact" parameter is a placeholder for a parameter construct that allows addressing a contact as well as a contact list. Ref: [RCS5.2] ch 3.7.1.4 Social Presence Authorisation, ch 3.7.4.3.3 Multidevice Handling, ch 3.7.4.5 Subscriptions and Authorisation Note: Requirement placed here to avoid renumbering after editorial changes. See "Common notification
UNI-PRS-009	SHALL support subscriptions and notifications for presence sharing invitation.		channel" for establishment of notification channel.
UNI-PRS-010	The Presence API SHALL support management (i.e., accept, block, ignore, revoke) of presence sharing invitations.	oauth_token={access-token} contact={contactId} allow_location=true (or false)	Accepting a presence invitation is done by adding the user to the "rcs" list or "basic spi only" list [RCS5.2] ch 3.7.1.4 Social Presence Authorisation, ch 3.7.4.5.4 Client Procedures, Initiation of Presence Sharing Adding a contact to blocked list should automatically result in removing the same contact from the "rcs" or "basic spi only" list Ref: [RCS5.2] ch 3.7.1.4 Social Presence Authorisation, ch 3.7.4.5.4 Client Procedures, Initiation of Presence Sharing Adding a contact to revoke a

			list should automatically result in removing the same contact from "rcs" or "basic spi only" list Ref: [RCS5.2] ch 3.7.1.4 Social Presence Authorisation, ch 3.7.4.5.5 Client Procedures, Removal of Presence Sharing
UNI-PRS-011	The Presence API SHALL support retrieval of presence information for the own presentity.	oauth_token={access-token}	The returned presence information structure is to be defined, but must be on higher abstraction level than the existing protocol (possibly JSON) Ref: [RCS5.2] ch 3.7.1.4 Social Presence Authorisation, ch 3.7.4.3.3 Multidevice Handling, ch 3.7.4.5 Subscriptions and Authorisation
UNI-PRS-012	The Presence API SHALL support subscriptions and notifications for presence information changes both for its own presentity or a list of contacts.	oauth_token={access-token} contact={} "Structured presence information from presentities that the user shares presence information with"	Receive notifications about presence information changes from the presentities. See "Common notification channel" for establishment of notification channel. The returned presence information structure to be defined but must be on higher abstraction level than the existing protocol (possibly JSON). Note that the "contact" parameter is a placeholder for a parameter construct that allows addressing a contact as well as a contact list. Ref: [RCS5.2] ch 3.7.1.4 Social Presence Authorisation, ch 3.7.4.5.1 Subscriptions and Authorisation Overview
UNI-PRS-013	The Presence API SHALL support querying for pending presence invitations.	oauth_token={access-token}	Application gets all pending presence invitations (including those possibly received while application is

	offline).

4.5.3 Services capabilities

The requirements below shall allow a user to read their own Service Capabilities and to request service capabilities for a presentity ("who can I invite").

Label	Description	Required parameters (not complete list)	Comment
UNI-PRS-014	The Presence API SHALL support retrieval of its own service capabilities	oauth_token={access-token}	Ref: [RCS5.2] ch 2.6.1.2.5.1 Service-descriptions for the Selected RCS Services, ch 3.7.4.3.3 Multidevice Handling, ch 3.7.4.5 Subscriptions and Authorisation
UNI-PRS-015	The Presence API SHALL support retrieval of service capabilities for a contact ("who can I invite") or a list of contacts.	oauth_token={access-token} contact={ }	Contact can be any URI (MSISDN, SIP URI or reference/object to a contact received via the NAB API). Aggregation via different notifications is possible for the response. Ref: [RCS5.2] ch 3.7.1.4 Social Presence Authorisation, ch 2.6.3.7 Social presence, 2.6.1.2.3 Service Capabilities Retrieval, ch.2.13.2 Privacy

4.6 Messaging UNI API requirements

This operation allows sending and receiving text and multimedia messages, and being notified about the message delivery status.

For CPM Standalone Messages, three message disposition notifications are specified in RCS, using the same message dispositions that are defined for chat in Section 4.7.5:

- 1. sent
- 2. delivered
- 3. displayed

Label	Description	Required parameters (not complete list)	Comment
UNI-MSG-001	The Messaging API SHALL support	oauth_token={access-token}	Content can be text or multimedia.
sending	sending messages.	recipient = {contact(s)} deliveryNotification = "yes"/"no"	Bearer service selection (SMS, MMS, CPM Standalone Messaging or other) should not be a

	{content}	mandatory parameter, allowing for bearer selection by API GW or Service Provider policies.
		A Message send request resource is created which will exist until the delivery confirmation is provided to the application. This resource will be
		automatically deleted by the messaging server once the delivery confirmation has been provided to the application (regardless of mechanism used – see receive message).
		Ref: [RCS5.2] ch 3.2 Standalone messaging
The Messaging API SHALL support receiving messages.	oauth_token={access- token}	See "Common notification channel" for establishment of notification channel.
The Messaging API SHALL support receiving of the message disposition ("sent", "delivered", "displayed").	oauth_token={access- token} result_code={"sent", error condition}	The message delivery and display notification are requested according to Service Provider policies, when a message is sent on API GW. The "sent" disposition is received synchronously as response to the request that sends the message. The "delivered" and "displayed" dispositions are returned asynchronously via the notification channel. See "Common notification channel. See "Common notification channel" for establishment of notification channel. Ref: [RCS5.2] ch 3.2 Standalone messaging
The Messaging API SHALL support sending "displayed" notifications of message received	oauth_token={access- token} message id={message-id}	The message-id parameter value shall be the one received in the incoming message. This operation will be allowed only if the original message included a "displayed" notification
	SHALL support receiving messages. The Messaging API SHALL support receiving of the message disposition ("sent", "delivered", "displayed"). The Messaging API SHALL support sending "displayed" notifications of	SHALL support receiving messages. The Messaging API SHALL support receiving of the message disposition ("sent", "delivered", "displayed"). The Messaging API SHALL support sending "displayed" notifications of token} oauth_token={access-token} result_code={"sent", error condition} oauth_token={access-token} result_code={"sent", error condition}

request.
Ref:[RCS5.2] ch 3.2
Standalone messaging

4.7 Chat UNI API requirements

4.7.1 Confirmed One to One Chat

The application is in full control of the session management, requiring an explicit acceptance before the chat session is established. Several parallel sessions between two users inside the application are possible using this model.

Note: Requirements in this section have been rearranged for better understanding and clarity. To avoid impact on external references, requirement numbers have not been changed. As a result, numbering is not consecutive in some cases.

4.7.1.1 Session Management originating side

The operations listed below allow the originating side of a chat to manage the chat session.

Label	Description	Required parameters (not complete list)	Comment
UNI-CHT-001	The Chat API SHALL support starting a 1-to-1 chat.	oauth_token={access- token} recipient={contactid} subject={text} (e.g. "Dinner tonight")	Use case: Start a chat. Contact can be any URI (MSISDN, SIP URI or reference/object to a contact received via the Address Book API). Subject parameter is optional and is the topic of the chat; included when it is provided. Ref: [RCS5.2] ch 3.3 1-to-1 Chat, [RCSR5OMAIMEND] ch 7.1.1 Originating Client Procedures
UNI-CHT-001a	The Chat API SHALL support starting a 1-to-1 chat with initial message	oauth_token={access- token} recipient={contactid} subject= {text} (e.g. "Dinner tonight") message={text multimedia content} (e.g. "Hi")	Use case: Start a chat. Contact can be any URI (MSISDN, SIP URI or reference/object to a contact received via the Address Book API). This requirement extends the requirement UNI-CHT- 001. Subject parameter is optional and is the topic of

			the chat; it is included when provided. Message parameter is optional and is the first message of the chat; it is included when provided, according to Service Provider policies. Ref: [RCS5.2] ch 3.3 1-to-1 Chat, [RCSR5OMAIMEND] ch 7.1.1 Originating Client Procedures
UNI-CHT-003a	The Chat API SHALL support cancelling a 1-to-1 chat invitation	oauth_token={access-token}	Use case: User cancels a chat invitation. Cancellation is only possible as long as the invitation has not been accepted. Ref: [RCSR5OMAIMEND] ch 7.1.1 Originating Client Procedures
UNI-CHT-004a	The Chat API SHALL support notifications about chat (accepted, cancelled; declined, ended)	oauth_token={access- token}	
UNI-CHT-005	The Chat API SHALL support ending a 1-to-1 chat session by the originating side	oauth_token={access- token}	Use case: User ends 1-to-1 chat. Ref: [RCSR5OMAIMEND] ch 7.1.1 Originating Client Procedures
UNI-CHT-006	VOID	VOID	VOID

4.7.1.2 Session Management terminating side

The operations listed below allow the terminating side of a chat to manage its participation in a chat session.

Label	Description	Required parameters (not complete list)	Comment
UNI-CHT-007a	The Chat API SHALL support notifications about incoming chat invite.	Information about inviting user; subject if provided; and/or first message if provided	Use case: The user is invited to a chat session. It might be possible that the inviting user is not in the contact list. See "Common notification channel" for establishment of

			notification channel. Ref: [RCS5.2] ch 3.3 1-to-1 chat, [RCSR5OMAIMEND] ch 7.1.2 Terminating Client Procedures
UNI-CHT-008a	The Chat API SHALL support accepting a chat invitation.	oauth_token={access-token}	Use Case: User accepts chat invitation. Ref: [RCS5.2] ch 3.3 1-to-1 Chat, [RCSR5OMAIMEND] ch 7.1.2 Terminating Client Procedures
UNI-CHT-009a	The Chat API SHALL support declining a chat invitation.	oauth_token={access-token}	Use Case: User declines chat invitation. Ref: [RCS5.2] ch 3.3 1-to-1 Chat, [RCSR5OMAIMEND] ch 7.1.2 Terminating Client Procedures
UNI-CHT-010	The Chat API SHALL support ending a 1-to.1 chat by the terminating side.	oauth_token={access-token}	Use case: User ends chat. Ref: [RCS5.2] ch 3.3 1-to-1 Chat, [RCSR5OMAIMEND] ch 7.1.2 Terminating Client Procedures
UNI-CHT-012a	The Chat API SHALL support notifications about "chat ended".		Use case: Remote user ends chat. Application of the terminating user receives a notification about that event. See "Common notification channel" for establishment of notification channel. [RCSR5OMAIMEND] ch 7.1.2 Terminating Client Procedures

4.7.2 Adhoc One to One Chat

In this chat model there is no explicit chat invitation associated to the 1-to-1 chat. From the functional point of view the user sends a message to another user and it is responsibility of the client implementation to open any underlying SIP/MSRP sessions to deliver that message. This complexity is hidden to the user.

Also from the receiver point of view, the user does not accept or decline a 1-to-1 chat invitation; they simply receive a new message from a user. Therefore, it is not possible for a user to be able to accept or reject an SIP/MSRP session from the client application and the establishment mechanism is controlled by the client application according to the MNO rules.

Thus, no functional requirements associated with 1-to-1 chat establishment (for either the originating or terminating side) are required by this model.

However, information regarding the technical establishment or ending of the underlying IM session (i.e., SIP and MSRP session) are out of scope of this API specification.

The only requirements applicable then to the 1-to-1 chat in this model are the ones related to the media and the notifications.

4.7.3 Group chat

The operations listed below allow managing a group chat.

Label	Description	Required parameters (not complete list)	Comment
Label UNI-CHT-002b	Description The Chat API SHALL support starting a group chat.		Use case: Start a group chat (ad-hoc group). Subject parameter is optional and is the topic of the group chat; it is included when provided. Chat session ID must be returned to application. Closed parameter is optional and specifies whether the group chat is a closed group chat. A group chat is regular by default if the closed parameter is not specified. A list of all RCS services supported by the application within the group chat shall be provided during group chat setup in related API calls and notifications.
			Currently, with [RCS5.2] the list may include File Transfer and Geolocation Push. It may be extended later. Without parameter gc_services it is assumed that no further service is supported within group chat. Ref: [RCS5.2] ch 3.4 Group Chat, [RCSR5OMAIMEND] ch 7.1 IM Client Procedures for IM Sessions
UNI-CHT-003b	The Chat API SHALL support cancelling a group chat invitation.	oauth_token={access- token}	Use case: User cancels a chat invitation. Cancellation is possible only as long as the invitation has not been accepted. Ref: [RCSR5OMAIMEND] ch 7.1 IM Client Procedures for IM Sessions

UNI-CHT-004b	The Chat API SHALL support notifications about group chat (accepted, cancelled; declined, ended) as well as all services supported within group chat.	If the group chat session is accepted the notification shall also carry the list of supported services within the group chat.	The list of services supported by the RCS enabler within the group chat shall be considered during related API calls, e.g. UNI-FLT-001.
UNI-CHT-007b	The Chat API SHALL support notifications about incoming chat invite as well as all services supported within group chat.	Information about inviting user; subject of the chat if provided; group chat type (closed or regular); supported services during group chat; and other invited participants	Use case: User is invited to a chat session. The chat may be a closed group chat. It might be possible that the inviting user is not in the contact list. The list of services supported by the RCS enabler within the group chat shall be provided and considered during related API calls, e.g. UNI-FLT-001. Ref: [RCS5.2] ch 3.4 Group Chat, [RCSR5OMAIMEND] ch 7.1 IM Client Procedures for IM Sessions
UNI-CHT-008b	The Chat API SHALL support accepting a group chat invitation.	oauth_token={access-token} gc_services={ft, geopushft}	Use Case: User accepts a group chat invitation. The list of services supported by the application within the group chat, Without parameter gc_services it is assumed that no further service is supported within group chat. Ref: [RCS5.2] ch 3.4 Group Chat, [RCSR5OMAIMEND] ch 7.1 IM Client Procedures for IM Sessions
UNI-CHT-009b	The Chat API SHALL support declining a group chat invitation.	oauth_token={access- token}	Use Case: User declines a group chat invitation. Ref: [RCS5.2] ch 3.4 Group Chat, [RCSR5OMAIMEND] ch 7.1 IM Client Procedures for IM Sessions
UNI-CHT-011	The Chat API SHALL support leaving a group chat.	oauth_token={access- token} id={sessionid}	Use Case 1: User leaves a group chat. This ends the chat for this user. Use Case 2: If group chat originating user leaves the

			group chat, depending on the operator policies the group chat session could be terminated or not. Ref: [RCSR5OMAIMEND] ch 7.1 IM Client Procedures for IM Sessions
UNI-CHT-012b	The Chat API SHALL support notifications about "group chat ended".		In case of group chat termination the users will receive a notification about that event. See use case 2 of previous requirement. See "Common notification channel" for establishment of notification channel. Ref: [RCSR5OMAIMEND] ch 7.1 IM Client Procedures for IM Sessions
UNI-CHT-013	The Chat API SHALL support extending a confirmed 1-to-1 chat to a group chat.	oauth_token={access- token} recipient={contact1}, {contact2}, closed={true, false}	Use Case: User adds one or more participants to the 1-to-1 chat. All participants except the originator receive a chat invitation. The group chat is regular by default if closed parameter is not specified. Ref: [RCS5.2] ch 3.4 Group Chat, [RCSR5OMAIMEND] ch 7.1 IM Client Procedures for IM Sessions
UNI-CHT-014	The Chat API SHALL support adding a set of users to a group chat.	oauth_token={access-token} id={sessionid} recipient={contact1}, {contact2},	Use Case: User adds one or more participants to the group chat. The new participant(s) receive(s) a chat invitation. Ref: [RCSR5OMAIMEND] ch 7.1 IM Client Procedures for IM Sessions
UNI-CHT-015	The Chat API SHALL support re-joining a group chat.	oauth_token={access- token} chat conference id={sessionid}	Use Case: User wants to join a chat (possible use cases: invitation has expired, user left and wants to re-join, and so on). As a result, user successfully re-joined chat (if chat/session found), or alternatively an indication is returned that chat/session not found (because of expiration).

			Ref: [RCSR5OMAIMEND] ch 7.1 IM Client Procedures for IM Sessions
UNI-CHT-016	VOID	VOID	VOID Note: Already covered by the initial subscription of the client to chat related notifications.
UNI-CHT-017	The Chat API SHALL support notifications about participant information in a group chat. An initial notification SHALL be sent to an invited participant upon invitation acceptance. Subsequent notifications SHALL be sent to all connected participants including the originator, when the set of participants changes		Use case: The application receives notifications about the changing set of participants in a group chat session. See "Common notification channel" for establishment of notification channel. Ref: [RCSR5OMAIMEND] ch 7.1 IM Client Procedures for IM Sessions

4.7.4 Long Lived Group Chat

In the Long Lived Group, the session management complexity is handled internally by the gateway and only the high level functionality related to the Long Lived Group chat user experience is exposed in the API.

Apart from the media and notification requirements in chapters 4.7.5 and 4.7.6 which are shared with the session aware group chat requirements in chapter 4.7.3, the following requirements shall be fulfilled:

Label	Description	Required parameters (not complete list)	Comment
UNI-CHT-030	The Long Lived Group Chat API SHALL support a user to create a new Long Lived Group indicating the list of participants and the subject of the group.	oauth_token={access-token} recipient={contact1}, {contact2}, subject={text} (e.g. "Hi") closed={true, false} gc_services={ft, geopushft} returns {group_chat_id}	The group chat ID will be generated internally by the API GW and used according to the RCS 5.1 spec chapter 3.4.4.1.1 Initiating a Group Chat. The group chat is regular by default if closed parameter is not specified (consistent with UNI-CHT-002b and UNI-CHT-013). A list of all RCS services supported by the application

			within the group chat shall be provided during group chat setup in related API calls and notifications. Currently, with [RCS5.2] the list may include File Transfer and Geolocation Push. It may be extended later. Without parameter gc_services it is assumed that no further service is supported within group chat.
UNI-CHT-031	The Long Lived Group Chat API SHALL allow a user to add a user or a list of users to a Long Lived Group Chat.	oauth_token={access-token} group_chat_id={group_chat_id} recipient={contact1}, {contact2},	
UNI-CHT-032	The Long Lived Group Chat API SHALL notify the user when it has been added to Long Lived Group Chat.	The notification SHALL contain information regarding the Long Lived Group Chat.	The list of services supported by the RCS enabler within the group chat shall be provided and considered during related API calls, e.g. UNI-FLT-001.
UNI-CHT-033	The Long Lived Group Chat API SHALL allow an user to leave a Long Lived Group Chat.	oauth_token={access-token} group_chat_id={group_chat_id}	When the user leaves a Long Lived Group Chat it SHALL not be allowed to post any new messages to it. The time to keep storing the information regarding a Long Live group chat in the API GW after the user has left it, is up to service
UNI-CHT-034	The Long Lived Group Chat API SHALL allow a user to query the Long Lived Group Chats and their subjects for the user.	oauth_token={access-token} return {list of group chat ids + subjects}	provider polices. Based on service provider policies the list of group chats returned for a user may be restricted to just the ones that the calling application created for the user.
UNI-CHT-035	The Long Lived Group Chat API SHALL allow querying the detailed information about a Long Lived Group	oauth_token={access-token} group_chat_id={group_chat_id} return {subject, participant list, open/close,}	The information SHALL contain at least the participant list and the subject of the group chat and the supported services.

	Chat		
UNI-CHT-036	The Long Lived Group Chat API SHALL notify the application when the participant list of a Long Lived Group chat has changed.	The notification SHALL contain the list of new participants and/or participants leaving it.	
UNI-CHT-037	The Long Lived Group Chat API SHALL notify the application when the list of supported services of a Long Lived Group chat have changed.	The notification SHALL contain the new list of services supported during group chat.	The list of services supported by the RCS enabler within the group chat shall be provided and considered during related API calls (e.g., UNI-FLT-001).
UNI-CHT-038	The Long Lived Group Chat API SHALL notify the application when a Long Lived Group Chat is no longer available.		A long lived group chat is no longer available when it is removed from the list of group chats stored by the API GW. The decision when to disable a long lived group chat is based on service provider policies.
UNI-CHT-039	The Long Lived Group Chat API SHALL allow to extend a 1-to-1 confirmed to a Long Lived Group chat	oauth_token={access-token} chat_id={chat_id} contact={contactId1,contactId} closed={true, false} gc_services={ft, geopushft} return {group_chat_id}	Based on service provider policies this operation may not be allowed. The group chat is regular by default if closed parameter is not specified (consistent with UNI-CHT-002b and UNI-CHT-013). A list of all RCS services supported by the application within the group chat shall be provided during group chat setup in related API calls and notifications. Currently, with [RCS5.2] the list may include File Transfer and Geolocation Push. It may be extended later. Without parameter gc_services it is assumed that no further service is

			supported within group chat.
UNI-CHT-040	The Long Lived Group Chat API SHALL allow a user to re-join a long lived group chat after the user has left it.	oauth_token={access-token} group_chat_id={group_chat_id}	Based on service provider policies this operation may not be allowed.

4.7.5 Media

The operations listed below allow handling the media in a chat.

Label	Description	Required parameters (not complete list)	Comment
UNI-CHT-018	The Chat API SHALL support sending text	oauth_token={access- token}	Use case: The application sends a chat message.
	messages	message_content={content} chat_id={contactid sessionid group chat id} return: status: {success, pending, failure}	Content can be text or multimedia according to RCS specifications. This API is for text message support. The multimedia content support is covered by UNI-CHT-026. The chat_id parameter can be contactid for ad-hoc 1-to-1 chat, or sessionid for confirmed 1-1 chat and group chat, or group chat id for Long Lived group chat. The status of the request for sending message is returned:success, pending,failure. One example for the failure case is the chat id is invalid. In case the transaction is to take too much time to be completed it shall be possible to return a "pending" response and return the final delivery status asynchronously via the notification channel. Ref: [RCSR5OMAIMEND] ch 7.1 IM Client Procedures for IM Sessions
UNI-CHT-019	The Chat API SHALL support sending of	oauth_token={access- token}	Use case: The application sends "isComposing" which

LINII CLIT 000	"isComposing".	isComposing="active"/"idle" "timeout=xx"" chat_id={contactid sessionid group chat id}	indicates that a user is currently composing a message. The chat_id parameter can be contactid for ad-hoc 1-to-1 chat, or sessionid for confirmed 1-1 chat and group chat, or group chat id for Long Lived group chat. Same as [UNI-CHT-018] with "isComposing" as a special kind of content, parameters according to RFC 3994. If the message delivery was successful a "success" response is returned. Ref: [RCSR5OMAIMEND] ch 7.1 IM Client Procedures for IM Sessions
UNI-CHT-020	The Chat API SHALL support receiving messages.	oauth_token={access-token}	Use case: The application receives a chat message via the notification mechanism. Timestamp value shall be also notified to the application if it was included in the message. Information regarding "display" notification request for the message shall be also included if present in the original message. The chat_id (sessionid, contactid, or group chat id) information is included in the notification for application to identify the chat session. See "Common notification channel" for establishment of notification channel. EDITOR's NOTE: Add: Store & Forward use case. Ref: [RCSR5OMAIMEND] ch 7.1 IM Client Procedures for IM Sessions
UNI-CHT-021	The Chat API SHALL support receiving the "isComposing"	oauth_token={access- token}	Use case: the application receives via the notification mechanism an indication

	message.		that a user is currently composing a message. The chat_id (sessionid, contactid, or group chat id) information is included in the notification for application to identify the chat session. Same as [UNI-CHT-020] with "isComposing" as a special kind of content. Ref: [RCSR5OMAIMEND] ch 7.1 IM Client Procedures for IM Sessions
UNI-CHT-026	The Chat API SHALL support sending multimedia chat messages.	oauth_token={access-token} message_content = Body{multimedia content} content type={content type} chat_id={contactid sessionid group chat id} return: status: {success, pending, failure}	Use case: The application sends a multimedia chat message (e.g., image, video clip, audio clip, etc). The chat_id parameter can be contactid for ad-hoc 1-to-1 chat, or sessionid for confirmed 1-1 chat and group chat, or group chat id for Long Lived group chat. The status of the request for sending message is returned:success, pending, failure. One example for the failure case is the chat id is invalid. In case the transaction is to take too much time to be completed it shall be possible to return a "pending" response and return the final delivery status asynchronously via the notification channel. Ref: [RCS5.2] ch 3.2.1.1 Standalone messaging and ch 3.3.1 1to-1 Chat Feature description, [RCSR5OMAIMEND] ch 7.1 IM Client Procedures for IM Sessions
UNI-CHT-027	The Chat API SHALL support	content-type={type}	The API gateway will send this notification to the client
	notifications indicating that a multimedia chat	url={file url}	with an URL to download the content.

The chat_id (sessionid,
contactid, or group chat id)
information is included in
the notification for
application to identify the
chat session.
The server which the URL is
pointed to SHALL be ready
to receive download
requests when the
notification is sent.

4.7.6 Notifications

In the RCS specification, three notifications associated to messages have been specified:

- 1. "Sent" notification: generated when the RCS client has successfully sent the message. In the case of the APIs it should be generated by the API gateway and the application should be notified when it has successfully sent the message.
- 2. "Delivery" notification: generated when the message arrives at the final destination. In the case of the APIs, the API gateway will receive the notification from the IM Server about a previously sent message and it will notify the application accordingly. The API gateway is also responsible for sending back the delivery notifications of incoming messages as they are received by the application. To avoid sending delivery notifications for messages that are not correctly received (i.e., the application fails to fetch the message while it is in the notification channel), it is highly recommended that the API gateway sends the "delivery" notification for incoming messages only after the message has been successfully delivered to the application in the notification channel.
- 3. "Displayed" notification: generated by the RCS client when a message is displayed on the RCS device. For privacy issues, an RCS user is able to enable or disable the sending of "displayed" notifications. In the case of APIs, the application is responsible for generating these "displayed" notifications accordingly. The API gateway shall also be able to receive them and notify the application.

References: [RCS5.2] Section 3.3 and 3.4.

The operations listed below allow handling of the message related notifications.

Label	Description	Required parameters (not complete list)	Comment
UNI-CHT-022	The Chat API SHALL support receiving messages notifications ["sent", "delivered" and "displayed"] for messages sent in a 1 to 1 session.		Message notifications SHALL be returned asynchronously via the notification channel except the "sent" notification. As stated in UNI-CHT-018 when "success" response is returned it SHALL be

			considered as the sent notification.
UNI-CHT-023	The Chat API SHALL support sending "displayed" notifications of 1 to 1 message received.	oauth_token={access-token} message id={message-id}	The message-id shall be the one received in the incoming message. This operation will be allowed only if the original message included a "displayed" notification request. If the confirmed (session aware) model is used it shall be possible to send the "displayed" notifications even if the chat session has been terminated
UNI-CHT-024	The Chat API SHALL support receiving messages notifications ["sent", "delivered" and "displayed"] for messages sent in group chat.		Message notifications SHALL be returned asynchronously via the notification channel except the "sent" notification. As stated in UNI-CHT-018 when "success" response is returned it SHALL be considered as the sent notification.
UNI-CHT-025	The Chat API SHALL support sending "displayed" notifications of group message received.	oauth_token={access- token} message id={message-id}	The message-id shall be the one received in the incoming message. This operation will be allowed only if the original message included a "displayed" notification request.

4.8 File Transfer UNI API requirements

4.8.1 Introduction (informative)

The following tables show the functional requirements for the file transfer API. A file could be sent to a single recipient or to multiple recipients within an active group chat if supported by the related RCS enabler. The file transfer API can also be used for RCS 5.1 location and VCard features by sending and receiving the location or VCard data as file content.

4.8.2 Originating side

Label	Description	Required parameters (not complete list)	Comment
UNI-FLT-001	The File Transfer API SHALL support initiating a file transfer to a single recipient or to a group of recipients within a group chat.	oauth_token={access-token} recipient={contactid} or chat_id={session_id group_chat_id} file-icon={reduced image} file-name={file name} file-size={size} file-type={type} file={file} url={url to the file} or BODY{image file}	Initiate a file transfer session with the selected recipient or re-use an active group chat session for file transfer to all group chat members. In case a group chat does not exist it is to be initiated by using UNI-CHT-002b or UNI-CHT-30. File transfer within a group chat is supported only if notified by the RCS enabler. A SIP INVITE request is sent to the remote party (i.e., the contact). A file transfer instance is created at the reception of indication that invite and initial message were delivered (SIP 180). The file could be sent either in the body of the request or via an URL to the actual file. Ref: [RCSR5.1] ch 3.5 File Transfer, ch 3.5.4.2 File Transfer in Group Chat, [RCSR5OMAIMEND] ch 10.1 File Transfer
UNI-FLT-002	The File Transfer API SHALL support cancelling a file transfer invitation by the originating side.	oauth_token={access-token}	Use case: An ongoing file transfer session is to be cancelled. Only the user who created the invitation can cancel it, and it is offered only before the file transfer is accepted or rejected. Ref: [RCSR5OMAIMEND] ch

			10.1 File Transfer
UNI-FLT-003	The File Transfer API SHALL support ending a file transfer session by the originating side.	oauth_token={access-token}	The selected resource (i.e., the file transfer session, is to be closed. A SIP BYE request for the selected session is sent to the remote party. Ref: [RCSR5OMAIMEND] ch 10.2 File Transfer Session Release
UNI-FLT-004	The File Transfer API SHALL support notifications about "File Transfer" (accepted, declined, cancelled, ended) to the originating side.		The final set of applicable notification types will be determined in the technical work phase. See "Common notification channel" for establishment of notification channel.
UNI-FLT-004b	The File Transfer API SHALL support indication of file transfer progress status, including indication of resumption		Use Case: Support of a progress bar in the Application UI. In case of file transfer resumption, the application informs the user of the resumption (i.e., anticipating longer transferring time). The gateway sends the application the progress status to the application at a specified interval. (i.e., every xx second or xx% of the file size). As the API gateway supports the file transfer resume operation (initiated by either sending or receiving client), the API gateway will notify the application of the resumption using a unique status code. The final set of applicable notification codes/types will be determined by OMA in its technical API

		work.	
		Ref: [RCS5.2] ch 3.5 File	
		Transfer, ch 3.5.3 High	
		Level Requirements	

4.8.3 Terminating side

Label	Description	Required parameters (not complete list)	Comment
UNI-FLT-005	The File Transfer API SHALL support notifications about file transfer invitation for 1-to-1 file transfer and file transfer within a group chat.	Information about the file transfer originator and in case of file transfer within group chat about the group chat.	Use case: The user is invited to a file transfer session. The file may be sent during a group chat to all chat users. In that case, a reference to the related group chat shall be provided. See "Common notification channel" for establishment of notification channel. Ref: [RCS5.2] ch 3.5 File Transfer, ch 3.5.4.2 File Transfer in Group Chat, [RCSR5OMAIMEND] ch 10.3 Client Receiving File Transfer Request Session Release
UNI-FLT-006	The File Transfer API SHALL support accepting a file transfer invitation by the terminating side.	oauth_token={access-token}	Use case: File transfer session is to be accepted. Ref: [RCSR5OMAIMEND] ch 10.3 Client Receiving File Transfer Request
UNI-FLT-007	The File Transfer API SHALL support declining a file transfer invitation by the terminating side.	oauth_token={access-token}	Use case: File transfer session is to be rejected. The SIP INVITE request is then rejected with a SIP 603 response. Ref: [RCSR5OMAIMEND] ch 10.3 Client Receiving File Transfer Request
UNI-FLT-008	The File Transfer API SHALL support ending a file transfer by the terminating side.	oauth_token={access-token}	Use case: File transfer session is to be closed. A SIP BYE request for the selected session is sent to the remote party. Ongoing file transfer can be cancelled only after the

			session is established. Ref: [RCSR5OMAIMEND] ch 10.1 File Transfer
UNI-FLT-009	The File Transfer API SHALL final state notifications about the MSRP transfer session ("success", "abort" and "error")to the terminating side.		The final set of applicable notification types will be determined in the technical work phase. See "Common notification channel" for establishment of notification channel.
UNI- FLT-010	The File Transfer API SHALL support notifications indicating that the file transfer content is available for download.	url={file url}	The gateway will send this notification to the client with an URL to download the image. The URL SHALL be ready to start downloading when the notification is sent. It is up to the implementation to decide whether this is sent when the first chunks of MSRP data are
			received and allow it to simultaneously receive data from the MSRP session and HTTP download or if it waits for the MSRP session to be completed and only allows the download to be started when the whole file has been received. In any case the notification SHALL be sent before the
UNI- FLT-011	The File Transfer API SHALL support indication of file transfer progress status, including indication of resumption.		final state notification is sent. Use Case: Support of a progress bar in the application UI. In case of file transfer resumption, the application informs the user of the resumption (i.e., anticipating longer transferring time). The gateway sends the
			application the progress status to the application at a specified interval (i.e., every xx second or xx% of the file size).

As the gateway supports the
file transfer resume operation
(initiated by either sending or
receiving client), it will notify
the application of the
resumption with a unique
status code. The final set of
applicable notification
codes/types will be
determined by OMA in its
technical API work.
Ref: [RCS5.2] ch 3.5 File
Transfer; ch 3.5.3 High Level
Requirements
Requirements

4.9 Call Control and Notification UNI API requirements

The Call Control and Notification UNI API requirements are based on OMA Parlay REST Third-Party Call Control and Call Notification APIs.

4.9.1 Call Functionality available to originating side

The operations listed below allow an application to manage a call session and to receive call progress notifications on behalf of the originating side (i.e., "calling participant", "A-Party").

Label	Description	Required parameters (not complete list)	Comment
UNI-CLL-001	The Call API(s) SHALL support initiating a call session with a called party.	oauth_token={access- token} recipient={contactid}	Use case: The user initiates a call between its own terminal and another user. Initiating a session results in all of the user's terminals being rung. The user answers on one of his terminals. After this, the call is set up to the intended recipient.
UNI-CLL-002	The Call API(s) SHALL support the cancellation of the call session initiation.	oauth_token={access-token}	Use case: The user interrupts call attempt.

4.9.2 Call functionality available to originating side and terminating side

The operations listed below allow an application to receive call progress notifications and to terminate a call session on behalf of the call participants ["calling participant" ("A-Party") as well as "called participant" ("B-Party")). The term "user" listed below therefore subsumes both "A-party" as well as "B-party".

Label	Description	Required parameters (not complete list)	Comment
UNI-CLL-003	The Call API(s) SHALL support notifications about "call attempt".		Use case: Application receives call invitation notification that a call session is being set up to the user's phone. See "Common notification channel" for establishment of notification channel.
UNI-CLL-004	The Call API(s) SHALL support notifications about "call accepted".		Use case: Application receives notification that the user's phone accepted the call. See "Common notification channel" for establishment of notification channel.
UNI-CLL-005	The Call API(s) SHALL support notifications about "busy".		Use case: Application receives notification that the user's phone is busy. See "Common notification channel" for establishment of notification channel.
UNI-CLL-006	The Call API(s) SHALL support notifications about "not reachable".		Use case: Application receives notification that the user's phone is disconnected. See "Common notification channel" for establishment of notification channel.
UNI-CLL-007	The Call API(s) SHALL support notifications about "no answer".		Use case: Application receives notification that the user's phone did not react to the call. See "Common notification channel" for establishment of notification channel.
UNI-CLL-008	The Call API(s) SHALL support notifications about "disconnected".		Use case: Application receives notification that the user's phone has ended the call. See "Common notification channel" for establishment of notification channel.
UNI-CLL-009	The Call API(s) SHALL support terminating a call session.	oauth_token={access- token}	Use case: The call session is terminated by the application rather than by one of the call

			participants on-hooking the phone.
UNI-CLL-010	VOID	VOID	VOID

4.9.3 Media Information

The operations listed below indicate how media is handled in a multimedia call.

Label	Description	Required parameters (not complete list)	Comment
UNI-CLL-011	The Call API SHALL allow indication of multiple media types; in particular, both audio and video.		Use case: The application may request media other than voice (e.g. video, text) in starting a multimedia telephony call. Ref: [IR94] ch 2.2.2 Call Establishment and Termination [IR.92] Annex B.2 Global Text Telephony
UNI-CLL-012	The Call API SHALL allow getting of current media status of a single call participant, or all the participants.		Use case: The application may request the current status of media other than voice (e.g. video, text) during an active multimedia telephony call either for a specific participant or all participants. The status includes information about the list of media types in the session, plus their direction.
UNI-CLL-013	VOID	VOID	VOID
UNI-CLL-014	VOID	VOID	VOID
UNI-CLL-015	VOID	VOID	VOID
UNI-CLL-016	VOID	VOID	VOID
UNI-CLL-017	The Call API SHALL allow control the media stream direction (i.e., unidirectional, bidirectional) for each media type at call setup.		Use Case: To comply with privacy requirements in certain regions, the application may request at call setup that the video stream in a video call be in either simplex or duplex mode. Ref: [IR94] ch 2.2.2 Call Establishment and Termination

4.10 WebRTC Signaling API requirements

This section defines the requirements for a WebRTC Signaling API.

The main intent of this API is to support web applications running in a web browser that make use of the WebRTC API [W3C_WebRTC], but it should also work with other media engines that are based on [RFC3264]. The WebRTC Signaling API provides a signalling mechanism for these applications to access a Voice or Video over IP service in the network, e.g. based on the IMS.

4.10.1 Call Functionality available to originating side

Label	Description	Required parameters	Comment
UNI-WRTCS- 001	The WebRTC Signaling API SHALL support initiating a VoIP call to a called party.	oauth_token={access- token} recipient={contactId E.164 number}	Depending on the operator policies and if it has deployed CS breakout, the destination may need to be a VoIP user.
		optional: service={"rcsipcall"} allow_video_upgrade={"yes" "no"} return {callId}	In case the rcsipcall service is set, a capability exchange may be needed in order to ensure that the remote peer also supports the rcsipcall service if break out is not allowed by the service provider or the service is not interworked with other IP services. (VoLTE for example) See [RCS5.2] ch 3.8 for more information. If no service is indicated, the generated INVITE to establish the VoIP call will not include
			the bevoicetag (just mmtel+audio). The API GW will return an error if the operation is not allowed by the service provider policies.
UNI-WRTCS- 002	The WebRTC Signaling API SHALL support initiating a Video over IP call to a called party.	oauth_token={access-token} recipient={contacted E.164} optional: service={"rcsipcall"}	In case the service is not interconnected with other IP services (e.g., VoLTE), a capability exchange may be needed in order to ensure that the remote peer also supports the rcsipcall service. See [RCS5.2] ch 3.9 for more information.

		return {callId}	
		(If no service is indicated, the generated INVITE to establish the VoIP call will not include the bevoicetag (just mmtel+audio+video).
			The API GW will return an error if the operation is not allowed by the service provider policies.
UNI-WRTCS- 003	The WebRTC Signaling API SHALL support the cancellation of Voice or Video over	oauth_token={access- token} callId={callId}	The cancellation of call setup is only possible while the call is not successfully established.
	IP call setup.	return {success/failed}	
UNI-WRTCS- 004	The WebRTC Signaling API SHALL support notification about the VoIP call setup state.	The notifications supported may at least be "busy", "not reachable", "no answer", "declined" and "accepted". If a VoIP call is accepted, the notification shall carry also the information regarding if it is possible to upgrade the VoIP call to a Video Call as specified by the termination side.	
UNI-WRTCS- 005	The WebRTC Signaling API SHALL support notification about the Video over IP call setup state.	The notifications supported may at least be "busy", "not reachable", "no answer", "declined" and "accepted".	The terminating user may have accepted the Video over IP call but decided to not send back video. This information will be available by the media negotiation supported by the media requirements in the section 4.10.4 "Media".

4.10.2 Call Functionality available to terminating side

Label	Description	Required parameters (not complete list)	Comment
UNI-WRTCS-006	The WebRTC Signaling API SHALL support notification about a new incoming VoIP call.	Information about the VoIP originator, service if present (i.e., "rcsipcall") and callId. The notification shall also carry the information regarding whether	

		it is possible to upgrade the VoIP call to a Video over IP call once it is set up.	
UNI-WRTCS-007	The WebRTC Signaling API SHALL support notification about a new Video over IP call.	Information about the VoIP originator, service if present (i.e. "rcsipcall") and callId.	
UNI-WRTCS-008	The WebRTC Signaling API SHALL support accepting a VoIP call by the terminating side.	oauth_token={access-token} callId={callId} allow_video_upgrade={"yes" "no"}	The terminating side will inform whether it supports the upgrade to video. This is done via notifying to the originating side.
UNI-WRTCS-009	The WebRTC Signaling API SHALL support rejecting a VoIP call by the terminating side.	oauth_token={access-token} callId={callId}	
UNI-WRTCS-010	The WebRTC Signaling API SHALL support accepting a Video over IP call by the terminating side.	oauth_token={access-token} callId={callId}	When accepting a Video over IP call, the user may accept it but decide to not send video back. This requirement will be supported by the media requirements in the section 4.10.4 "Media".
UNI-WRTCS-011	The WebRTC Signaling API SHALL support rejecting a Video over IP call by the terminating side.	oauth_token={access-token} callId={callId}	

4.10.3 Call Functionality available to originating side and terminating side

Label	Description	Required parameters (not complete list)	Comment
UNI-WRTCS- 012	The WebRTC Signaling API SHALL support terminating a VoIP or Video over IP call.	oauth_token={access- token} callId={callId}	
UNI-WRTCS- 013	The WebRTC Signaling API	oauth_token={access- token}	Only for VoIP calls which have been signalled to

	SHALL allow the application to request a VoIP call to be upgraded to a Video over IP call.	callid={callid}	support upgrade to a video call in the new call or accepted notification. If the upgrade is not allowed by the service provider or fails to be requested, an error will be returned to the application.
UNI-WRTCS- 014	The WebRTC Signaling API SHALL support notification of a request to upgrade a VoIP call to a Video over IP call.		
UNI-WRTCS- 015	The WebRTC Signaling API SHALL allow to accept or reject the upgrade of a VoIP call to a Video over IP call.	oauth_token={access- token} callId={callId} action={accept/reject} send_video = {true/false}	If the user accepts the upgrade, it will also be allowed to specify whether it wants to send back video or not. This requirement will be supported by the media requirements in the in the section 4.10.4 "Media".
UNI-WRTCS- 016	The WebRTC Signaling API SHALL support notification of the result of upgrading a VoIP call to a Video over IP call.	The notification shall carry also the information whether if the remote side accepting the video upgrade is sending video back or not.	The receiver user may have accepted the upgrade to a Video over IP call but decided to not send back video. This information will be available by the media negotiation supported by the media requirements in the in the section 4.10.4 "Media".
UNI-WRTCS- 017	The WebRTC Signaling API SHALL allow to downgrade a Video over IP call to a VoIP call	oauth_token={access- token} callId={callId}	The API GW will return an error if the operation is not allowed by the service provider policies.
UNI-WRTCS- 018	The WebRTC Signaling API SHALL support notification about a downgrade of a Video over IP call to a VoIP call.		

4.10.4 Media

Label	Description	Required parameters (not complete list)	Comment
UNI-WRTCS- 019	The WebRTC Signaling API SHALL support exchanging SDPs in a way that allows to be used by a media stack compatible with [RFC3264] and/or WebRTC [W3C_WebRTC].		When referring to WebRTC [W3C_WebRTC] enabled implementations, it is required to use extensions/additions to the mechanisms in [RFC 3264] as defined in [IETF-DRAFT-JSEP]

4.11 Video Share UNI API requirements

References for Video Share: GSMA IR.74 [IR74] as endorsed by RCS.

4.11.1 Video Share use cases (informative)

To clarify the requirements in the next sections, the intended basic use cases of the Video Share API are:

1. API Originated: Sharing a recorded or stored video file from application to client.

The application acts as an originating client in a Video Share session. For instance, a music television station offers its customers to browse a catalogue of music videos, and stream them to clients using a "click to play" interaction. The application uses a video file as the source of the video stream of the Video Share.

Figure 6 illustrates a schematic flow. For option 1, the file is included as the body of the API request to create the Video Share session. This ensures that the video file is available when the video share session is accepted. The method to upload the media file to the repository in option 2 is out of the scope.

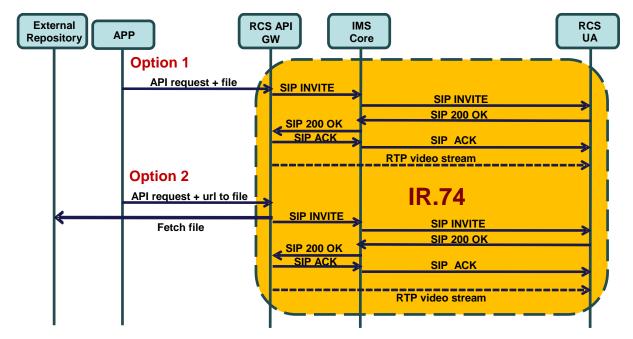


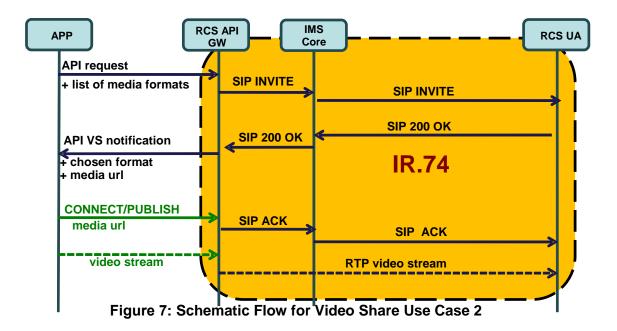
Figure 6: Schematic flow for Video Share Use Case 1

2. API Originated: Sharing real time video from application to client.

The application acts as an originating client in a Video Share session. For instance, the application streams video from a live video feed to clients.

The application creates a new Video Share session and announces to the API gateway which formats (i.e., transport protocol, codecs, etc.) it supports. The API gateway processes the list and selects one of the offered formats (i.e., transport protocol, codecs, etc.). The API gateway then makes a Video Share invitation to the IR.74 compliant client. When the client accepts the Video Share session, the API gateway sends a notification to the application using the notification channel indicating the chosen format and the media URL and/or access parameters, to which the application shall subsequently send the media.

The API will provide an open and extensible mechanism to signal the media formats (i.e., transport protocol, codecs, etc.), but the specification of the media protocols and connection/play mechanisms are out of the scope of this API specification (marked in green in Figure 7).



3. API terminated: Sharing video from client to application

The application acts as a terminating client in a Video Share session. For instance, it could allow a user to watch in real time, from a web browser, the video that was shared. Another example would be an application that records the shared video for later use.

A summarized interaction would be as follows: The Video Share session is started by an IR.74 compliant handset. The API gateway receives the IR.74 invitation and notifies the application about it indicating a list of formats (i.e., transport protocol, codecs, etc...) in which the media can be made available.

The application searches the list for the most suitable format according to the platform/software it is running and then accepts the Video Share session indicating the chosen format. In the response to this acceptance request, the gateway will return the URL and/or any other access parameters which the client needs to access the media.

The API will provide an open and extensible signalling mechanism for codecs, formats, transports, etc., however, the specification of the media protocols and connection/play mechanisms are out of the scope of this API specification (marked in green in Figure 8).

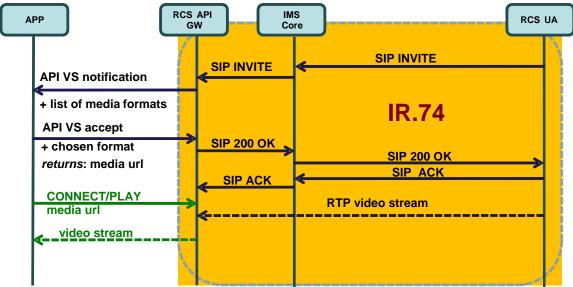


Figure 8: Schematic Flow for Video Share Use Case 3

More complicated use cases can be built based on these basic scenarios. Also note that IR.74 compliant clients can support these three use cases with no changes.

4.11.2 Video Share functionalities available to originating side

Label	Description	Required parameters	Comment
UNI-VSH-001	The Video Share API SHALL support initiating a Video Share session using	oauth_token={access- token}	See use case 2 for more details about this requirement.
	a video file.	recipient={contactid} or call={callObjectID}	Arguments need to contain at least either a reference to an existing call or a recipient. When the Video Share is
		formats={list of media formats}	established with the call ID, the API gateway will link the "initiate Video Share" request to the ongoing call.
			Video Share object instance is created and returned immediately to accommodate cancelling before alerting.
			The video file could be sent either in the body of the request (option 1) or via an URL to the media file (option 2). The application shall send the list of formats (i.e., transport protocol, codecs, etc.) that it supports.

UNI-VSH-001b	The Video Share API SHALL support	oauth_token={access-token}	See use case 2 for more details about this requirement.
	initiating a Video Share session using real time video feed.	recipient={contactid} or call={callObjectID} formats={list of media formats}	Arguments need to contain at least either a reference to an existing call or a recipient. When the Video Share is established with the call ID, the API gateway will link the "initiate Video Share" request to the ongoing call. Video Share object instance is created and returned immediately to accommodate cancelling before alerting. The application shall send the list of formats (i.e., transport protocol, codecs, etc.) that it supports.
UNI-VSH-002	VOID	VOID	VOID
UNI-VSH-003	VOID	VOID	VOID
UNI-VSH-004	The Video Share API SHALL support cancelling a Video Share by the originating side.	oauth_token={access- token}	Use case: Application on originating side interrupts Video Share attempt. Only the user who created the invitation can cancel it, and it is offered only before the file transfer is accepted or rejected.
UNI-VSH-005	The Video Share API SHALL support notifications about Video Share ("alerting", "accepted", "ended", "declined", "failed")	If "accepted" the notification can include the following information: Choosen media format Media Url.	The final set of applicable notification types will be determined in the technical work phase. See "Common notification channel" for establishment of notification channel. If the video share session was initiated using a live video feed as indicated in the UNI-VSH-002 requirement, the APIs shall include the chosen format and media URL to which the application shall send the media in the "accepted" notification. See use case 2 for more details.

UNI-VSH-006	The Video Share API	oauth_token={access-	Use case: Application on	l
	SHALL support	token}	originating side stops Video	l
	ending Video Share		Share.	l
	by the originating		A SIP BYE is sent to the remote	l
	side.		end.	l

4.11.3 Video Share functionality available to terminating side

Label	Description	Required parameters	Comment
UNI-VSH-007	The Video Share API SHALL support receiving a Video Share invitation.	Inviting contact or Reference to an ongoing call List of media formats	See use case 3 for more details on this requirement. The API gateway receives the Video Share session invitation, and notifies the application about it indicating a list of formats (i.e., transport protocol, codecs, etc.) in which the media can be made available.
UNI-VSH-008	VOID	VOID	VOID
UNI-VSH-009	The Video Share API SHALL support accepting a Video Share by the terminating side.	oauth_token={access-token} format={format} returns: media_url={media_url} parameters={param1,}	When the user accepts the Video Share session invitation, the application will search the list for the most suitable format according to the platform/software it is running and indicate the chosen format in the acceptance request. In the response to this acceptance request, the gateway will return the URL and/or any other access parameters which the client needs to access the media.
UNI-VSH-009b	The Video Share API SHALL support rejecting a Video Share by the terminating side.	oauth_token={access- token}	
UNI-VSH-010	The Video Share API SHALL support ending a Video Share by the terminating side.	oauth_token={access- token}	Use case: Application on terminating side ends Video Share. Triggers sending a BYE to the originating side.
UNI-VSH-011	The Video Share API SHALL support		The final set of applicable notification types will be

notifications about	determined in the technical
"Video Share"	work phase.
("ended", "cancelled", "failed") to the terminating side.	See "Common notification channel" for establishment of a notification channel.

4.12 Image Share UNI API requirements

References for Image Share: GSMA IR.79 [IR79] as endorsed by RCS.

4.12.1 Image Share use cases (informative)

To clarify the requirements in the next sections, the intended basic use cases of the Image Share API are:

1. API Originated: Sharing a file from application to client.

The Image Share session is started by the application using the API. The application uses an image file as the source of the Image Share transfer. The image file can be either included in the initial API call or retrieved from an external repository. Method to upload the image file to the repository is outside of the scope of this document.

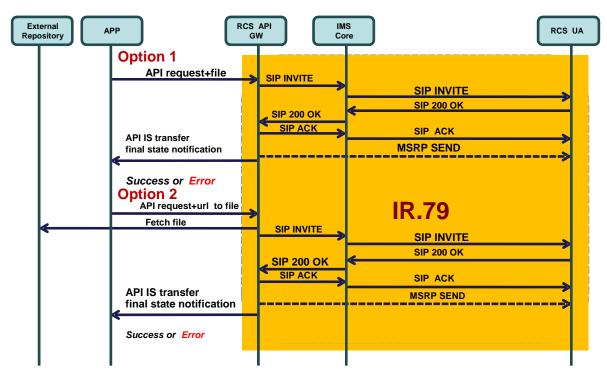


Figure 9: Schematic flow for Image Share Use Case 1

2. API Terminated: Sharing a file from application to client.

The Image Share session is started by an IR.79 compliant client. The API gateway receives the IR.79 invitation, and notifies the application. If the application accepts the invitation, the IS will be established between the API gateway and the UA. When the Image Share session is correctly established, the application will be notified and given a URL in which the file can be downloaded.

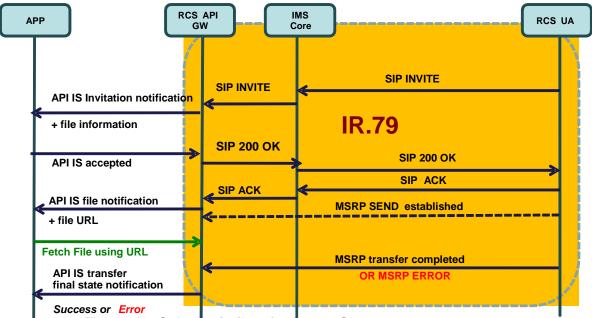


Figure 10: Schematic flow for Image Share use case 2

4.12.2 Image Share functionality available to originating side

Label	Description	Required parameters (not complete list)	Comment
UNI-ISH-001	The Image Share API SHALL support initiating a Image Share to a user.	oauth_token={access-token} recipient={contactid} call={callObjectID} url={url to the image file} or BODY{image file}	Use case: Application on originating side initiates Image Share. Arguments need to contain at least either a reference to an existing call (callObjectId) for [IR79] Image Share or a Recipient for Image Share without call (i.e., using OMA IM File Transfer). The image file could be sent either in the body of the request (option 1) or sent via an URL to the image file
UNI-ISH-002	VOID	VOID	(option 2) VOID
UNI-ISH-002	VOID	VOID	VOID
UNI-ISH-004	The Image Share API SHALL support cancelling an Image Share by the originating side.	oauth_token={access- token}	Use case: Application on originating side interrupts Image Share attempt. It is offered only before the session is accepted.

UNI-ISH-005	The Image Share API SHALL support notifications about Image Share ("alerting", "accepted", "ended", "declined", "failed")		The final set of applicable notification types will be determined in the technical work phase. See "Common notification channel" for establishment of notification channel.
UNI-ISH-006	The Image Share API SHALL support ending Image Share by the originating side.	oauth_token={access-token}	Use case: The application on originating side stops Image Share. A SIP BYE is sent to the remote end.

4.12.3 Image Share functionality available to terminating side

Label	Description	Required parameters (not complete list)	Comment
UNI-ISH-007	The Image Share API SHALL support receiving an Image Share invitation.	Inviting contact Reference to an ongoing call (for IR.79)	Use case: The application on the terminating side receives an Image Share invitation. See "Common notification channel" for establishment of notification channel.
UNI-ISH-008	VOID	VOID	VOID
UNI-ISH-009	The Image Share API SHALL support accepting or rejecting an Image Share by the terminating side.	oauth_token={access-token}	Use case: The application on the terminating side accepts an Image Share session. This triggers sending a SIP 200 (if accepted) or a suitable rejection cause (if declined) to the originating side.
UNI-ISH-010	The Image Share API SHALL support ending an Image Share by the terminating side.	oauth_token={access-token}	Use case: The application on terminating side ends an Image Share session. This triggers sending BYE to the originating side.
UNI-ISH-011	The Image Share API SHALL support final state notifications about the Image Share MSRP transfer session ("success", "abort" and "error").		The final set of applicable notification types will be determined in the technical work phase. See "Common notification channel" for establishment of notification channel.
UNI-ISH-012	The Image Share API SHALL support notifications indicating that	url={img url}	The gateway will send this notification to the client with URL to download the image.

the image share content is	
available for download	The server which the URL is pointed to SHALL be ready to start downloading when the notification is sent. It is up to the implementation to decide if this is sent when the first chunks of MSRP data are received and allow to simultaneously receiving of data from the MSRP session and HTTP downloading; or if it waits for the MSRP session to be completed and only allow the download to be started only when the whole file has been received.
	In any case the notification SHALL be sent before the final state notification is sent.

4.12.4 Capability Query UNI API requirements

Refer to section 4.5.3 (Services capabilities).

4.13 Location Pull

The Location PULL API provides a RESTful interface allowing an RCS application to query the location of an RCS user's mobile devices, which are connected to a mobile operator network, using network based positioning method.

The Location Pull API should be agnostic to the underlying location based service technology (i.e., SUPL or control plane) used in the location query.

The Location PULL API requirement herein is based on the UNI specification of RCS 5.0; therefore, additional parameters or information available from the OMA Terminal Location API are outside the scope of this specification.

References: [RCS5.2] Section 3.10.1.2 Geolocation PULL feature

Label	Description	Required parameters (not complete list)	Comment
UNI-LPU-001	The location PULL API SHALL support the request to pull the geolocation coordinate (x,y) of a target mobile device registered in cellular network.	oauth_token={access-token} contact={contactId} requested_accuracy={requested-accuracy}	If the positioning attempt is successful, Longitude and Latitude will be provided as the (x,y) coordinate of the geographic position. The application may optionally use other available contactID attribute (ACR) to request pulling the

The Location PULL	location of a given contact
API	in the address book.
SHALL support the request of positioning accuracy in meters.	The requested accuracy of the positioning result is expressed in meters.
	Typically, a request for higher positioning accuracy may take longer to retrieve than a request for coarse accuracy.

4.14 RCS Personal Network Blacklists basic operations

Personal Network Blacklists (PNB) are used to block incoming/outgoing service flow received/initiated by specified senders or recipients. Three RCS services are concerned: Messaging, 1-to-1 Chat and File transfer. PNB functionality (incl lists) are defined in [RCS5.2] chapter 2.15 -- "Personal Network Blacklists (PNB)".

It should be noted that this API is reserved for "Trusted" Applications as it exposes user identities and their management.

The trusted status of applications is managed by the service provider

Label	Description	Required parameters (not complete list)	Comment
UNI-PNB-001	The Network PNB API SHALL support retrieval of PNB contacts.	oauth_token={access- token} list={}	The target list of the request is empty or one or more of the six PNB lists: rcs_pnb_chat_blockedusers,
			rcs_pnb_standalone_blockedusers, rcs_pnb_standalone_blockedusers, rcs_pnb_outchat_blockedusers, rcs_pnb_outft_blockedusers, rcs_pnb_outstandalone_blockedus ers
			If no PNB list is provided, it means all six PNB lists are requested.
			The answer amounts to retrieval of the set of contacts in the list. A contact identity can be a MSISDN or a SIP URL.
UNI-PNB-002	The Network PNB API SHALL support update of PNB list (i.e, addition of a new contact as well	oauth_token={access- token} action={add,delete} list={} contact={}	Add new contact(s) (i.e., MSISDN or SIP URL) to a PNB list(s) or delete existing contact(s) (i.e., MSISDN or SIP URL) from PNB list(s) The target list of the request is

	as deletion of an existing contact		empty or one or more of the six PNB lists:
	from a particular PNB list (s))		rcs_pnb_chat_blockedusers, rcs_pnb_ft_blockedusers, rcs_pnb_standalone_blockedusers, rcs_pnb_outchat_blockedusers, rcs_pnb_outft_blockedusers, rcs_pnb_outstandalone_blockedus ers If no PNB list is provided, it means all six PNB lists.
UNI-PNB-003	The Network PNB API SHALL support delivery of notifications when updates to the PNB lists are done	list={listid} contact={contactid}	

4.15 RCS Network Message Storage UNI API requirements

The Network Message Storage (NMS) is a repository for all message/files exchanges for a RCS user. It is also used to synchronize the conversation history to all devices of a RCS user. The RCS Network Message Storage is based on OMA CPM Message Storage [OMACPM-MS] specification.

The NMS APIs provide the ability for an application to retrieve a RCS user's conversation histories stored in the network and only exposed to "Trusted" applications.

The trusted status of applications is managed by the service provider. It is understood that the {access-token} in the oauth_token parameter uniquely identifies the RCS user for whom these operations are invoked.

Note that in the requirements below, in those cases when folders and messages are modeled as REST resources, their ID will be a complete URL which will contain the information stated in the requirements below.

Label	Description	Required parameters (not complete list)	Comment
UNI-NMS-001	The NMS API SHALL support retrieval of folders contained in the root folder	oauth_token={access- token} returns: folders={foldernames,}	Returns all folder names under the root folder, or "empty" if no folder exists.
UNI-NMS-002	The NMS API SHALL support retrieval of information (including all sub-	oauth_token={access- token} folder={foldername} optional search criteria in	Returns all information (including sub-folders, messages, transferred files and objects) stored under this specific folder, or "empty" if no information exists.

	folders, messages, transferred files, objects etc.). Search criteria may be combined and applied based on: a specific folder; date/time window; sender; recipient; or key word.	request: start_datetime={UTC datetime} end_datetime={UTC datetime} sender_address={parame ter} recipient_address={para meter} key_word={parameter} returns: info={foldernames object UIDs}	Folders are returned as folder names, while messages, transferred files, and other objects are returned as objectUID values, with the format: " <foldername>/<uid>". The end_datetime must be greater or equal to the start_datetime UTC time value. The key_word parameter could be free-text or a "regular expression" that allows more accurate control of how the search is applied.</uid></foldername>
UNI-NMS-003	The NMS API SHALL support retrieval of a specific message(s) with message UID(s)	oauth_token={access- token} Message_UID={UID,}	If there is metadata associated with the retrieved message, it should be returned with the message.
UNI-NMS-004	The NMS API SHALL support changing message status (flags) of a specific message(s) with message UID(s)	oauth_token={access-token} Message_UID={UID,} Message_status={UID flags,)	The returned information is a list of tuples consisting of the message UID and corresponding flags. The flags are defined in IETF RFC 3501

Annex A RCS API Authentication and Authorisation – Use Cases

A.1 Overview

Use case examples and flows for detailing requirements regarding:

- Application Registration (Developer)
- Application Usage (End-User)
- Application Authentication
- User Authorisation
- Application Authentication control

Using MSISDN for user authentication and OAuth for application authorisation

Type of application: network-side web application, illustrated with two variant, both of them following the OAuth Authorisation Code flow.

(A) Generic Web App, aggregating RCS (and other) resources

- The developer creates and deploys an RCS Set Tagline web app on e.g. his web site (in practice, the Web App would offer more RCS primitives than just "Set Tagline")
- The end-user has an account on an RCS Set Tagline web app
- The end-user accesses to the RCS Set Tagline web app from any browser

(B) "App on Facebook"

- The developer creates and hosts an RCS Set Tagline App on e.g. his web site
- Facebook imports and publishes the RCS Set Tagline App as a "Facebook App"
- The end-user has an account on Facebook
- The end-user accesses (the App on) Facebook from any browser

A.1.1 Application registration – Developer view

A.1.1.1 (A) General

- The developer has developed an RCS Set Tagline Web App, offering to RCS users the ability to set their RCS tagline from a Web browser,
- The developer has established a developer-account with operator-x (as in example).
- The developer may also have a RCS subscription at the operator that may be linked to the developer account (optional).
- The developer registers the application in the operator's portal.
- Provided information: Application Name, Description.

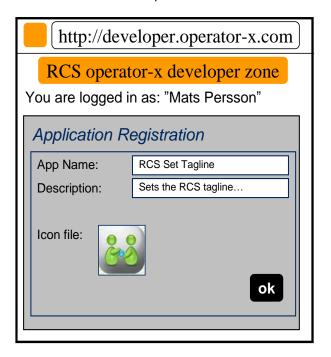


Figure 11: Generic Web App – Developer application registration panel

- The portal generates unique Application credentials (Client Identifier, Shared Secret) to be used to identify and authenticate the application when used.
- The portal also provides the endpoint URLs specific to the operator's Authorisation Server (end-user authorisation endpoint and token endpoint).
- The application is then deployed in the target environment (e.g., developer's website or Facebook).
- Application credentials and endpoint URLs are stored as per operator with whom the developer has registered the application.
- The developer has to undergo the above registration procedure with all operators with whom the developer wants to engage the application.

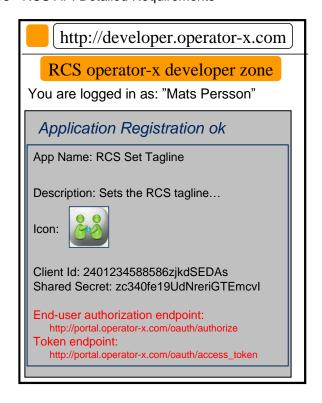


Figure 12: Generic Web App – Application registration by developer completed

A.1.1.2 (B) Additional step in case of Facebook variant

- The developer wants to publish their "RCS Set Tag Line" web app as an "App on Facebook".
- The developer logs in to their Facebook account.
- The developer provides in the Facebook registration form information such as the "Canvas Callback URL", pointing the "start" resource of his web app that is hosted on his web site.

Note: Facebook will assign to this app some OAuth 2.0 credentials; however they are used only when the web app calls Facebook APIs (i.e., access to photos, wall, etc.). Not to be confused with the OAuth credentials used by the web app to call RCS APIs).

See http://developers.facebook.com/docs/quides/canvas/



Figure 13: Facebook App – Developer application registration panel

A.1.2 Application authorisation – User view

A.1.2.1 Application discovery - (A): Generic Web App variant

- An RCS user has discovered the "RCS Set Tagline" web app on the web.
- The process of discovery is out of scope. For example, it could be accomplished through an "RCS Application Store" portal setup by the Service Provider.
- The user may have to create an account on this app portal to use the application (not in scope of RCS).
- The user must authorize the application to access to his RCS resources on his account and indicate his/her (RCS) Service Provider
- The latter for the application to select the right operator portal to connect to (if supporting multiple operators)
- When pressing the "send" button, the user's browser is re-directed to the user's operator portal.
- The endpoint URL to the operator portal was obtained from app registration.
- In the authorisation request, the application provides Application ID, target RCS resources (scope), and Redirect URI.



Figure 14: Generic Web App - End user application management panel

A.1.2.2 Application discovery - (B): Facebook variant

- A (Facebook) user has discovered the "RCS Set Tagline" application.
- Following app selection in Facebook, the user must authorize the application to Set Tag Line on his account, and indicate his/her (RCS) Service Provider.
- The latter for the application to select the right operator portal to connect to (if supporting multiple operators).
- When pressing "send" button, the user's browser is re-directed to the user's operator portal.
- Endpoint URL to the operator portal was obtained from app registration.
- In the authorisation request, the application provides Application ID, target RCS resources (scope), and Redirect URI.



Figure 15: Facebook App – End user application management panel

A.1.2.3 User Authentication (informative)

- User authentication is out of the scope of RCS API requirements. The following information is an example included for completeness.
- At the user's home operator portal, the user has to log in providing their user credentials.
- If the user has no password, the portal can offer the possibility to create one.
- If the user has no RCS/operator account, the portal can offer the possibility to create one.

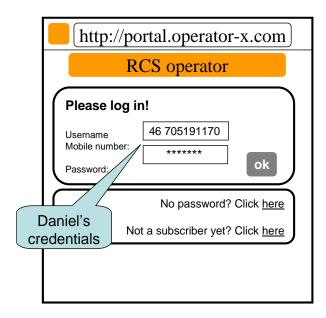


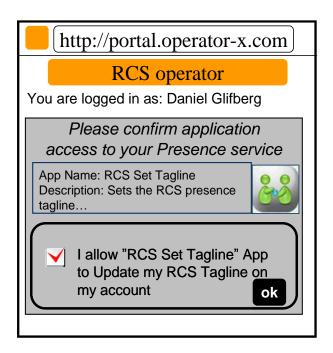
Figure 16: Generic Web App – End user application management entry panel

A.1.2.4 Application authorisation - (B): Facebook variant

- When logged in, the user is requested to grant the application access (i.e., authorize the application to access) the requested resource (e.g. my Location, SMS or Presence).
- This Authorisation Dialog is constructed from client_id and scope values supplied in the Authorisation Request previously sent to operator portal.
- The client_id, which identifies the application, was obtained from this operator in the previous application registration.
- The scope value(s), which identify a set of access permissions on resource(s), are typically found by the developer in API documentation and coded in the app.
- The Authorisation Dialog may be tailored according to the end-user's preferred language and device/browser type.
- After granting access, the user is redirected back to the original page, passing an authorisation code to the app.
- The portal/GW stores the binding between user identity, scope, authorisation code and application credentials.
- The web app can authenticate to the portal/GW to obtain an access token from the authorisation code.
- The application authorisation can also be for example time-limited or [to be standardized] based on usage (number of requests), etc.

Non-confidential

When expired, the user must again authorize the application to use the requested resource.



Authorization Dialog

Figure 17: Generic Web App - End user application authorisation

- The application is now authorized to access to the resource of the user's RCS account.
- The RCS presence tagline can now be published from this app via the Presence enabler of the user's RCS Service Provider.
- The user can be charged for the request according to his Service Provider's policy (e.g. status updates through the API are included in his RCS subscription).



Figure 18: Facebook App - End user application authorisation completed

Non-confidential

Note: Generic Web App variant is similar.

A.1.2.5 Application Authorisation - (C): Native Application on SMS-capable Device

In the case of Native application, the return of the Authorisation Code from the user agent (browser) to the application may not be possible depending on the characteristics of the application and device OS. To overcome this issue it is possible to deliver the Authorisation Code directly to the application via a binary SMS, provided that the device is SMS-capable. Alternatively other Push technologies can also be used (e.g., OMA connectionless Push over SMS, SIP Push).

The mechanism to be used in this case only differs only from the OAuth "Authorisation Code flow" used in the Facebook App and Generic Web App cases at the Authorisation Response step. In this case, the Authorisation Server does not redirect the User Agent to the OAuth Client in order to provide the Authorisation Code but instead it provides the code directly to the OAuth Client by sending it in a binary-SMS to the device aimed at a previously agreedupon port.

It is for further study at the technical specification phase the means by which the application and the Authorisation Server agree on the delivery of the Authorisation Code via binary-SMS and the specific port where the binary SMS is to be delivered. This can be done at the application registration phase or otherwise indicated at the Authorisation Request.

This mechanism is valid for applications residing in non-RCS devices as well as in RCS devices. However, in the latter case it is valid only for applications installed in the RCS primary device.

The following figure depicts the Authorisation mechanism for Native applications described above.

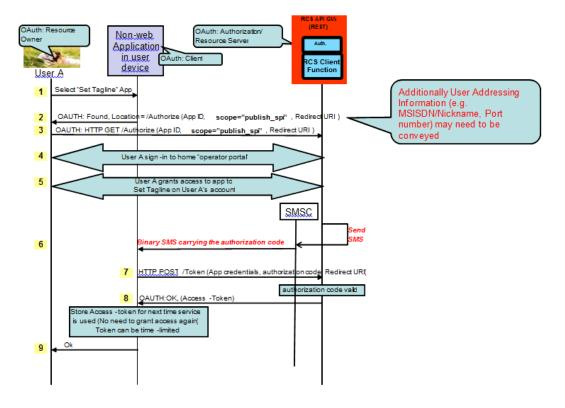


Figure 19 Application Authorisation – Native Application on SMS Capable Device

A.1.3 Application usage – User view

- The (Facebook) user can now use the "RCS Set Tagline" application.
- As the application now has a valid authorisation (connected to the user's RCS Service Provider), the user will no longer be asked to authorize the application to Set Tagline on his account.
- The user is not required to select his Service Provider again.
- The application has been authorised access to the user's RCS tagline resource.
- The new RCS presence tagline is now published via the Presence enabler of the user's RCS Service Provider.
- The user can be charged for the request according to his Service Provider's policy (e.g. status updates through the API are included in his RCS subscription).





Figure 20: Facebook App - End user application flow

A.1.4 Application authorisation control – User view

- The user is managing which applications they have been granted access to.
- The user can log on to their operator portal and get a list of applications they have been granted access to, which resource is granted for each app, and the possibility to revoke the access for an application.



Figure 21: End user application authorisation panel

Annex B **Document Management**

B.1 Document History

Version	Date	Brief Description of Change	Approval Authority	Editor / Company
1.0	29 April 2014	PRD edition prepared from RCS API requirements document version 2.4, incorporating the changes approved in GSG#12 and subsequent reviews, and GSMA quality review comments	RCC TF	Jose M Recio Solaiemes

B.1.1 Other Information

Туре	Description
Document owner	Rich Communication Suite Programme
Editor/company	Jose M Recio / Solaiemes

It is our intention to provide a quality product for your use. If you find any errors or omissions, please contact us with your comments. You may notify us at prd@gsma.com

Your comments or suggestions & questions are always welcome.