

Nick Lane, chief messaging officer



#### **About Mobilesquared**

We are the **world leaders** in messaging intelligence.



We wrote the book on business messaging intelligence. Literally.


In 2010, our 'Conversational Advertising' report was the first ever produced on the emerging business messaging sector.

We've been shaping the conversation around messaging ever since.

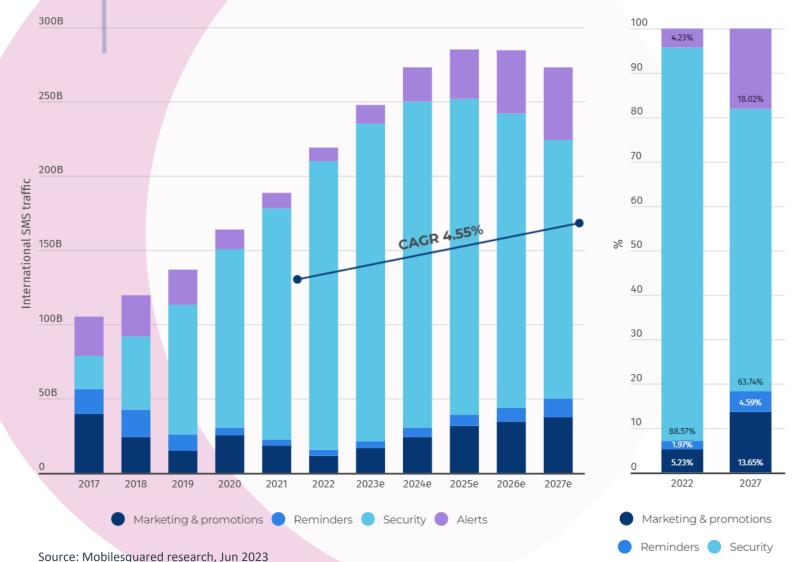
Our story in 160 characters...

Launched 2007. Wrote the first ever report on conversational messaging 2010. Launched the Messageverse 2021. Now world #1 in business messaging intelligence.

#### **Clients include**





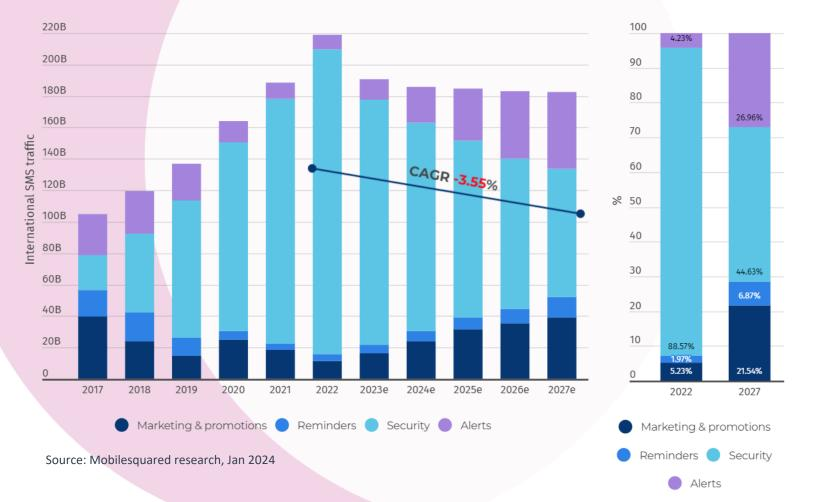


#### The rise of the SMS One-Time-Password

- OTP SMS traffic peaked in 2022, and had been projected (as of June 2023) to enjoy a steady decline as brands sought alternative channels and means to deliver mission-critical communications.
- OTP share of total international traffic to drop from 88.57% to 63.74% by 2027.
- International A2P SMS traffic projected to peak in 2025.
- CAGR 2022-2027 of 4.55%

#### Mobilesquared

## The fall of the SMS One-Time-Password\*

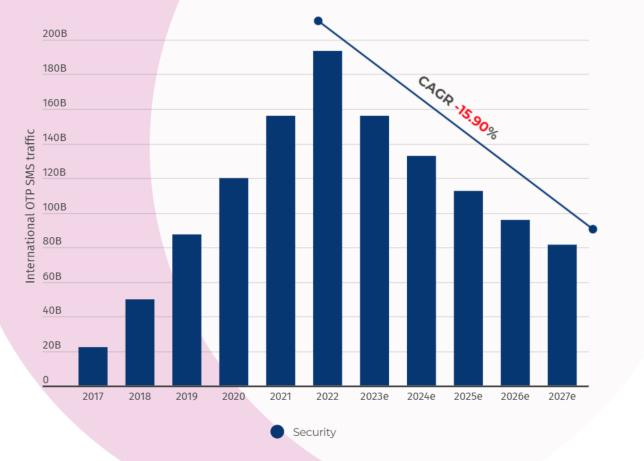


- OTP SMS traffic peaked in 2022, and now projected (as of Jan 2024) to fall sharply as brands seek alternative channels and means to deliver mission-critical communications.
- OTP share of total international traffic to drop from 88.57% to 44.63% by 2027.
- International A2P SMS traffic peaked in 2022.

• CAGR 2022-2027 of -3.55%



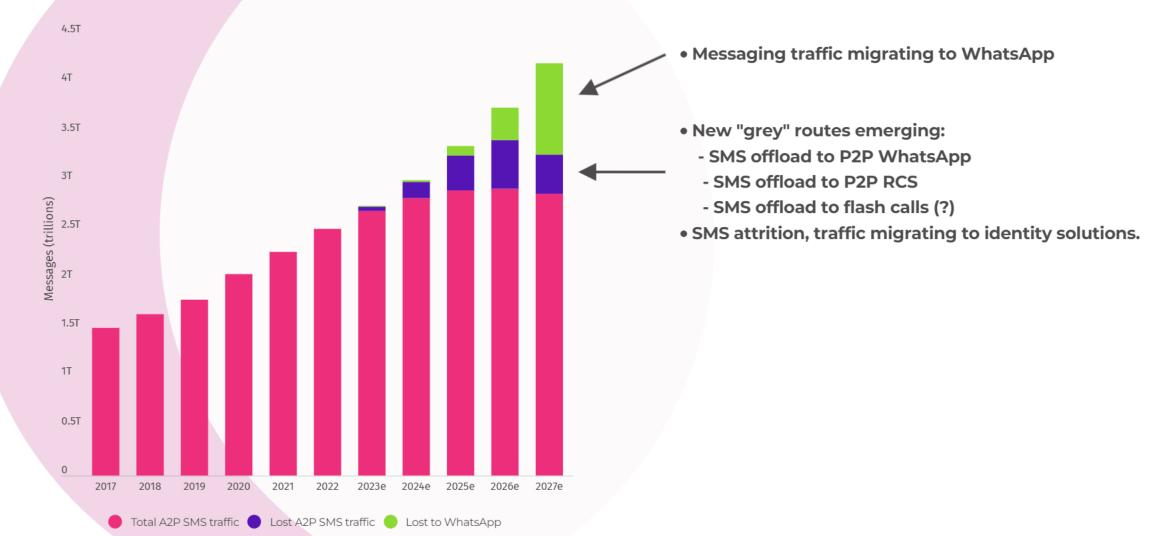
## The fall of the One-Time-Password\*



- From an OTP SMS traffic peak in 2022, the total number of SMS OTP sent will drop by 102 billion by 2027.
- Based on the average cost per international A2P SMS (\$0.07076), that is a revenue drop of \$7.23 billion.
- CAGR 2022-2027 of -15.90%



Source: Mobilesquared research, Jan 2024

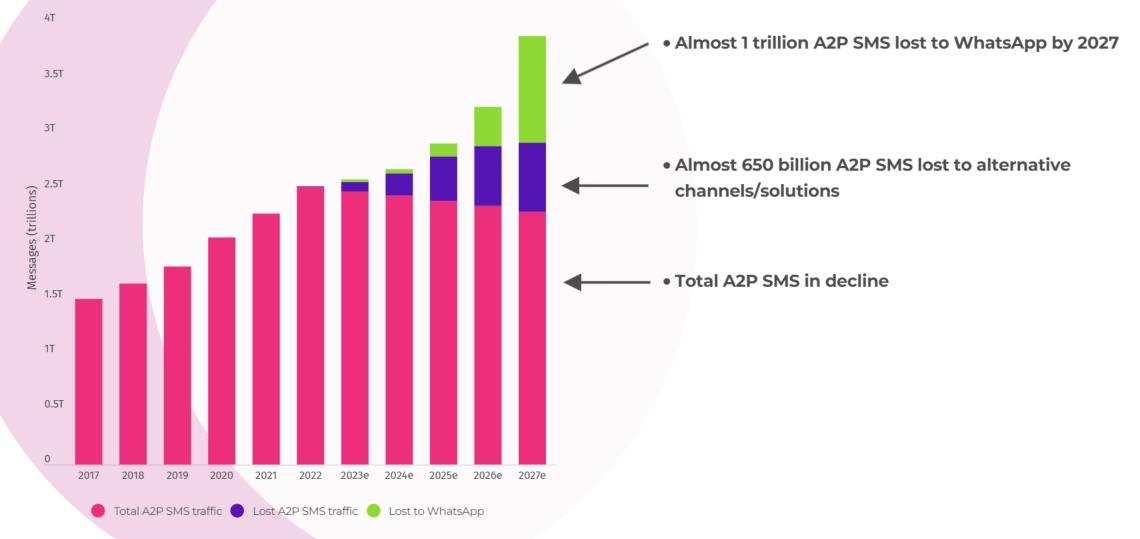


## Lost A2P SMS traffic, June 2023 outlook



Source: Mobilesquared research, Jun 2023

## Lost A2P SMS traffic, revised 2023 outlook\*





# Markets in decline, June 2023 outlook

4 markets experiencing decline in international traffic by end 2023



Source: Mobilesquared research, Jun 2023

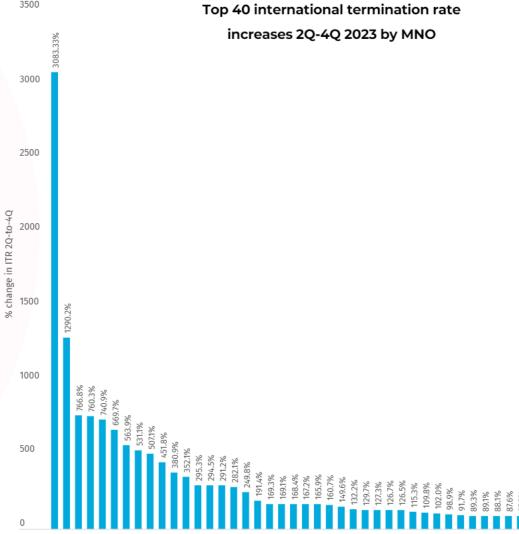
# Markets in decline, revised outlook\*

199 markets experienced decline in international traffic by end 2023



## The root of the problem; pricing

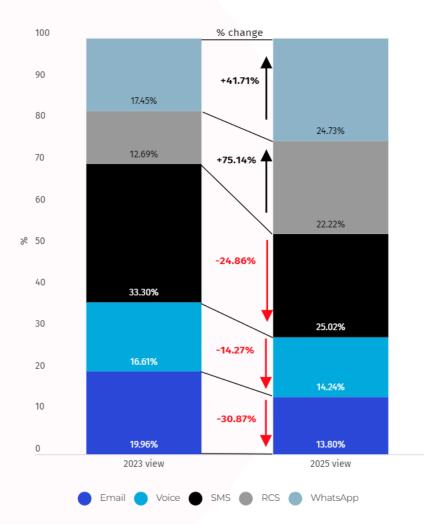
Top 40 international termination rates by market 3500 Azerbaijan Tajikistan Russia Madagascar Indonesia Libya Uzbekistan Sri Lanka Afghanistan Syria Palestine Iraq Pakistan Lebanon Kyrgyzstan Bangladesh Myanmar Bhutan Kuwait Ecuador Algeria Comoros Tunisia Senegal Malawi Bermuda Nigeria Iran Belarus Jordan Breakdown of 4Q ITR % breakdown of 4Q Sudan ITRs by market by market Kazakhstan Nepal <\$0.02999 50 25% 500 Rwanda \$0.03-\$0.099 99 49.5% Zambia Ethiopia \$0.10-\$0.1999 46 23% Egypt > \$0.20 5 2.5% Belize Oman 0 Yemen 0.02 0.04 0.06 0.08 0.10 0.12 0.14 0.16 0.18 0.20 0.22 0.24 0.26 0



O Mobilesquared

Source: Mobilesquared research, Jan 2024

#### It then comes down to trust







# nick@mobilesquared.co.uk

