
West Africa

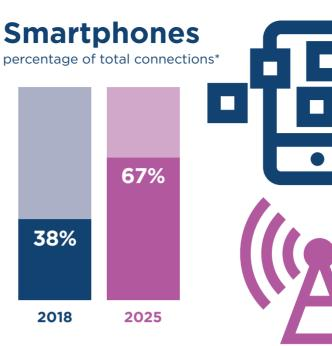
ш

.....

CAGR 2018-25

Unique mobile subscribers 2018 185m PENETRATION RATE 54% CAGR 2018-25 4.2% 48m2025





*Excluding licensed cellular IoT

Mobile industry contribution to GDP

Public funding

to public funding (before regulatory

2018

SIM connections

Excluding cellular IoT

2018

28n

PENETRATION RATE

(% of population)

2025

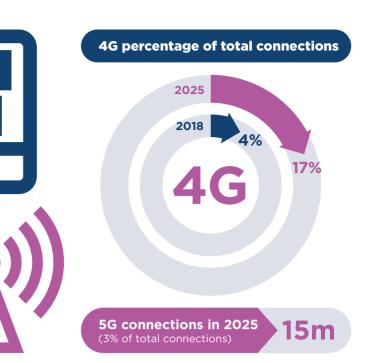
442m

96%

Operator revenues and investment

2018 **\$17bn** 2025

> Operator capex of \$8.5 billion for the period 2019-2020



\$52bn 2018 8.7% of GDP 9.5% \$68bn 2023

Employment 2018 lobs formally supported by the mobile ecosystem

Plus 800,000 informal jobs