

Mobile Money API Specification 1.2.0 International Transfers

Document Summary	
Official Document Number, Document Title and Version Number	Mobile Money API Specification 1.2.0 – International Transfers
Official Document Type	Non-binding Permanent Reference Document
Change Request Security Classification	Non-confidential

© GSMA © 2021. The GSM Association ("Association") makes no representation, warranty or undertaking (express or implied) with respect to and does not accept any responsibility for, and disclaims liability for the accuracy or completeness or timeliness of the information contained in this document. The information contained in this document may be subject to change without prior notice. This document has been classified according to the GSMA Document Confidentiality Policy. GSMA meetings are conducted in full compliance with the GSMA Antitrust Policy.

Document History

Document Version	API Release Version	Date	Brief Description of Change	Editor / Company
0.1	1.2.0- beta	Aug 2020	 Initial draft of document 	GSMA
0.2	1.2.0	Sep 2020	 Implemented RFC 2020-3, RFC 2020-10, RFC 2020-13, RFC 2020- 16, RFC 2020-17, RFC 2020-18 	GSMA

Other Information

Туре	Description
Document Owner	Mobile Money API Working Group
Editor / Company	GSMA

Table of Contents

1	Intro	duction	5
	1.1	Intended Audience	5
2	API B	Endpoints	6
	2.1	Transactions API	7
	2.1.1	Transaction UML Class Diagram	7
	2.1.2	Transaction Object Definition	7
	2.2	Reversals API	11
	2.2.1	Reversal UML Class Diagram	11
	2.2.2	Reversal Object Definition	11
	2.3	Accounts APIs	14
	2.3.1	Identifying an FSP Account	14
	2.4	Account Transactions API	14
	2.4.1	Account Transaction UML Class Diagram	15
	2.5	Account Balances API	16
	2.5.1	Account Balance UML Class Diagram	16
	2.5.2	Account Balance Object Definition	16
	2.6	Quotations API	18
	2.6.1	Quotation UML Class Diagram	18
	2.6.2	Quotation Object Definition	18
3	Supp	porting Objects	21
	3.1	International Transfer Information Object	21
	3.2	KYC Information Object	22
	3.3	Name Object	23
	3.4	Id Document Object	23
	3.5	Address Object	24
	3.6	Account Identifier Object	24
	3.7	Quote Object	25
	3.8	Metadata Object	26
	3.9	Custom Data Object	26
	3.10	Fees Object	26
	3.11	Requesting Organisation Object	27
4	Enur	nerations	28
	4.1	ISO Currency Codes	28
	4.2	Transaction Types	28
	4.3	ID Types	28
	4.4	Account Identifiers	29
	4.5	ISO Country Codes	30
	4.6	Delivery Method Types	30
5	API S	Sequence Diagrams	32
	5.1	International Transfer via Hub	32
	5.2	Bilateral International Transfer	32
	5.3	International Transfer Failure	33

5.4	International Transfer Reversal	33
5.5	Obtain an FSP Balance	34
5.6	Retrieve Transactions for an FSP	34
5.7	Check for Service Availability	34
5.8	Retrieve a Missing API Response	35

1 Introduction

The purpose of this document is to specify the endpoints, fields, objects, and enumerations for International Transfer Mobile Money APIs, which are a subset of the <u>GSMA Mobile</u> <u>Money API Specification</u>. The International Transfer Mobile Money APIs allow financial service providers to perform cross-border mobile money transfers, including remittances.

For further reading, please refer to the following documents:

- **Mobile Money API Introduction**. Introduces the use and benefits of the Mobile Money API. Also provides a glossary of terms used by the Mobile Money API specifications.
- **Mobile Money API Fundamentals**. Specifies the design principles, behaviours, and error handling of the Mobile Money API.
- **Mobile Money API Master Specification**. Documents all Mobile Money API endpoints, fields, objects, and enumerations.

All documentation can be found on the GSMA Mobile Money API Developer Portal.

This document contains the following sections:

- API Endpoints
- Supporting Objects
- Enumerations
- API Sequence Diagrams

1.1 Intended Audience

Audience	Usage	Role
FSP - Mobile Money	 To understand how to implement the Mobile Money API to receive International transfers from other FSPs. 	API Provider
Providers	• To understand how to implement the Mobile Money API to send international transfers to other FSPs.	API Consumer
FSP – International Remittance	 To understand how to implement the Mobile Money API to receive international remittances from Mobile Money Providers. 	API Provider
Organisations	 To understand how to implement the Mobile Money API to send international remittances to Mobile Money Providers. 	API Consumer
International Transfer Hubs	To understand how to implement the Mobile Money APIs to receive international transfers from FSPs.	API Provider
	 To understand how to implement the Mobile Money APIs to send international transfers to FSPs 	API Consumer

2 API Endpoints

API endpoint fields are described in this specification as follows:

- The field name.
- The field type.
- **Description** of the field.
- **Optionality** of the field, i.e. whether the field must be supplied. Optionality is identified as per follows:
 - \rightarrow Request optionality
 - ← Response optionality
 - O Field is optional
 - M Field is mandatory
 - C Field is conditional

NA Field does not need to be supplied. If supplied, it will be ignored.

- **Reference** where the field is an array and/or is defined by another object.
- **Validation** applied to the field, including enumeration, field length and use of regular expressions to validate format.

Please note that string fields have a default maximum length of 256 characters unless specified otherwise.

2.1 Transactions API

International Transfers can be created and viewed using transactions APIs.

The following paths are permitted:

Operation	Path	Description
Create	POST /transactions/type/{transactiontype}	To be used for transaction creation when the provider's API Gateway requires that the transaction <i>type</i> be identified in the URL.
View	GET /transactions/{transactionReference}	To view a transaction.
Update	PATCH /transactions/{transactionReference}	To update the <i>transactionStatus</i> of a transaction.

2.1.1 Transaction UML Class Diagram

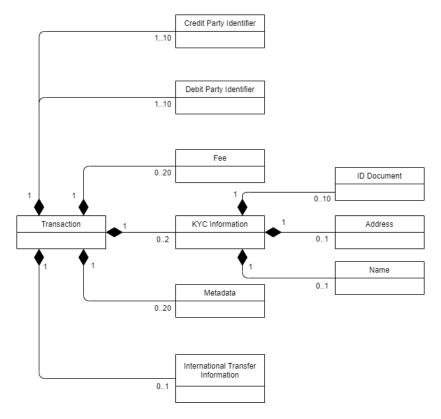


Figure 2-1 Transaction UML Class Diagram

2.1.2 Transaction Object Definition

Name	Туре	Description		Reference	Validation
transactionRef erence	string	Unique reference for the transaction. This is returned in the response by API provider.	→NA ←M		
requestingOrg anisationTrans actionReferen ce	string	A reference provided by the requesting organisation that is to be associated with the transaction.	→0 ←0		
originalTransa ctionReferenc e	string	For reversals and refunds, this field indicates the transaction which is the subject of the reversal.	→0 ←0		
creditParty	array	A series of key/value pairs that enable the credit party to be identified. Keys include MSISDN and Wallet Identifier.	→C ←C	Account Identifiers	creditParty must be supplied if debitParty is omitted. If debitParty is supplied, then creditParty is optional.
debitParty	array	A collection of key/value pairs that enable the debit party to be identified. Keys include MSISDN and Wallet Identifier.	→c ←c	Account Identifiers	debitParty must be supplied if creditParty is omitted. If creditParty is supplied, then debitParty is optional.
type	string	The harmonised Transaction Type (not required if passed in the URL).	→м ←м		Enumeration = <u>Transaction Types</u>
subType	string	A non-harmonised sub-classification of the type of transaction. Values are not fixed, and usage will vary according to Provider.	→0 ←0		
transactionStat us	string	Indicates the status of the transaction as stored by the API provider.	→NA ←M		
amount	string	The transaction amount.	→M ←M		Please refer to API Fundamentals document for

Non-confidential

					amount validation rules.
currency	string	Currency of the transaction amount.	→M ←M		Enumeration = <u>ISO</u> <u>Currency Codes</u>
descriptionTex t	string	Free format text description of the transaction provided by the client. This can be provided as a reference for the receiver on a notification SMS and on an account statement.	→0 ←0		
fees	array	Allows the passing and/or returning of all fees pertaining to the transaction.	→0 ←0	Fees Object	
geoCode	string	Indicates the geographic location from where the transaction was initiated.	→0 ←0		
internationalTr ansferInformati on	object	A collection of fields detailing information specifically used for international transfers.	→0 ←0	International Transfer Information	
oneTimeCode	string	A one-time code that can be supplied in the request or can be generated in the response depending upon the use case. An <u>authorisation</u> <u>code</u> can be supplied in this field for requests that have been pre-authorised.	→0 ←0		
recipientKyc	object	A collection of fields detailing the KYC of the transaction recipient.	→0 ←0	KYC Information	
senderKyc	object	A collection of fields detailing the KYC of the transaction sender.	→0 ←0	KYC Information	
requestingOrg anisation	object	The originating organisation of the request.	→0 ←0	Requesting Organisation	
servicingIdentit y	string	The field is used to identify the servicing identity for	→0 ←0		

		transactions, e.g. till, POS ID, assistant ID.			
transactionRec eipt	string	Transaction receipt number as notified to the parties. This may differ from the Transaction Reference.	→NA ←O		
creationDate	date-time	Date and time when the transaction was created by the API Provider.	→NA ←O		
modificationDa te	date-time	Date and time when the transaction was modified by the API Provider.	→NA ←O		
requestDate	date-time	The date and time of the transaction request as supplied by the client.	→0 ←0		
customData	string	A collection of key/value pairs that can be used for provider specific fields.	→0 ←0	Custom Data Object	
metadata	array	A collection of key/value pairs. These can be used to populate additional properties that describe administrative information regarding the transaction.	→0 ←0	<u>Metadata</u>	

2.2 Reversals API

The Reversals API is used to reverse an international transfer. The originating transaction reference must be provided in the path in order to identify the payment to be reversed. For a partial reversal, the amount needs to be supplied.

For viewing and updating reversals, the <u>Transactions API</u> should be used. For performing a reversal without the original transaction reference, use the <u>Transactions API</u>.

The supported path is POST /transactions/{originalTransactionReference}/reversals.

2.2.1 Reversal UML Class Diagram

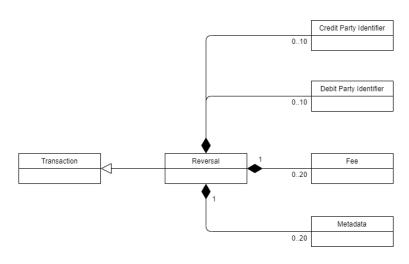


Figure 2-2 Reversal UML Class Diagram

2.2.2 Reversal Object Definition

Reversal Object						
Name	Туре	Description		Reference	Validation	
transaction Reference	string	Unique reference for the transaction. This is returned in the response by API provider.	→NA ←M			
requesting Organisatio nTransactio nReference	string	A reference provided by the requesting organisation that is to be associated with the transaction.	→0 ←0			
originalTran sactionRefe rence	string	For reversals and refunds, this field indicates the transaction which is	→NA ←M			

		the subject of the reversal.			
creditParty	array	A series of key/value pairs that enable the credit party to be identified. Keys include MSISDN and Wallet Identifier.	→0 ←0	Account Identifiers	
debitParty	array	A collection of key/value pairs that enable the debit party to be identified. Keys include MSISDN and Wallet Identifier.	→0 ←0	Account Identifiers	
type	string	The harmonised Transaction Type.	→M ←M		Enumeration = <u>Transaction Types</u> Note that only Reversals and Refunds (adjustments) are supported.
subType	string	A non-harmonised sub-classification of the type of transaction. Values are not fixed, and usage will vary according to Provider.	→0 ←0		
transaction Status	string	Indicates the status of the transaction as stored by the API provider.	→NA ←M		
amount	string	The transaction Amount.	→0 ←0		Please refer to API Fundamentals document for amount validation rules.
currency	string	Currency of the transaction amount.	→0 ←0		Enumeration = <u>ISO</u> <u>Currency Codes.</u>
description Text	string	Free format text description of the transaction provided by the client. This can be provided as a reference for the receiver on a notification SMS and on an account statement.	→0 ←0		
fees	array	Allows the passing and/or returning of all fees pertaining to the transaction.	→0 ←0	Fees Object	

	1	1			1
geoCode	string	Indicates the geographic location	→0		
		from where the transaction was initiated.	€0		
requesting Organisatio n	object	The originating organisation of the request.	→0 ←0	<u>Requestin</u> g <u>Organisati</u> on	
servicingId entity	string	The field is used to identify the servicing identity for transactions, e.g. till, POS ID, assistant ID.	→0 ←0		
transaction Receipt	string	Transaction receipt number as notified to the parties. This may differ from the Transaction Reference.	→NA ←O		
creationDat e	date-time	Date and time when the transaction was created by the API Provider.	→NA ←O		
modificatio nDate	date-time	Date and time when the transaction was modified by the API Provider.	→NA ←O		
requestDat e	date-time	The date and time of the transaction request as supplied by the client.	→0 ←0		
customDat a	string	A collection of key/value pairs that can be used for provider specific fields.	→0 ←0	<u>Custom</u> <u>Data</u> <u>Object</u>	
metadata	array	A collection of key/value pairs. These can be used to populate additional properties that describe administrative information regarding the transaction.	→0 ←0	<u>Metadata</u>	

2.3 Accounts APIs

Using account APIs, a sending FSP can:

- View transfers for their account.
- View their account balance.

2.3.1 Identifying an FSP Account

Two methods are provided for identifying an FSP account, the single identifier method, and the multiple identifiers method.

2.3.1.1 Single Identifier Method

In the scenario where one identifier suffices to uniquely identify an account, the following path is to be used: /accounts/{identifierType}/{identifier}.

2.3.1.2 Multiple Identifiers Method

Where a single identifier is not sufficient to identify an account, the following path is to be used:

/accounts/{accountIdentifier1}@{value1}\${accountIdentifier2}@{value2}\${accountIdentifier3} @{value3}.

The path uses a '\$' delimiter to separate each identifier, up to a limit of three account identifiers. Each key/value is delimited by '@'.

The list of permitted account identifiers supported by the Mobile Money API can be found in the <u>Account Identifiers</u> section.

2.4 Account Transactions API

An FSP should use this API to return a list of payments against their account. One of the following paths can be used:

GET /accounts/{identifierType}/{identifier}/transactions - single identifier method

or GET /accounts/{Account Identifiers}/transactions - multiple identifiers method

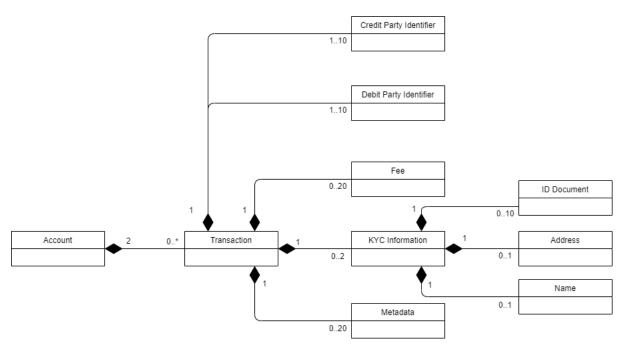
To filter the number of records returned, the following query strings can be used:

Parameter	Туре	Format	Description
limit	integer	N/A	Supports pagination. If this is not supplied, then the server will apply a limit of 50 records returned for each request.
offset	integer	N/A	Supports pagination. This value will indicate the cursor position from where to retrieve the set of records. For example, a limit of 50 and offset of 10 will return records 11 to 60.

fromDateTime	string	date-time	Indicates the minimum creationDate for which records should be returned.
toDateTime	string	date-time	Indicates the maximum creationDate for which records should be returned.
transactionStatus	string	N/A	Indicates the status of the transactions to be returned.
transactionType	string	N/A	Indicates the <u>type</u> of the transactions to be returned.

- Note 1: For a harmonised behavior, API Providers should make sure that the transactions are returned in descending date created order.
- Note 2: HTTP response headers are returned with each response indicating the total number of records available (X-Records-Available-Count) and total number of records returned (X-Records-Returned-Count).

2.4.1 Account Transaction UML Class Diagram





2.5 Account Balances API

Using the Account Balances API, an FSP can check their balance. Permitted paths are:

GET /accounts/{identifierType}/{identifier}/balance - single identifier method

or GET /accounts/{Account Identifiers}/balance - multiple identifiers method

A 'self' version is also available where the calling API client is the international transfer FSP account holder. Path for the 'self' version is */accounts/balance*.

2.5.1 Account Balance UML Class Diagram



Figure 2-4 Account Balance UML Class Diagram

2.5.2 Account Balance Object Definition

	Balance Object								
Name	Туре	Description		Reference	Validation				
accountSt atus	string	Indicates a harmonised representation of the account state. This will be shown as 'available' or 'unavailable'. A state of 'unavailable' means that the account is in a state that does not allow posting of transactions. Unregistered indicates that although not available, a transaction created with the account identifier(s) will result in an unregistered voucher creation.	→NA ←O		Enumeration = available, unavailable, unregistered				
currentBal ance	string	The current outstanding balance on the account.	→NA ←O		Please refer to API Fundamentals document for amount validation rules.				
available Balance	string	Indicates the balance that is able to be debited for an account. This balance is only provided on some API provider systems.	→NA ←O		Please refer to API Fundamentals document for amount validation rules.				
reservedB alance	string	Indicates the portion of the balance that is reserved, i.e. intended to be debited. This balance is only provided on some API provider systems.	→NA ←O		Please refer to API Fundamentals document for amount validation rules.				

Non-confidential

unCleare dBalance	string	Indicates the sum of uncleared funds in an account, i.e. those that are awaiting a credit confirmation.	→NA ←O	Please refer to API Fundamentals document for amount validation rules.
currency	string	Currency for all returned balances.	→NA ←O	Enumeration = <u>ISO Currency</u> <u>Codes</u>

2.6 Quotations API

The quotations APIs are used by the sending FSP to obtain an international transfer quotation from the receiving FSP. The generated quotation can include any fees that will be levied and will include the forex rate.

Where a sending FSP is connecting via a hub, the hub can generate and return a quotation containing multiple quotes for multiple potential receiving FSPs.

The following paths are permitted:

- Creation of a quotation: POST /quotations
- View a quotation: GET /quotations/{Quotation Reference}

2.6.1 Quotation UML Class Diagram

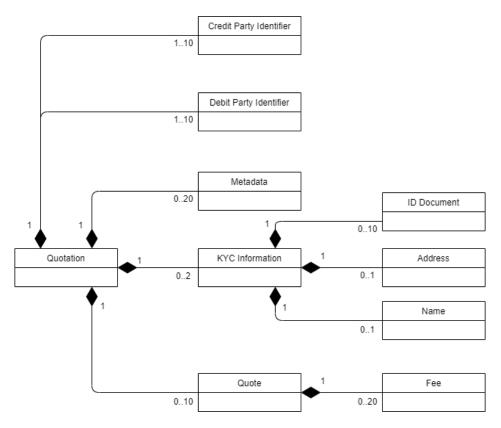


Figure 2-5 Quotation UML Class Diagram

2.6.2 Quotation Object Definition

Quotation Object Definition					
Name	Туре	Description		Reference	Validation

quotationReferen ce	string	Unique reference for the quotation as provided by the API Provider.	→NA ←M		
creditParty	array	A series of key/value pairs that enable the credit party to be identified. Keys include MSISDN and Wallet Identifier.	→M ←M	Account Identifier	
debitParty	array	A collection of key/value pairs that enable the debit party to be identified. Keys include MSISDN and Wallet Identifier.	→M ←M	Account Identifier	
type	string	The transaction type that the quotation has been requested for.	→0 ←0		Enumeration = <u>Transaction</u> <u>Types</u>
subtype	string	The transaction sub- type that the quotation has been requested for.	→0 ←0		
quotationStatus	string	Indicates the creation state of the quotation.	→NA ←O		Enumeration = pending, rejected, completed
requestAmount	string	Requested Quotation amount.	→M ←M		Please refer to API Fundamentals document for amount validation rules.
requestCurrency	string	Currency of the requested quotation amount.	→M ←M		Enumeration = ISO Currency Codes
availableDelivery Method	string	Delivery Method that is possible for the intended recipient.	→NA ←O		Enumeration = <u>Delivery</u> <u>Method</u>
chosenDeliveryM ethod	string	The delivery method chosen by the sending end user as the specific delivery method to be used in the quotes received.	→0 ←0		Enumeration = <u>Delivery</u> <u>Method</u>
originCountry	string	The originating country of the quotation request, i.e. the country where the request was initiated.	→0 ←0		
receivingCountry	String	Destination country of the quotation request, i.e. the country that the sender wishes to send to.	→0 ←0		

	1	1		
quotes	array	A collection of quotes. A quote can be received from a single receiving financial service provider or from multiple providers.	→NA ←O	Quotes
recipientKyc	object	A collection of fields detailing the KYC of the transaction Recipient, typically used for International Transfers.	→0 ←0	KYC Information
senderKyc	object	A collection of fields detailing the KYC of the transaction Sender, typically used for International Transfers.	→0 ←0	KYC Information
recipientBlocking Reason	string	The reason for blocking the quotation, based on AML checks on the recipient.	→NA ←O	
senderBlockingR eason	string	The reason for blocking the quotation, based on AML checks on the sender.	→NA ←O	
requestingOrgani sation	object	The originating organisation of the request.	→0 ←0	Requesting Organisatio n
sendingServicePr oviderCountry	string	The country of the sending service provider that holds the account of the sender.	→0 ←0	
creationDate	date-time	Date and time when the quotation was created by the API Provider.	→NA ←O	
modificationDate	date-time	Date and time when the quotation was modified by the API Provider.	→NA ←O	
requestDate	date-time	The date and time of the quotation request as supplied by the client.	→0 ←0	
customData	string	A collection of key/value pairs that can be used for provider specific fields.	→0 ←0	Custom Data Object
metadata	array	A collection of key/value pairs. These can be used to populate additional properties that describe administrative information regarding the quotation.	→0 ←0	<u>Metadata</u>

3 Supporting Objects

3.1 International Transfer Information Object

The International Transfer Information object contains details that are specific to international money transfers.

	Interna	tional Transfer Inforn	nation	Object	
Name	Туре	Description		Reference	Validation
quotationRefere nce	string	Reference for the quotation that was provided to the sender. (refer to <u>Quotations</u> API for more information).	→0 ←0		
quoteld	string	The specific quote associated with the quotation (refer to <u>Quotes</u> object for more information).	→0 ←0		
originCountry	String	The originating country of the transaction, i.e. the country where the transaction was initiated.	→M ←M		Enumerati on = <u>ISO</u> <u>Country</u> <u>Codes</u>
deliveryMethod	string	The recipient delivery method as chosen by the sender.	→0 ←0		Enumerati on = <u>Delivery</u> <u>Method</u> <u>Types</u>
receivingCountr y	string	Destination country of the international transfer.	→0 ←0		
relationshipSen der	string	Indicates the relationship (if any) between the sender and the receiver.	→0 ←0		
recipientBlockin gReason	string	The reason for blocking the transaction, based on AML checks on the recipient.	→NA ←O		
senderBlocking Reason	string	The reason for blocking the transaction, based on AML checks on the sender.	→NA ←O		
remittancePurpo se	string	field providing a description of the reason for the international transfer.	→0 ←0		
sendingService ProviderCountr y	string	The country of the sending service provider that holds the account of the sender.	→0 ←0		

3.2 KYC Information Object

KYC refers to 'Know your Customer'. The KYC object contains a number of fields that enable the identity of subject to be verified. KYC is typically provided for international transfers for the sending identity and the receiving identity. There are no mandatory KYC object fields.

	KYC Information Object							
Name	Туре	Description		Reference	Validation			
birthCountry	string	The country of birth of the KYC subject.	→0 ←0		Enumeration = <u>ISO Country</u> <u>Codes</u>			
dateOfBirth	date	Birth date of the KYC subject.	→0 ←0					
contactPhon e	string	Contact phone number (mobile or landline) of the KYC subject.	→0 ←0		Must contain between 6 and 15 consecutive digits			
					First character can contain a '+' or digit			
					Can contain spaces.			
emailAddres	string	Email address of the KYC	→0					
S		subject.	← 0					
employerNa	string	string Employer name of the KYC subject.	→o					
me			← 0					
gender	string	Gender of the KYC Object.	→0 ←0		Length=1, Enumeration = (m)ale, (f)emale, (u)nspecified			
idDocument	array	An array of fields	→0	Id Document				
		containing the forms of identification that are associated with the subject.	€O					
nationality	string	Nationality of the KYC	→o		Enumeration =			
		subject.	€0		ISO Country Codes			
postalAddres	object	A collection of fields that	→o	Address				
S		details the postal address of the KYC subject.	←0					
occupation	string	Occupation of the KYC	→o					
		subject.	← 0					
subjectName	object	Refers to the name fields	→o	<u>Name</u>				
		for the KYC subject.	← 0					

3.3 Name Object

The name object identifies the name details for the subject identity.

	Name Object							
Name	Туре	Description		Reference	Validation			
title	string	The given title of the KYC subject, e.g. Mr, Mrs, Dr.	→0 ←0					
firstName	string	First name (also referred to as	<u>+0</u>					
		given name) of the KYC subject.	€0					
middleName	string	Middle Name of the KYC subject.	→0					
		300/001.	(0					
lastName	ne string	Surname (also referred to as	→0					
		last or family name) of the KYC subject.	€0					
fullName	string	The full name of the KYC	→0					
		subject.	← 0					
nativeName	string	The full name expressed as in	→ 0					
		the native language.	6→					

3.4 Id Document Object

As part of KYC information, identification documentation is normally required. The Id Document Object enables documents pertaining to a subject's identity to be described.

	Id Document Object							
Name	Туре	Description		Referen ce	Validation			
idType	string	Indicates the type of identification for the KYC subject, e.g. passport, driving licence etc	→м ←м		Enumeration = <u>ID</u> <u>Types</u>			
idNumber	string	Reference pertaining to the type of identification for the KYC subject.	→0 ←0					
issueDate	date	Date of issue for the identification document.	→0 ←0					
expiryDate	date	Date of expiry for the identification document.	→0 ←0					
issuer	string	Indicates the organisation/government entity that issued the ID document.	→0 ←0					
issuerPlace	string	Place of issue for the identification type.	→0					

			← 0	
issuerCountr	string	Country where the identification	→0	Enumeration =
У		type was issued.	€0	ISO Country Codes
otherIdDesc	string	Where an ID Type of 'otherid' is	→0	
ription		specified, a description of the type of identification can be provided in this field.	€0	

3.5 Address Object

The address object holds the postal address of the subject. Due to variability of address information in a number of mobile money markets, only country is mandatory.

	Address Object					
Name	Туре	Description		Reference	Validation	
addressLine1	string	First line of the address.	→0			
			← 0			
addressLine2	string	Second line of the address.	→0			
			← 0			
addressLine3	string	Third line of the address.	→0			
			← 0			
city	string	City/Town.	→o			
			← 0			
stateProvince	string	State or Province.	→0			
			← 0			
postalCode	string	Postal Code.	→0			
			← 0			
country	string	Country.	→м		Enumeration =	
			←M		ISO Country Codes	

3.6 Account Identifier Object

The Account Identifier object enables one or multiple identifiers to be provided to enable the recipient system to resolve the account/party.

Account Identifier Object					
Name	Туре	Description		Reference	Validation
key	string	Provides the account identifier type.	→м ←М		Enumeration = <u>Account</u> <u>Identifiers</u>

value	string	Provides the account identifier type value.	→м ←м		
-------	--------	---	----------	--	--

3.7 Quote Object

Quotations can consist of multiple quotes. The fields for a quote are defined in the object.

		Quote Object			
Name	Туре	Description		Referen ce	Validation
quoteld	string	The unique ID for this quote.	→N A ←M		
receivingAmou nt	string	The total amount as it will be received by the receiving end user.	→N A ←M		Please refer to API Fundamentals document for amount validation rules.
receivingCurre ncy	string	The currency of the quote.	→N A ←M		Enumeration = ISO Currency Codes
sendingAmount	string	Requested quotation amount as supplied by the sender.	→N A ←M		Please refer to API Fundamentals document for amount validation rules.
sendingCurren cy	string	Currency of the requested quotation amount.	→N A ←M		Enumeration = ISO Currency Codes
deliveryMethod	string	The delivery method that is applicable to the quotation.	→N A ←O		Enumeration = Delivery Method
fees	array	Returns all fees that are applicable to the quote.	→N A ←O	Fees Object	
fxRate	string	The conversion rate applicable between the sending and the receiving currency for the requested transaction.	→N A ←O		Please refer to API Fundamentals document for amount validation rules. Note 10 decimal places supported.
quoteExpiryTim e	date-time	The timestamp when the quote will expire.	→N A		

			<i>←</i> 0	
receivingServic eProvider	string	The name of the receiving service provider, i.e. the provider that the quote is associated with.	→N A ←O	

3.8 Metadata Object

The metadata object allows fields to be specified to convey administrative information regarding the associated resource in the form of key/value pairs. Additional fields should only be used where no suitable defined field match can be found. The number of key/value pairs is limited to 20.

	Metadata Object					
Name	Туре	Description		Reference	Validation	
key	string	Identifies the type of additional fields.	→M ←M			
value	string	Identifies the value of the additional field.	→M ←M			

3.9 Custom Data Object

The custom data object allows additional fields to be specified for the associated resource in the form of key/value pairs. Additional fields should only be used where no suitable defined field match can be found. The number of key/value pairs is limited to 20.

	Custom Data Object					
Name	Туре	Description		Reference	Validation	
key	string	Identifies the type of additional	→M			
		fields.	←M			
value	string	Identifies the value of the	→м			
		additional field.	←M			

3.10 Fees Object

An object that enables fees that are differentiated by type to be provided and/or returned.

Fees Object						
Name	Туре	Description		Referen ce	Validation	
feeType	string	Defines the type of fee.	→м			

			←M	
feeAmount	string	Defines the amount of the fee.	→ м ←м	Please refer to API Fundamentals document for amount validation rules.
feeCurrency	string	Defines the currency for the given fee.	→M ←M	Enumeration = <u>ISO Currency</u> <u>Codes</u>

3.11 Requesting Organisation Object

An object that details the originating organisation of the request.

Requesting Organisation Object					
Name	Туре	Description		Referen ce	Validation
requestingOr ganisationId entifierType	string	Identifies the identifier type of the requesting organisation.	→M ←M		'swiftbic', 'lei', 'organisationid'
requestingOr ganisationId entifier	string	Contains the requesting organisation identifier.	→M ←M		

4 Enumerations

4.1 ISO Currency Codes

The three-character alphabetic code for currency as defined by ISO 4217 is to be used for all currency fields. The full list of codes is maintained by Swiss Interbank Clearing on behalf of the International Organisation for Standardisation. This list can be obtained via the following website - http://www.currency-iso.org/en/home/tables/table-a1.html.

4.2 Transaction Types

A transaction type is used to classify the nature of a transaction.

Code	Description
inttransfer	Transfer of funds to a recipient in another country, either directly to/from a mobile wallet or via an international money transfer provider.
reversal	Reversal of a prior transaction to return funds to the payer.

4.3 ID Types

The ID Types enumeration contains accepted identification types. Due to the wide international variation in accepted types of identification, a catch-all type of 'otherid' is included.

ID Туре	Description
passport	Payment of bill from a business for goods and/or services.
nationalregistration	National Registration Number.
othered	Catch-all for IDs not on the list.
drivinglicence	Driving Licence Number.
socialsecurity	Social Security Number.
alienregistration	Alien Registration ID.
nationalidcard	National Identity Card.
employer	Employers Identification.
taxid	Tax Identification Number.
seniorcitizenscard	Senior Citizens ID Card.
marriagecertificate	Marriage Certificate.
birthcertificate	Birth Certificate.
healthcard	Health Card.
votersid	Voters Identification.
villageelderletter	Letter of confirmation from village elder.
pancard	Credit/debit card number (Primary Account Number).
officialletter	Official letter confirming identity.

4.4 Account Identifiers

The Account Identifier enumeration lists all possible means to identify a target account. Identifiers can be combined if necessary, to provide a unique identifier for the target account.

Code	Short Description	Туре	Description
accountcategory	Account Category	string	Can be used to identify the sources of funds category where there are multiple accounts (wallets) held against an account holder.
bankaccountno	Bank Account Number	string	Financial institution account number that is typically known by the account holder.
accountrank	Account Rank	string	Is used to identify the rank of the source of funds where there are multiple accounts (wallets) held against an account holder.
identityalias	Identity Alias	string	An alias for the identity, e.g. short code for an agent till.
iban	IBAN	string	Internationally agreed system of identifying bank accounts across national borders to facilitate the communication and processing of cross border transactions. Can contain up to 34 alphanumeric characters.
accountid	Account Holder Identity	string	Identifier for the account holder.
msisdn	MSISDN	string	Must contain between 6 and 15 consecutive digits First character can contain a '+' or digit Can contain spaces.
swiftbic	SWIFTBIC	string	A bank identifier code (BIC) is a unique identifier for a specific financial institution. A BIC is composed of a 4- character bank code, a 2- character country code, a 2- character location code and an optional 3-character branch code. BICs are used by financial institutions for letters of credit, payments and securities transactions and other business

			messages between banks. Please refer to <u>ISO 9362</u> for further information.
sortcode	Bank Sort Code	string	Sort code to identify the financial institution holding the account.
organisationid	Organisation Account Identifier	string	Used to identify the organisation for which a payment is to be made.
username	Username	string	Used to identify target account via an associated username.
walletid	Wallet Identifier	string	A means to identify a mobile money wallet, particularly where multiple wallets can be held against an MSISDN. typically used in conjunction with MSISDN or identity alias to identify a particular wallet.
linkref	Link Reference	string	A means to uniquely identify an account via an account to account link. E.g. wallet account link to bank account.
consumerno	Consumer Number	String	Identifies the consumer associated with the account.
serviceprovider	Service Provider	String	Provides a reference for a Service Provider.
storeid	Store ID	String	Identifies the transacting store / retail outlet.
bankname	Bank Name	String	Name of the bank.
bankaccounttitle	Bank Account Title	String	The title of the bank account.
emailaddress	Email Address	String	emailaddress of the party.
mandatereference	Debit Mandate Reference	String	A means to identify an account via a debit mandate reference.

4.5 ISO Country Codes

The two-character alphabetic code for country as defined by ISO 3166 is to be used for all fields specifying a country or nationality. The full list of codes is maintained by the International Organisation for Standardisation. The list can be obtained via the following website - http://www.iso.org/iso/country_codes.

4.6 Delivery Method Types

When a customer requests an quotation they are able to specify their preferred method of delivery of the transfer to the recipient. Permitted delivery methods are provided below.

Delivery Method	Description
directtoaccount	The transfer is to be delivered into the account (wallet) of the recipient.
agent	The recipient can visit an agent and get the transferred funds.
personaldelivery	a supplementary service where an authorised person can deliver the funds, in hand, to the receiving end user.

5 API Sequence Diagrams

The following sequence diagrams illustrate a selection of success and failure flows for international transfers using the Mobile Money API. For further information on API behaviour and error handling, please refer to the Mobile Money API Fundamentals document.

5.1 International Transfer via Hub

In this diagram, a hub is used by the sending FSP to obtain a quotation and perform the transfer with the receiving FSP. A callback is provided by the receiving FSP to return the quotation and the confirmation of the transfer.

Sending FSP International Transfer Hub Receiving FSP The Sending FSP submits a quotation request to International Remittance Hub. The Hub will retu Request State object to indicate that the reques 'pending'. POST /quotations HTTP 202(Request State object) PUT {Callback URL} (Qu 2 The Hub returns the quotation to the Sending FSP. HTTP 204 Subject to sender confirmation, the Sending FSP submits a transactior request to the International Remittance Hub. The Hub will return the Request State object to indicate that the request is 'pending'. POST /transactions/type/inttransfe The Hub in turn submits the transaction request to the Receiving FSP. The Receiving FSP will return the Request State object to indicate that the request is 'pending'. POST /transactions/type/inttransfer HTTP 202(Request State object) HTTP 202(Request State object) PUT (Callback URL) (Transactions Object 5 The FSP informs the Hub that the transaction has been successfully completed by returning the final representation of the transaction. HTTP 204 PUT {Callback URL} (Transactions Objec HTTP 204 6 The FSP in turn informs the Sending FSP that the transaction has been successfully completed by returning the final representation of the transaction Figure 5-1 International Transfer via Hub

This flow can also be used for bilateral international transfers.

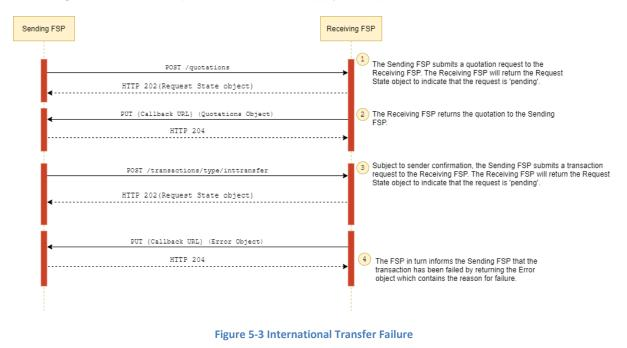
5.2 Bilateral International Transfer

In this diagram, the sending FSP connects directly with the receiving FSP to obtain a quotation and to perform the transfer. A callback is provided by the receiving FSP to return confirmation of the transfer.

Sending FSP		Receiving FSP	
.	POST /quotations HTTP 202(Request State object)	 The Sending FSP submits a quotation request to the Receiving FSP. The Receiving FSP will return the Re State object to indicate that the request is 'pending'. 	
¢	PUT {Callback URL} (Quotations Object) HTTP 204	The Receiving FSP returns the quotation to the Send FSP.	ling
۲ ۲	POST /transactions/type/inttransfer HTTP 202(Request State object)	 Subject to sender confirmation, the Sending FSP sut request to the Receiving FSP. The Receiving FSP wistate object to indicate that the request is 'pending'. 	
د	PUT (Callback URL) (Transactions Object) HTTP 204	The FSP in turn informs the Sending FSP that the transaction has been successfully completed by returning the final representation of the transaction.	

5.3 International Transfer Failure

The failure of a transfer is reflected by the return of an error object in the callback from the receiving FSP. The same pattern would also apply to a quotation failure.




5.4 International Transfer Reversal

In some failure scenarios, a transfer may need to be reversed. This diagram illustrates an reversal with the final result communicated via the callback.


Sending FSP	Receiving	g FSP	
<pre>POST /transactions/{original transaction reference}/reversals</pre>	₅	1	The Sending FSP submits the reversal request for processing to the Receiving FSP - passing the reference of the transaction that is to be reversed. The Receiving FSP will return the Request State object to indicate that the
HTTP 202(Request State Object)			request is 'pending'.
FUT {Callback URL} (Reversal Object)		2) The Receiving FSP informs the Sending FSP that the reversal has been successfully completed by returning the final representation of the reversal transaction
Figure 5-4 International Transfer Reversal			

5.5 Obtain an FSP Balance



5.6 Retrieve Transactions for an FSP

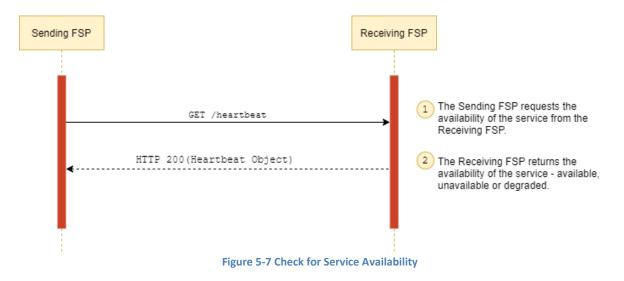
This diagram illustrates use of a cursor mechanism to retrieve all transactions for a sending FSP via multiple requests.



5.7 Check for Service Availability

The Heartbeat API is used for monitoring purposes and establishes whether the FSP is in a state that enables a client to submit a request for processing.

Non-confidential



5.8 Retrieve a Missing API Response

This API can be used by the sending FSP to retrieve a link to the final representation of the resource for which it attempted to create. Use this API when a callback is not received from the receiving FSP.

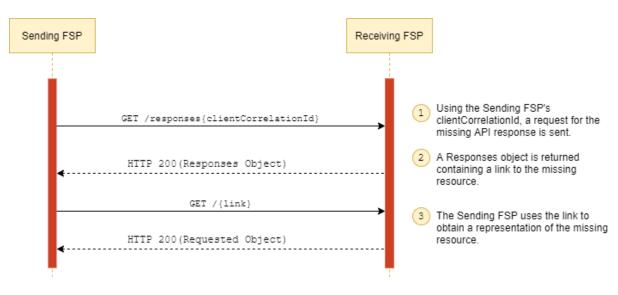


Figure 5-8 Retrieve a Missing API Response

This document is produced by the GSMA with input from the GSMA Mobile Money API Working Group. It is our intention to provide a quality product for your use. If you find any errors or omissions, please contact us with your comments. You may notify us at support.mmapi@gsma.com.