

Mobile Money API Specification 1.2.0 Recurring Payments

Document Summary	
Official Document Number, Document Title and Version Number	Mobile Money API Specification 1.2.0 – Recurring Payments
Official Document Type	Non-binding Permanent Reference Document
Change Request Security Classification	Non-confidential

© GSMA © 2021. The GSM Association ("Association") makes no representation, warranty or undertaking (express or implied) with respect to and does not accept any responsibility for, and disclaims liability for the accuracy or completeness or timeliness of the information contained in this document. The information contained in this document may be subject to change without prior notice. This document has been classified according to the GSMA Document Confidentiality Policy. GSMA meetings are conducted in full compliance with the GSMA Antitrust Policy.

Document History

Document Version	API Release Version	Date	Brief Description of Change	Editor / Company
0.1	1.2.0- beta	Aug 2020	 Initial draft of document 	GSMA
0.2	1.2.0	Sep 2020	 Implemented RFC 2020-3, RFC 2020-10, RFC 2020-11, RFC 2020- 13, RFC 2020-17, RFC 2020-18, RFC 2020-19 	GSMA

Other Information

Туре	Description
Document Owner	Mobile Money API Working Group
Editor / Company	GSMA

Table of Contents

1	Introduction	4
	1.1 Intended Audience	4
2	API Endpoints	5
	2.1 Transactions API	6
	2.1.1 Transaction UML Class Diagram	6
	2.1.2 Transaction Object Definition	6
	2.2 Reversals API	10
	2.2.1 Reversal UML Class Diagram	10
	2.2.2 Reversal Object Definition	10
	2.3 Accounts APIs	13
	2.3.1 Identifying a Service Provider Account	13
	2.4 Account Transactions API	13
	2.4.1 Account Transaction UML Class Diagram	14
	2.5 Account Balances API	15
	2.5.1 Account Balance UML Class Diagram	15
	2.5.2 Account Balance Object Definition	15
	2.6 Debit Mandates API	17
	2.6.1 Debit Mandate UML Class Diagram	17
	2.6.2 Debit Mandate Object Definition	17
3	Supporting Objects	19
	3.1 Account Identifier Object	19
	3.2 Metadata Object	19
	3.3 Custom Data Object	19
	3.4 Fees Object	20
	3.5 Requesting Organisation Object	20
4	Enumerations	21
	4.1 ISO Currency Codes	21
	4.2 Transaction Types	21
	4.3 Account Identifiers	21
	4.4 Frequency Type	23
5	API Sequence Diagrams	24
	5.1 Setup a Recurring Payment	24
	5.2 Setup a Recurring Payment Failure	24
	5.3 Take a Recurring Payment	24
	5.4 Take a Recurring Payment Failure	25
	5.5 Take a Recurring Payment using the Polling Method	25
	5.6 Recurring Payment Refund	26
	5.7 Recurring Payment Reversal	26
	5.8 Payer sets up a Recurring Payment using MMP Channel	27
	5.9 Obtain a Service Provider Balance	28
	5.10 Retrieve Payments for a Service Provider	28
	5.11 Check for Service Availability	28

5.12 Retrieve a Missing API Response

1 Introduction

The purpose of this document is to specify the endpoints, fields, objects, and enumerations for Recurring Payments Mobile Money APIs, which are a subset of the <u>GSMA Mobile Money</u> <u>API Specification</u>. The Recurring Payments Mobile Money APIs allow service providers to setup electronic payment mandates for mobile money customers and initiate payments against payment mandates.

For further reading, please refer to the following documents:

- **Mobile Money API Introduction**. Introduces the use and benefits of the Mobile Money API. Also provides a glossary of terms used by the Mobile Money API specifications.
- **Mobile Money API Fundamentals**. Specifies the design principles, behaviours, and error handling of the Mobile Money API.
- **Mobile Money API Master Specification**. Documents all Mobile Money API endpoints, fields, objects, and enumerations.

All documentation can be found on the <u>GSMA Mobile Money API Developer Portal</u>.

This document contains the following sections:

- API Endpoints
- Supporting Objects
- Enumerations
- API Sequence Diagrams

1.1 Intended Audience

Audience	Usage	Role
Mobile Money Providers	• To understand how to implement the Mobile Money API to receive recurring payment requests from service providers.	API Provider
	 To understand how to implement the Mobile Money API to create recurring payment requests initiated by customers using a channel (e.g. app) provided by the mobile money provider. 	

29

Service Providers

2 API Endpoints

API endpoint fields are described in this specification as follows:

- The field name.
- The field type.
- **Description** of the field.
- **Optionality** of the field, i.e. whether the field must be supplied. Optionality is identified as per follows:
 - → Request optionality
 - ← Response optionality
 - O Field is optional
 - M Field is mandatory
 - C Field is conditional

NA Field does not need to be supplied. If supplied, it will be ignored.

- **Reference** where the field is an array and is defined by another object.
- **Validation** applied to the field, including enumeration, field length and use of regular expressions to validate format.

Please note that string fields have a default maximum length of 256 characters unless specified otherwise.

2.1 Transactions API

The transaction APIs can be used by the service provider to take a payment from a payer's account. The payer will have previously provided authorisation for payments to be taken as per an agreed <u>payment mandate</u>.

The following paths are permitted:

Operation	Path	Description
Create	POST /transactions/type/{transactiontype}	To be used for transaction creation when the provider's API Gateway requires that the transaction <i>type</i> be identified in the URL.
View	GET /transactions/{transactionReference}	To view a transaction.
Update	PATCH /transactions/{transactionReference}	To update the <i>transactionStatus</i> of a transaction.

2.1.1 Transaction UML Class Diagram

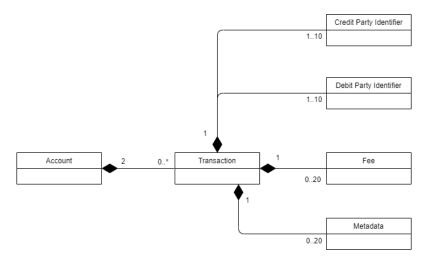


Figure 2-1 Transaction UML Class Diagram

2.1.2 Transaction Object Definition

Transaction Object					
Name	Туре	Description		Reference	Validation
transactionRef erence	string	Unique reference for the transaction. This is returned in the response by API provider.	→NA ←M		

requestingOrg anisationTrans actionReferen ce	string	A reference provided by the requesting organisation that is to be associated with the transaction.	→0 ←0		
originalTransa ctionReferenc e	string	For reversals and refunds, this field indicates the transaction which is the subject of the reversal.	→0 ←0		
creditParty	array	A series of key/value pairs that enable the credit party to be identified. Keys include MSISDN and Wallet Identifier.	→c ←c	Account Identifiers	creditParty must be supplied if debitParty is omitted. If debitParty is supplied, then creditParty is optional.
debitParty	array	A collection of key/value pairs that enable the debit party to be identified. Keys include MSISDN and Wallet Identifier.	→c ←c	Account Identifiers	debitParty must be supplied if creditParty is omitted. If creditParty is supplied, then debitParty is optional.
type	string	The harmonised Transaction Type (not required if passed in the URL).	→м ←м		Enumeration = <u>Transaction Types</u>
subType	string	A non-harmonised sub-classification of the type of transaction. Values are not fixed, and usage will vary according to Provider.	→0 ←0		
transactionStat us	string	Indicates the status of the transaction as stored by the API provider.	→NA ←M		
amount	string	The transaction amount.	→M ←M		Please refer to API Fundamentals document for amount validation rules.
currency	string	Currency of the transaction amount.	→M ←M		Enumeration = <u>ISO</u> <u>Currency Codes</u>
descriptionTex t	string	Free format text description of the transaction provided	→0 ←0		

		by the client. This can be provided as a reference for the receiver on a notification SMS and on an account statement.			
fees	array	Allows the passing and/or returning of all fees pertaining to the transaction.	→0 ←0	Fees Object	
geoCode	string	Indicates the geographic location from where the transaction was initiated.	→0 ←0		
oneTimeCode	string	A one-time code that can be supplied in the request or can be generated in the response depending upon the use case. An <u>authorisation</u> <u>code</u> can be supplied in this field for requests that have been pre-authorised.	→0 ←0		
requestingOrg anisation	object	The originating organisation of the request.	→0 ←0	Requesting Organisation	
servicingIdentit y	string	The field is used to identify the servicing identity for transactions, e.g. till, POS ID, assistant ID.	→0 ←0		
transactionRec eipt	string	Transaction receipt number as notified to the parties. This may differ from the Transaction Reference.	→NA ←O		
creationDate	date-time	Date and time when the transaction was created by the API Provider.	→NA ←O		
modificationDa te	date-time	Date and time when the transaction was modified by the API Provider.	→NA ←O		
requestDate	date-time	The date and time of the transaction request as supplied by the client.	→0 ←0		

customData	string	A collection of key/value pairs that can be used for provider specific fields.	→0 ←0	Custom Data Object	
metadata	array	A collection of key/value pairs. These can be used to populate additional properties that describe administrative information regarding the transaction.	→0 ←0	<u>Metadata</u>	

Note: To take a payment against a debit mandate, use *mandatereference* as the account identifier key.

2.2 Reversals API

The Reversals API is used to reverse, adjust, or refund a recurring payment. The originating transaction reference must be provided in the path in order to identify the payment to be reversed. For a partial reversal, the amount needs to be supplied.

For viewing or updating reversals, the <u>Transactions API</u> should be used. For performing a refund without the original transaction reference, use the <u>Transactions API</u>.

The supported path is POST /transactions/{originalTransactionReference}/reversals.

2.2.1 Reversal UML Class Diagram

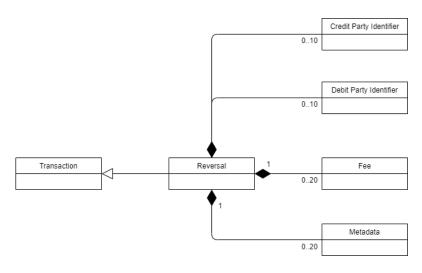


Figure 2-2 Reversal UML Class Diagram

2.2.2 Reversal Object Definition

	Reversal Object					
Name	Туре	Description		Reference	Validation	
transaction Reference	string	Unique reference for the transaction. This is returned in the response by API provider.	→NA ←M			
requesting Organisatio nTransactio nReference	string	A reference provided by the requesting organisation that is to be associated with the transaction.	→0 ←0			
originalTran sactionRefe rence	string	For reversals and refunds, this field indicates the	→NA ←M			

		transaction which is the subject of the reversal.			
creditParty	array	A series of key/value pairs that enable the credit party to be identified. Keys include MSISDN and Wallet Identifier.	→0 ←0	Account Identifiers	
debitParty	array	A collection of key/value pairs that enable the debit party to be identified. Keys include MSISDN and Wallet Identifier.	→0 ←0	Account Identifiers	
type	string	The harmonised Transaction Type.	→M ←M		Enumeration = <u>Transaction Types</u> Note that only Reversals and Refunds (adjustments) are supported.
subType	string	A non-harmonised sub-classification of the type of transaction. Values are not fixed, and usage will vary according to Provider.	→0 ←0		
transaction Status	string	Indicates the status of the transaction as stored by the API provider.	→NA ←M		
amount	string	The transaction amount.	→0 ←0		Please refer to API Fundamentals document for amount validation rules.
currency	string	Currency of the transaction amount.	→0 ←0		Enumeration = <u>ISO</u> <u>Currency Codes.</u>
description Text	string	Free format text description of the transaction provided by the client. This can be provided as a reference for the receiver on a notification SMS and on an account statement.	→0 ←0		
fees	array	Allows the passing and/or returning of all fees pertaining to the transaction.	→0 ←0	<u>Fees</u> <u>Object</u>	

	1	1	1	1	
geoCode	string	Indicates the	→0		
		geographic location from where the transaction was initiated.	€0		
requesting Organisatio n	object	The originating organisation of the request.	→0 ←0	<u>Requestin</u> g <u>Organisati</u> <u>on</u>	
servicingId entity	string	The field is used to identify the servicing identity for transactions, e.g. till, POS ID, assistant ID.	→0 ←0		
transaction Receipt	string	Transaction receipt number as notified to the parties. This may differ from the Transaction Reference.	→NA ←O		
creationDat e	date-time	Date and time when the transaction was created by the API Provider.	→NA ←O		
modificatio nDate	date-time	Date and time when the transaction was modified by the API Provider.	→NA ←O		
requestDat e	date-time	The date and time of the transaction request as supplied by the client.	→0 ←0		
customDat a	string	A collection of key/value pairs that can be used for provider specific fields.	→0 ←0	<u>Custom</u> <u>Data</u> <u>Object</u>	
metadata	array	A collection of key/value pairs. These can be used to populate additional properties that describe administrative information regarding the transaction.	→0 ←0	<u>Metadata</u>	

2.3 Accounts APIs

Using the mobile money APIs, service providers can:

- View payments for their account.
- View their account balance.

2.3.1 Identifying a Service Provider Account

Two methods are provided for identifying a service provider account, the single identifier method, and the multiple identifiers method.

2.3.1.1 Single Identifier Method

In the scenario where one identifier suffices to uniquely identify an account, the following path is to be used: /accounts/{identifierType}/{identifier}.

2.3.1.2 Multiple Identifiers Method

Where a single identifier is not sufficient to identify an account, the following path is to be used:

/accounts/{accountIdentifier1}@{value1}\${accountIdentifier2}@{value2}\${accountIdentifier3} @{value3}.

The path uses a '\$' delimiter to separate each identifier, up to a limit of three account identifiers. Each key/value is delimited by '@'.

The list of permitted account identifiers supported by the Mobile Money API can be found in the <u>Account Identifiers</u> section.

2.4 Account Transactions API

A service provider should use this API to return a list of payments against their account. One of the following paths can be used:

GET /accounts/{identifierType}/{identifier}/transactions - single identifier method

or GET /accounts/{Account Identifiers}/transactions - multiple identifiers method

To filter the number of records returned, the following query strings can be used:

Parameter	Туре	Format	Description
limit	integer	N/A	Supports pagination. If this is not supplied, then the server will apply a limit of 50 records returned for each request.
offset	integer	N/A	Supports pagination. This value will indicate the cursor position from where to retrieve the set of records. For example, a limit of 50 and offset of 10 will return records 11 to 60.

fromDateTime	string	date-time	Indicates the minimum creationDat for which records should be returned			
toDateTime	string	date-time	Indicates the maximum creationDate for which records should be returned.			
transactionStatus	string	N/A	Indicates the status of the transactions to be returned.			
transactionType	string	N/A	Indicates the <u>type</u> of the transactions to be returned. This can be 'merchantpay', 'reversal' or 'adjustment'			

- Note 1: For a harmonised behavior, API Providers should make sure that the transactions are returned in descending date created order.
- Note 2: HTTP response headers are returned with each response indicating the total number of records available (X-Records-Available-Count) and total number of records returned (X-Records-Returned-Count).

2.4.1 Account Transaction UML Class Diagram

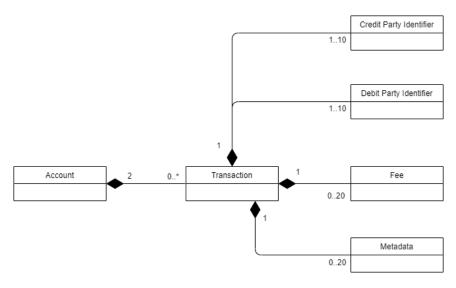


Figure 2-3 Account Transaction UML Class Diagram

2.5 Account Balances API

Using the Account Balances API, a service provider can check their balance. Permitted paths are:

GET /accounts/{identifierType}/{identifier}/transactions - single identifier method

or GET /accounts/{Account Identifiers}/transactions - multiple identifiers method

A 'self' version is also available where the calling API client is the service provider account holder. Path for the 'self' version is */accounts/balance*.

2.5.1 Account Balance UML Class Diagram



Figure 2-4 Account Balance UML Class Diagram

2.5.2 Account Balance Object Definition

	Balance Object							
Name	Туре	Description		Reference	Validation			
accountSt atus	string	Indicates a harmonised representation of the account state. This will be shown as 'available' or 'unavailable'. A state of 'unavailable' means that the account is in a state that does not allow posting of transactions. Unregistered indicates that although not available, a transaction created with the account identifier(s) will result in an unregistered voucher creation.	→NA ←O		Enumeration = available, unavailable, unregistered			
currentBal ance	string	The current outstanding balance on the account.	→NA ←O		Please refer to API Fundamentals document for amount validation rules.			
available Balance	string	Indicates the balance that is able to be debited for an account. This balance is only provided on some API provider systems.	→NA ←O		Please refer to API Fundamentals document for amount validation rules.			
reservedB alance	string	Indicates the portion of the balance that is reserved, i.e.	→NA		Please refer to API			

Non-confidential

		intended to be debited. This balance is only provided on some API provider systems.	€0	Fundamentals document for amount validation rules.
unCleare dBalance	string	Indicates the sum of uncleared funds in an account, i.e. those that are awaiting a credit confirmation.	→NA ←O	Please refer to API Fundamentals document for amount validation rules.
currency	string	Currency for all returned balances.	→NA ←O	Enumeration = <u>ISO Currency</u> <u>Codes</u>

2.6 Debit Mandates API

The Debit Mandates APIs allow a mobile money customer to provide prior approval for payments to be taken from their account by a requesting payee. If the amount limit field is not supplied, the payee will be able to take any amount. Mandates can be open-ended or can be constrained by a quantified number of payments for a given frequency.

Mandates can be viewed and modified. The request to create a debit mandate will be typically initiated by the service provider (payee) but can also be requested by the customer (payer).

The permitted paths are as follows. Note that the payer account is identified in the path whereas the payee account is identified in the request body.

- **Creation**: POST /accounts/{identifierType}/{identifier}/debitmandates or POST /accounts/{Account Identifiers}/debitmandates.
- **Update**: To update a debit mandate, a HTTP PATCH is used. Format is: *PATCH* /accounts/{identifierType}/{identifier}/debitmandates/{mandateReference} or PATCH /accounts/{Account Identifiers}/debitmandates/{mandateReference}
- **Read**. GET /accounts/{identifierType}/{identifier}/debitmandates/{mandateReference} or GET /accounts/{Account Identifiers}/debitmandates/{mandateReference}.

Synchronous and asynchronous modes are supported for the POST and PATCH methods whereas only synchronous mode is supported for the GET method.

The following fields are modifiable: *mandateStatus*, *startDate*, *endDate*, *frequencyType*, *numberOfPayments*.

2.6.1 Debit Mandate UML Class Diagram

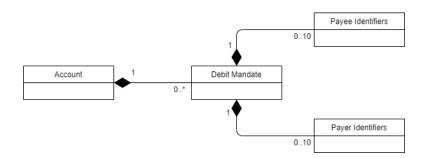


Figure 2-5 Debit Mandate UML Class Diagram

2.6.2 Debit Mandate Object Definition

Debit Mandate Object						
Name	Туре	Description		Reference	Validation	
mandateRefer ence	string	Unique reference provided by the API Provider for the Debit Mandate.	→N/ A ←M			

payee	array	A series of key/value pairs that enable the payee to be identified. Keys include MSISDN and Wallet Identifier.	→0 ←0	Account Identifiers	
mandateStatu s	string	Indicates the status of the Debit Mandate as held in the API Provider system.	→0 ←0		Enumeration = active, inactive
startDate	date	Date on which the mandate starts. If a frequencyType is specified, this will also be the date on which the first payment is to be taken.	→M ←M		
amountLimit	string	The maximum amount that can be taken by the Payee on a payment request.	→0 ←0		Please refer to API Fundamentals document for amount validation rules.
currency	string	Currency of the amount limit.	→0 ←0		Enumeration = <u>ISO Currency</u> <u>Codes</u>
endDate	date	Date on which the Debit Mandate ends.	→0 ←0		
frequencyType	string	Indicates the frequency for which payments will be taken from the payers account.	→0 ←0		Enumeration = <u>Frequency</u>
numberOfPay ments	number	Indicates the number of consecutive payments that are to be taken.	→0 ←0		
requestingOrg anisation	object	The originating organisation of the request.	→0 ←0	Requesting Organisatio <u>n</u>	
creationDate	date-time	Date and time when the Debit Mandate was created by the API Provider.	→NA ←O		
modificationDa te	date-time	Date and time when the Debit Mandate was modified by the API Provider.	→NA ←O		
requestDate	date-time	The date and time of the debit mandate request as supplied by the client.	→0 ←0		
customData	string	A collection of key/value pairs that can be used for provider specific fields.	→0 ←0	<u>Custom</u> Data Object	

3 Supporting Objects

3.1 Account Identifier Object

The Account Identifier object enables one or multiple identifiers to be provided to enable the recipient system to resolve the account/party.

Account Identifier Object						
Name	Туре	Description		Reference	Validation	
key	string	Provides the account identifier type.	→м ←м		Enumeration = <u>Account</u> <u>Identifiers</u>	
value	string	Provides the account identifier type value.	→M ←M			

3.2 Metadata Object

The metadata object allows fields to be specified to convey administrative information regarding the associated resource in the form of key/value pairs. Additional fields should only be used where no suitable defined field match can be found. The number of key/value pairs is limited to 20.

	Metadata Object						
Name	Туре	Description		Reference	Validation		
key	string	Identifies the type of additional	→м				
		fields.	←M				
value	string	Identifies the value of the	→M				
		additional field.	←M				

3.3 Custom Data Object

The custom data object allows additional fields to be specified for the associated resource in the form of key/value pairs. Additional fields should only be used where no suitable defined field match can be found. The number of key/value pairs is limited to 20.

Custom Data Object						
Name	Туре	Description		Reference	Validation	
key	string	Identifies the type of additional	→M			
		fields.	←М			
value	string	Identifies the value of the	→M			
		additional field.	←M			

3.4 Fees Object

An object that enables fees that are differentiated by type to be provided and/or returned.

	Fees Object						
Name	Туре	Description		Referen ce	Validation		
feeType	string	Defines the type of fee.	→M ←M				
feeAmount	string	Defines the amount of the fee.	→м ←м		Please refer to API Fundamentals document for amount validation rules.		
feeCurrency	string	Defines the currency for the given fee.	→M ←M		Enumeration = <u>ISO Currency</u> <u>Codes</u>		

3.5 Requesting Organisation Object

An object that details the originating organisation of the request.

Requesting Organisation Object					
Name	Туре	Description		Referen ce	Validation
requestingOr ganisationId entifierType	string	Identifies the identifier type of the requesting organisation.	→M ←M		ʻswiftbic', ʻlei', ʻorganisationid'
requestingOr ganisationId entifier	string	Contains the requesting organisation identifier.	→M ←M		

4 Enumerations

4.1 ISO Currency Codes

The three-character alphabetic code for currency as defined by ISO 4217 is to be used for all currency fields. The full list of codes is maintained by Swiss Interbank Clearing on behalf of the International Organisation for Standardisation. This list can be obtained via the following website - http://www.currency-iso.org/en/home/tables/table-a1.html.

4.2 Transaction Types

A transaction type is used to classify the nature of a transaction.

Code	Description
merchantpay	Purchases of goods and/or services from shops (payer present) or online (payer not present).
adjustment	General adjustments to an account via an adjustment transaction (e.g. refunds).
reversal	Reversal of a prior transaction to return funds to the payer.

4.3 Account Identifiers

The Account Identifier enumeration lists all possible means to identify a target account. Identifiers can be combined if necessary, to provide a unique identifier for the target account.

Code	Short Description	Туре	Description
accountcategory	Account Category	string	Can be used to identify the sources of funds category where there are multiple accounts (wallets) held against an account holder.
bankaccountno	Bank Account Number	string	Financial institution account number that is typically known by the account holder.
accountrank	Account Rank	string	Is used to identify the rank of the source of funds where there are multiple accounts (wallets) held against an account holder.
identityalias	Identity Alias	string	An alias for the identity, e.g. short code for an agent till.
iban	IBAN	string	Internationally agreed system of identifying bank accounts across national borders to facilitate the communication and processing of cross border transactions. Can contain up

			to 34 alphanumeric characters.
accountid	Account Holder Identity	string	Identifier for the account holder.
msisdn	MSISDN	string	Must contain between 6 and 15 consecutive digits
			First character can contain a '+' or digit
			Can contain spaces.
swiftbic	SWIFTBIC	string	A bank identifier code (BIC) is a unique identifier for a specific financial institution. A BIC is composed of a 4- character bank code, a 2- character country code, a 2- character location code and an optional 3-character branch code. BICs are used by financial institutions for letters of credit, payments and securities transactions and other business messages between banks. Please refer to <u>ISO 9362</u> for further information.
sortcode	Bank Sort Code	string	Sort code to identify the financial institution holding the account.
organisationid	Organisation Account Identifier	string	Used to identify the organisation for which a payment is to be made.
username	Username	string	Used to identify target account via an associated username.
walletid	Wallet Identifier	string	A means to identify a mobile money wallet, particularly where multiple wallets can be held against an MSISDN. typically used in conjunction with MSISDN or identity alias to identify a particular wallet.
linkref	Link Reference	string	A means to uniquely identify an account via an account to account link. E.g. wallet account link to bank account.
consumerno	Consumer Number	String	Identifies the consumer associated with the account.
serviceprovider	Service Provider	String	Provides a reference for a Service Provider.
storeid	Store ID	String	Identifies the transacting store / retail outlet.
bankname	Bank Name	String	Name of the bank.

bankaccounttitle	Bank Account Title	String	The title of the bank account.
emailaddress	Email Address	String	emailaddress of the party.
mandatereference	Debit Mandate Reference	String	A means to identify an account via a debit mandate reference.

4.4 Frequency Type

When requesting a debit mandate, the API client is able to specify the frequency of which the payment should be taken. Valid values are defined in the table below.

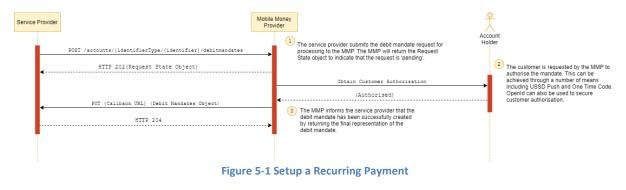
Frequency Type	Description	
weekly	Payment will be taken weekly.	
fortnight	Payment will be taken every two weeks.	
monthspecificdate	Payment to be taken on a specific date every month.	
twomonths	Payment to be taken every two months.	
threemonths	Payment to be taken every three months.	
fourmonths	Payment to be taken every four months.	
sixmonths	Payment to be taken every six months.	
yearly	Payment to be taken yearly.	
lastdaymonth	Payment to be taken on the last calendar day of the month.	
lastdaymonthworking	Payment to be taken on the last working day of the month according to working days as per the resident country of the account.	
lastmonday	Payment to be taken on the last Monday of the month.	
lasttuesday	Payment to be taken on the last Tuesday of the month.	
lastwednesday	Payment to be taken on the last Wednesday of the month.	
lastthursday	Payment to be taken on the last Thursday of the month.	
lastfriday	Payment to be taken on the last Friday of the month.	
lastsaturday	Payment to be taken on the last Saturday of the month.	
lastsunday	Payment to be taken on the last Sunday of the month.	
specificdaymonthly	Payment to be taken on a specific day of the month.	

5 API Sequence Diagrams

The following sequence diagrams illustrate a selection of success and failure flows for recurring payments using the Mobile Money API. For further information on API behaviour and error handling, please refer to the Mobile Money API Fundamentals document.

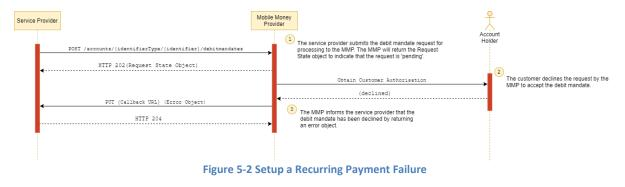
5.1 Setup a Recurring Payment

This diagram illustrates the setting-up of a recurring payment via a debit mandate. The service provider initiates the request which is authorised by the account holding customer. In this diagram, an asynchronous flow is used with a final callback.



5.2 Setup a Recurring Payment Failure

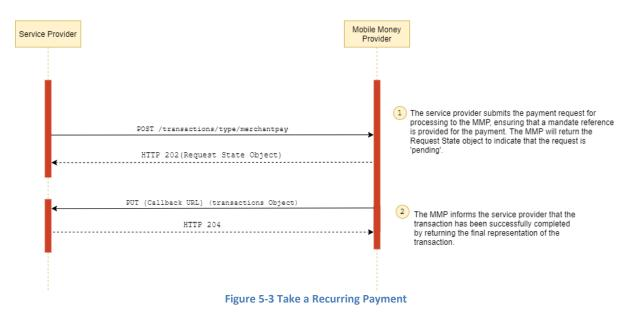
In this diagram, the account holder declines to provide authorisation to setup the recurring payment. The service provider receives a callback containing an error object detailing the reason for failure.



5.3 Take a Recurring Payment

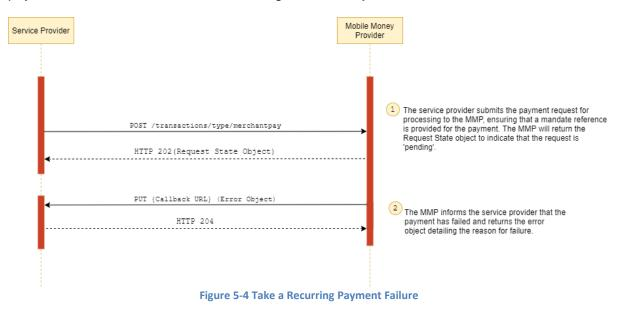
In this diagram, the service provider initiates a payment request to the FSP to debit the account-holders account as per the debit mandate.

Non-confidential



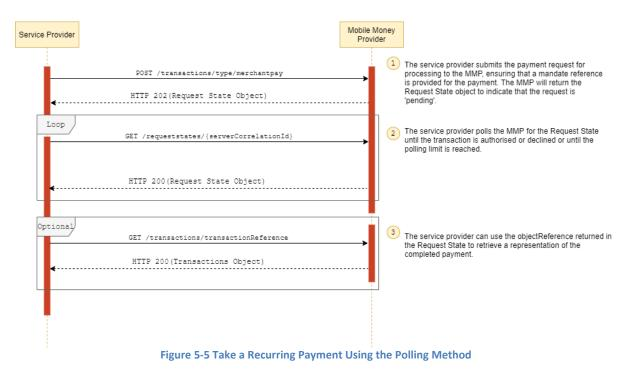
5.4 Take a Recurring Payment Failure

In this diagram, the service provider initiates a payment request to the FSP to debit the account-holders account as per the debit mandate. The FSP is unable to process the payment and returns a callback containing the error object.



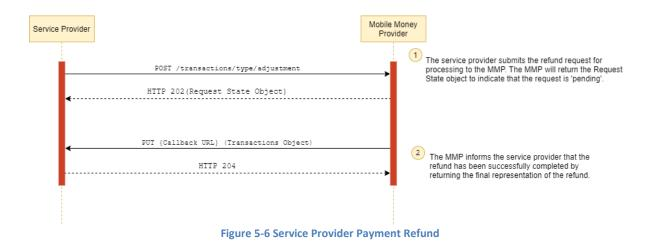
5.5 Take a Recurring Payment using the Polling Method

In this example, an asynchronous payment flow is used with the polling method. The client polls against the request state object to determine the outcome of the payment request.



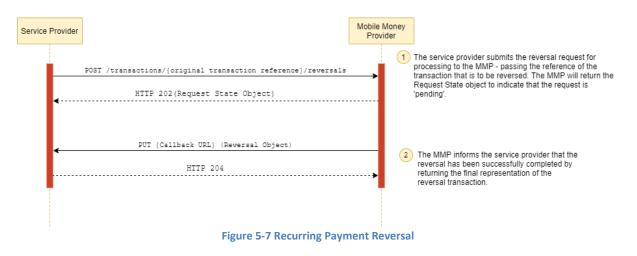
5.6 Recurring Payment Refund

Service Providers can issue a refund to payers. In this diagram, the refund is not linked to the original transaction and hence the /transactions API is used. Where a refund needs to be linked to the original transaction, the /reversals API must be used to perform the refund.



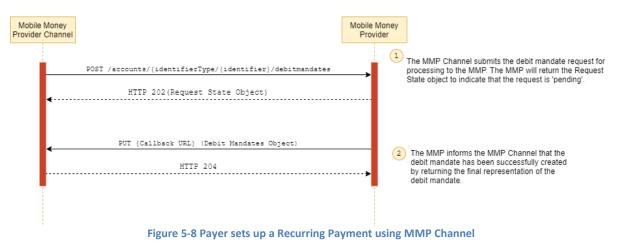
5.7 Recurring Payment Reversal

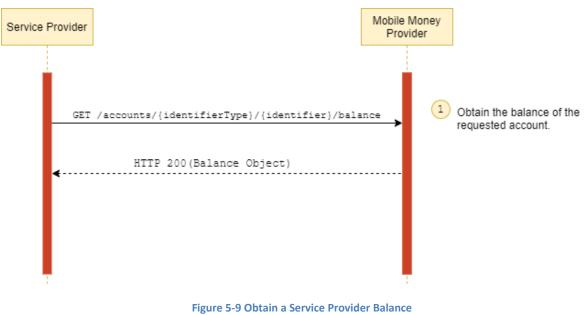
In some failure scenarios, a service provider may need to reverse a transaction. This diagram illustrates a reversal with the final result communicated via the callback.



5.8 Payer sets up a Recurring Payment using MMP Channel

This diagram illustrates how the MM API can be used by a mobile money provider to allow a payer to setup a recurring payment using a channel provided by the provider, for example, a mobile money app.






5.9 Obtain a Service Provider Balance

5.10 Retrieve Payments for a Service Provider

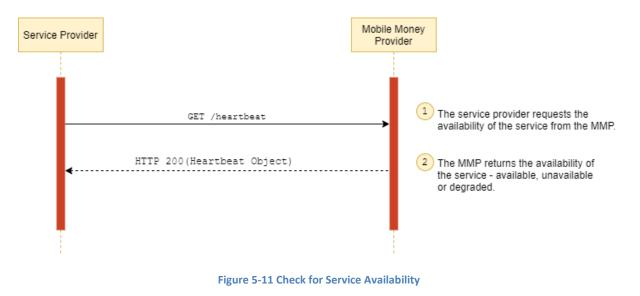
This diagram illustrates use of a cursor mechanism to retrieve all payments for a service provider via multiple requests.



5.11 Check for Service Availability

The Heartbeat API is used for monitoring purposes and establishes whether the FSP is in a state that enables a client to submit a request for processing.

Non-confidential



5.12 Retrieve a Missing API Response

This API can be used by the service provider to retrieve a link to the final representation of the resource for which it attempted to create. Use this API when a callback is not received from the FSP.

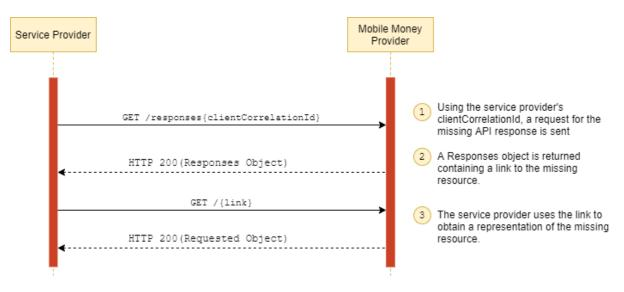


Figure 5-12 Retrieve a Missing API Response

This document is produced by the GSMA with input from the GSMA Mobile Money API Working Group. It is our intention to provide a quality product for your use. If you find any errors or omissions, please contact us with your comments. You may notify us at support.mmapi@gsma.com.