

VoLTE Roaming Testing Version 7.0 11 October 2022

This is a Non-binding Permanent Reference Document of the GSMA

Security Classification: Non-confidential

Access to and distribution of this document is restricted to the persons permitted by the security classification. This document is confidential to the Association and is subject to copyright protection. This document is to be used only for the purposes for which it has been supplied and information contained in it must not be disclosed or in any other way made available, in whole or in part, to persons other than those permitted under the security classification without the prior written approval of the Association.

Copyright Notice

Copyright © 2022 GSM Association

Disclaimer

The GSM Association ("Association") makes no representation, warranty or undertaking (express or implied) with respect to and does not accept any responsibility for, and hereby disclaims liability for the accuracy or completeness or timeliness of the information contained in this document. The information contained in this document may be subject to change without prior notice.

Antitrust Notice

The information contain herein is in full compliance with the GSM Association's antitrust compliance policy.

V7.0 Page 1 of 40

Table of Contents

1	Intro	duction	5
	1.1	Scope of document	5
	1.2	Objective of tests	5
	1.3	Definition of Terms	7
	1.4	Document Cross-References	8
2	Test	Cases	9
	2.1	S8HR architecture	10
	2.2	BASIC SERVICE TEST CASES	11
	2.2.1	IMS Registration of the UE1 (a)	11
	2.2.2	UE1 (a) Calls UE2 (a), Both Roamed in VPMN (b)	12
	2.2.3	UE1 (a) Calls to Local Number, UE3 (b)	13
	2.3	SMS TEST CASES	13
	2.3.1	Mobile Originated and Terminated Short Message Service (SMS-MO and SMS-MT)	13
	2.4	EMERGENCY TEST CASES	14
	2.4.1	UE Detectable Emergency call	14
	2.4.2	Non-UE Detectable Emergency call	15
	2.5	LAWFUL INTERCEPTION TEST CASES	15
	2.5.1	Lawful Interception on originator side	15
	2.5.2	Lawful Interception on terminator side	16
	2.6	SUPLLEMENTARY SERVICES TEST CASES	16
3	Equip	oment & Networks Requirements	16
	3.1	User Equipment Requirement	16
	3.2	Test Equipment Requirement	17
	3.2.1	Specific Test Equipment Requirement for Emergency Call Testing	17
	3.3	Prerequisite of the Network Entities	17
	3.3.1	Prerequisite of the Visited Network Entities	17
	3.3.2	Prerequisite of the Home Network Entities	18
	3.3.3	Additional prerequisite for Emergency Call testing	18
4	Pre-T	esting Data Exchange	18
	4.1	Testing Contact Information	18
	4.2	USIM associated data supplied by PMN(a)	19
5	Test	Methodology	20
	5.1	VoLTE Network Test	20
	5.1.1	Evolution of VoLTE networks under Test	20
	5.1.2	VoLTE roaming test between two VoLTE evolving network types	21
	5.2	Device Test	22
	5.2.1	Device Service Profiles	22
	5.2.2	· · · · · · · · · · · · · · · · · · ·	22
	5.2.3	•	23
	5.2.4		23
Δn	nex A	Appendix IR25.xlsm	24

V7.0 Page 2 of 40

Anı	nex B	Device Service Profiles	25
	B.1	Device test suites	25
	B.2	Test Suite Selection (non-roaming)	25
Anı	nex C	LTE-EPS network settings and EPS attach procedure	26
	C.1	Device Test Requirements	26
	C.2	Network Test Requirements for N/W type 0 - 4	27
	C.2.1	Network setting in non-roaming	27
	C.2.2	Network setting in roaming	27
Anı	nex D	Non-Roaming Network Test (home test)	30
	D.1	Non-roaming test cases	30
	D.2	Lawful Interception of forwarded call	31
	D.2.1	Preconditions	31
	D.2.2	Actions	31
	D.2.3	Expected Result	31
	D.2.4	Comments	31
	D.3	SUPPLEMENTARY SERVICES TEST CASES	31
	D.3.1	OIP	31
	D.3.1.	1 Preconditions	31
	D.3.1.	2 Actions	31
	D.3.1.	3 Expected Result	31
	D.3.1.	4 Comments	32
	D.3.2	TIP	32
	D.3.2.	1 Preconditions	32
	D.3.2.	2 Actions	32
	D.3.2.	3 Expected Result	32
	D.3.2.	4 Comments	32
	D.3.3	Call Hold	32
	D.3.3.	1 Preconditions	32
	D.3.3.	2 Actions	32
	D.3.3.	3 Expected Result	32
	D.3.3.	4 Comments	33
	D.3.4	Conference Call	33
	D.3.4.	1 Preconditions	33
	D.3.4.	2 Actions	33
	D.3.4.	3 Expected Result	33
	D.3.4.	4 Comments	33
	D.3.5	Communication Forwarding on No Reply (CFNR)	34
	D.3.5.	1 Preconditions	34
	D.3.5.	2 Actions	34
	D.3.5.	3 Expected Result	34
	D.3.5.	4 Comments	34
	D.3.6	Incoming Communication Barring (all calls)	34
	D.3.6.	1 Preconditions	34
	D.3.6.	2 Actions	34

V7.0 Page 3 of 40

D.3.6.3	Expected Result	35
D.3.6.4	Comments	35
D.3.7	Outgoing Communication Barring (all cal	lls) 35
D.3.7.1	Preconditions	35
D.3.7.2	Actions	35
D.3.7.3	Expected Result	35
D.3.7.4	Comments	35
D.3.8	Outgoing Communication Barring (intern	ational calls) 35
D.3.8.1	Preconditions	35
D.3.8.2	Actions	35
D.3.8.3	Expected Result	36
D.3.8.4	Comments	36
D.3.9	Communication Waiting (CW)	36
D.3.9.1	Preconditions	36
D.3.9.2	Actions	36
D.3.9.3	Expected Result	36
D.3.9.4	Comments	37
D.4 A	dditional HPMN-only Emergency Call Tes	ts Error! Bookmark not
de	efined.	
D.4.1	UE Detectable Emergency call (no VoLT	E Roaming Agreement) Error!
	Bookmark not defined.	
	Preconditions	Error! Bookmark not defined.
	Actions	Error! Bookmark not defined.
	Expected Result	Error! Bookmark not defined.
	Comments	Error! Bookmark not defined.
D.4.2	UE Detectable Emergency call (Unauthe	enticated SIM) Error! Bookmark
	not defined.	
	Preconditions	Error! Bookmark not defined.
	Actions	Error! Bookmark not defined.
	Expected Result	Error! Bookmark not defined.
	Comments	Error! Bookmark not defined.
D.4.3	UE Detectable Emergency call (SIM-less	s) Error! Bookmark not
	defined.	
	Preconditions	Error! Bookmark not defined.
_	Actions	Error! Bookmark not defined.
	Expected Result	Error! Bookmark not defined.
	Comments	Error! Bookmark not defined.
Annex E	Document Management	39
	ent History	39
Other In	formation	39

V7.0 Page 4 of 40

1 Introduction

1.1 Scope of document

This document is the specification of the IREG end-to-end functional capability tests for VoLTE Roaming using "S8HR (S8 Home Routed)" as defined in GSMA PRD IR.88 [5], IR.65 [6] and Short Message Service (SMS) over LTE relating to the international roaming of a User Equipment (UE), belonging to a home Public Mobile Network (HPMN) (a), to and within a visited PMN (VPMN) (b).

Whilst it is expected that roaming will be a bilateral activity between two PMNs, please note that this document is written in a unidirectional context. Hence roaming is taking place by a UE (a) to VPMN (b) only. There is no reference to a UE (b) visiting PMN (a).

To complete the IREG end-to-end functional capability tests for bilateral roaming, it is necessary to perform the tests in this document twice: In the second time the real identities of PMN (a) and PMN (b) are swapped.

GSMA IREG Permanent Reference Document (PRD) IR.23 [3] defines the scope and purpose of each stage of testing. GSMA PRD IR.88 [5] defines the technical guidelines for LTE Roaming.

This document does not cover:

- Testing of High Speed Packet Access/Long Term Evolution (HSPA/LTE) data roaming
- Diameter Testing
- Exchange of PMN numbering, addressing and routing data [see Stage 3: GSMA PRDPRD IR.23 [3]
- Testing of Transferred Account Procedure (TAP), billing applications and any
 inter-PMN financial statement; [see IDSWG PRD <u>TD.41 [2]</u>. However, the
 production of a Toll Ticketing file, to use in the TADIG Stage 3 testing is included.
- Definition of operation and maintenance procedures such as contact points for fault reporting and notification of planned works. [see Stage 3: GSMA PRD <u>IR</u> <u>23 [3]</u>

1.2 Objective of tests

The fundamental objective of this testing is to confirm the capability, and sample the quality of S8HR VoLTE Roaming services that mobile users will receive when roaming from their HPMN (a) to VPMN (b) in LTE. Consequently, the tests are restricted to top-level capability testing. There is no provocative or inopportune behaviour testing: this type of testing forms part of the Stage 1 testing [see GSMA PRD IR.23 [3].

Because the testing is at a top-priority, its scope includes checking the correct working of user features and any network features required by the HPMN. The scope also includes the confirmation of acceptable quality of transmission, absence of echo and call set-up delay.

The overall objective of the tests is to confirm that the functions and features, which are already known to operate correctly within each separate PMN, will also operate correctly for Inter-PMN roaming.

V7.0 Page 5 of 40

In addition to the handling of the tests itself the collection/comparison of charging information respective the generation of charging detailed records (CDR) is described.

The specific objectives are to prove that:

- "Registration" can be successfully completed for the UE (a) roaming to a VPMN (b).
- Incoming speech calls to the UE (a) can be handled by the HPMN (a) and the VPMN (b).

HPMN (a) successfully routing the call. VPMN (b) connecting the call.

• Outgoing speech calls by the UE (a) to the VPMN (b) are handled for:

Emergency calls Local calls to the VPMN (b) country

 Short Message Service is available between Home Country Service Centre and roamed mobile station.

If either the HPMN or VPMN contain Evolved Packet System (EPS) Network Entities which are supplied by more than one manufacturer, then the test cases should be repeated for each manufacturer.

The actual number of repetitions of the test cases is for bilateral agreement between the HPMN and VPMN. In order to maximize the efficiency of testing, the test cases have been specified to minimize the requirement for simultaneous joint activity by both PMN (a) and PMN (b). This concerns mainly the administration of mobile subscriber data in the HSS.

Accordingly, the program of testing forms three distinct components:

- i. HPMN(a) issues pre-programmed USIMs and programmes HSS
- ii. VPMN(b) performs tests
- iii. VPMN(b) and HPMN(a) discuss results

An associated optional objective is to use the Toll Ticketing function of the VPMN to generate a live data file, which is used by the TADIG Stage 3 testing. After transfer to the HPMN via TADIG processes, the HPMN may use the information from the test results to validate the details of the Toll tickets, however this is not part of the GSM Association IREG roaming testing.

V7.0 Page 6 of 40

1.3 Definition of Terms

Term	Description
APN	Access Point Name
CDR	Charging Detailed Record
CCITT	International Telegraph and Telephone Consultative Committee
CFNR	Call Forwarding No Reply
CLI	Calling Line Identity
CS	Circuit Switched
CSFB	Circuit-Switched Fallback
CW	Communication Waiting
DNS	Domain Name System
EENL	Extended Emergency Numbers List
ENL	Emergency Numbers List
EPC	Evolved Packet Core
EPS	Evolved Packed System
GPRS	Generic Packet Radio Access
GTP	GPRS Tunnelling Protocol
HSS	Home Subscriber Server
HPMN	Home Public Mobile Network
HSPA	High Speed Packet Access
HSS	Home Subscriber Server
IMS	IP Multimedia Subsystem
IMSI	International Mobile Subscriber Identity
IP	Internet Protocol
LEA	Law Enforcement Agency
LEMF	Law Enforcement Monitoring Facility
LI	Lawful Interception
LTE	Long Term Evolution
MME	Mobility Management Entity
MSISDN	Mobile Subscriber ISDN Number
P-CSCF	Proxy – Call Session Control Function
PDN	Packet Data Network
PGW	PDN Gateway
PIN	Personal Identification Number
PMN	Public Mobile Network
PSAP	Public-safety answering point
PSTN	Public Switched Telephone Network
PUK	PIN Unblocking Key

V7.0 Page 7 of 40

SIM	Subscriber Identity Module (for this document assumed to cover both USIM and ISIM)
SIP	Session Initiation Protocol
SMS	Short Message Service
SMSC	Short Message Service Centre
S-CSCF	Serving – Call Session Control Function
SIP	Session Initiation Protocol
SMS	Short Message Service
SMSC	Short Message Service Centre
TAP	Transferred Account Procedure
UE	User Equipment
URI	Uniform Resource Identifier
USIM	Universal Subscriber Identity Module
VPMN	Visited Public Mobile Network

1.4 Document Cross-References

	Document	
Ref	Number	Title
1	3GPP TR 21.905	Vocabulary for 3GPP Specifications
2	GSMA PRD <u>TD.41</u>	Testing the Transferred Account Procedure (TAP)
3	GSMA PRD <u>IR.23</u>	Organisation of GSM International Roaming Tests
4	GSMA PRD IR.92	IMS Profile for Voice and SMS
5	GSMA PRD IR.88	LTE and EPC Roaming Guidelines
6	GSMA PRD IR.65	IMS Roaming and Interworking Guidelines
7	GSMA PRD IR.67	DNS Guidelines for Service Providers
8	3GPP TS 23.228	IP Multimedia Subsystem (IMS); Stage 2
9	GSMA PRD TD.50	TAP Test Cases(TTC) for VoLTE Roaming Testing
10	GSMA PRD BA.27	Charging Principles
11	3GPP TS 23.167	IP Multimedia Subsystem (IMS) emergency sessions
12	GSMA PRD NG.119	Emergency communication for roamers
13	3GPP TS 23.401	GPRS enhancements for E-UTRAN access
14	GSMA PRD IR.38	LTE and EPC Roaming Testing
15	GSMA PRD IR.24	End to End Functional Capability Specification for Inter-PLMN Roaming (Stage 4 Testing)
16	3GPP TS 24.301	Non-Access-Stratum (NAS) protocol for Evolved Packet System (EPS); Stage 3
17	COMA DDD TO 22	, , , , , , , , , , , , , , , , , , ,
17	GSMA PRD TS.32	Technical Adaptation of Devices through Late Customization
18	3GPP TS 24.607	Originating Identification Presentation (OIP) and Originating Identification Restriction (OIR) using IP Multimedia (IM) Core Network (CN) subsystem; Protocol Specification

V7.0 Page 8 of 40

19	3GPP TS 24.608	Terminating Identification Presentation (TIP) and Terminating Identification Restriction (TIR) using IP Multimedia (IM) Core Network (CN) subsystem; Protocol specification
20	3GPP TS 24.610	Communication HOLD (HOLD) using IP Multimedia (IM) Core Network (CN) subsystem; Protocol specification
21	3GPP TS 24.229	Internet Protocol (IP) multimedia call control protocol based on Session Initiation Protocol (SIP) and Session Description Protocol (SDP); Stage 3
22	3GPP TS 24.147	Conferencing using the IP Multimedia (IM) Core Network (CN) subsystem; Stage 3
23	IETF RFC 3891	The Session Initiation Protocol (SIP) "Replaces" Header
24	3GPP TS 24.604	Communication Diversion (CDIV) using IP Multimedia (IM) Core Network (CN) subsystem; Protocol specification
25	3GPP TS 24.628	Common Basic Communication procedures using IP Multimedia (IM) Core Network (CN) subsystem; Protocol specification
26	3GPP TS 24.611	Anonymous Communication Rejection (ACR) and Communication Barring (CB) using IP Multimedia (IM) Core Network (CN) subsystem; Protocol specification
27	3GPP TS 24.605	Conference (CONF) using IP Multimedia (IM) Core Network (CN) subsystem; Protocol specification
28	3GPP TS 24.615	Communication Waiting (CW) using IP Multimedia (IM) Core Network (CN) subsystem; Protocol Specification

2 Test Cases

The structure for testing international voice roaming and SMS interworking in LTE are recommended to be divided in four groups:

- 1. Basic Service (Registration and Voice Call)
- 2. Emergency Service
- 3. Short Message Service (Point to point)
- 4. Lawful Interception
- 5. Supplementary Services

Supplementary Services provided for customers in HPMN (a) are independent from the VPMN (b). However, the test communication barring in roaming scenarios is required.

The GSMA PRD IR.25 tests can have two granularities for data volume measurement, based on APN or based on QCI. If a need of observation of the data volume is identified, e.g. for the rating purpose, the APN based measurement is a default setting where all data associated with QCI 1, 5, 8 are aggregated regardless of QCI values. Optionally, the QCI based data volume measurement can be configured on the individual QCI bearers for the data volume measurement.

Note: this IR.25 test book could be used to test all services or part of them (e.g.: emergency services only).

V7.0 Page 9 of 40

2.1 S8HR architecture

A high level architecture diagram of S8HR VoLTE Roaming Architecture is represented in Figure 2.1. PDN-GW (P-GW) and Proxy - Call Session Control Function (P-CSCF) are located in HPMN (a).

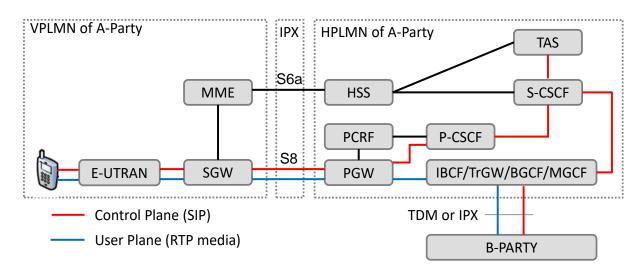


Figure 1: S8HR VoLTE Roaming Architecture

It is anticipated that it may be necessary to monitor both signalling messages and voice calls on any of the Network Entity interfaces shown in the diagrams. However, this is not a firm requirement for this test specification.

The results of the test cases shall be recorded in Annex A: Appendix IR25.xlsm.

The following roaming functions are included in the test cases defined within this PRD:

Functions	H/V	Section	Mand / Opt	Comments
VoLTE registration	H/V	2.2.1	M	Check QCI 5 bearer
VoLTE MOC / MTC	H/V	2.2.2	М	Check QCI 1 bearer + location
VoLTE call with local number	H/V	2.2.3	M	
SMSoIP MO / MT	H/V	2.3.1	0	Check location
Emergency call (UE detectable)	V	2.4.1	0	
Emergency call (non UE detectable)	H/V	2.4.2	0	Release by H IMS
Lawful Interception on original side	V	2.5.1	0	Null encryption for SIP signalling in roaming (to be specified in bilateral agreement)
Lawful Interception on terminator side	V	2.5.2	0	Null encryption for SIP signalling in roaming (to be specified in bilateral agreement)

V7.0 Page 10 of 40

Lawful Interception of forwarding call	V	2.5.3	0	Null encryption for SIP signalling in roaming (to be specified in bilateral agreement)
Supplementary Services	H/V	2.6	0	Provided by H-IMS

Table 1: List of Roaming Functions included in the Test Cases

NOTE: SMSoIP and IMS Emergency tests can be replaced with SMSoNAS and CSFB emergency respectively. The details are referred to in section 5.1.

GSMA PRD BA.27 [10] defines the charging principles for VoLTE Roaming and SMSoIP. VoLTE Roaming Charging Principles

Where charging by IMS APN, voice and SIP signalling will not be differentiated and both charged by data volume.

Where charging by QCI, voice is charged by differentiated QCI (QCI=1) and SIP signalling by QCI5, both can be charged by data volume. This allows differentiated charging between voice and signalling. [See section 11.6 of BA.27 [10])

SMSoIP Charging Principles

Where charging by IMS APN, SMS and SIP signalling will not be differentiated and both charged by data volume.

Where charging by QCI, SMS and SIP signalling by QCI5, both can be charged by data volume.

2.2 BASIC SERVICE TEST CASES

These test cases cover attachment, IMS registration and basic originating and terminating call.

2.2.1 IMS Registration of the UE1 (a)

2.2.1.1 Preconditions

- UE1 (a) contains Universal Subscriber Identity Module (USIM) of HPMN (a).
- HSS record contains basic and supplementary service information.
- No valid EMM contexts are established for UE1 (a).
- No valid PDN connection is established in the UE1 (a).
- One EPS bearer context subscription record exists in HSS (a) where UE1(a) has a subscription for IMS APN.

When enabling IMS voice roaming for a subscriber, the following subscription settings must be taken into account for the IMS well-known APN:

- Barring on "All Packet Oriented Services" is not active
- The P-CSCF internal database does not have the home network contact information.

The "VPMN Address Allowed" parameter in the HSS (a) must not be present or must be set to "NOTALLOWED (0)".

An HPMN must set IMS encryption / unencryption (via IPsec) per VPMN basis for its outbound roamers, to meet the VPMN's (local) regulatory requirements. For the LI purpose

V7.0 Page 11 of 40

in the visiting country, the HPMN P-CSCF (a) must set null encryption for IMS signalling for the outbound roaming UEs (a) in VPMN (b) [6].

2.2.1.2 Action

Power-up UE1 (a).

Perform network attachment and initial IMS registration through a P-CSCF in HPMN (a). Check EMM contexts in UE1 (a) and MME (b) for the IMSI/GUTI /MSISDN of UE1 (a).

Note: For the roaming scenario, EPC attachment occurs over LTE. For the non-roaming case, EPC attachment can occur over both LTE and WiFi access – see section 5.2.4.

2.2.1.3 Expected Result

PDN Connection (i.e. Default Bearer) for IMS APN is successfully established.

IMS registration is successfully completed.

Check SIP Bearer is correctly created using QCI=5.

Successful result if 200 OK arrives at the P-CSCF.

2.2.1.4 Comments

This test case confirms the operation of registration through the P-CSCF. It checks the support of the relevant Session Initiation Protocol (SIP) operations.

2.2.2 UE1 (a) Calls UE2 (a), Both Roamed in VPMN (b)

2.2.2.1 Precondition

UE1 (a) and UE2 (a) have attached successfully and established a PDN connection for IMS APN in VPMN (b).

UE1 (a) and UE2 (a) have succeeded in IMS Registration to HPMN(a).

2.2.2.2 **Actions**

UE1 (a) establishes call to UE2 (a).

Call answered and held for one minute.

Quality assessed

2.2.2.3 Expected Result

Successful result if the call is established in 30 seconds, and the call is stable in the unanswered and answered phases, and there is no perceptible echo to both users, and call remains in intelligible/high quality conversation phase for one minute.

Check that the Voice Media Bearer is correctly created using QCI=1 for mobile originating and terminating calls respectively.

2.2.2.4 Comments

This test case confirms Mobile Originated and Mobile Terminated call procedures for roamers.

V7.0 Page 12 of 40

2.2.3 UE1 (a) Calls to Local Number, UE3 (b)

2.2.3.1 Precondition

UE1 (a) is attached to VPMN (b) and has a IMS-APN PDN connectivity.

UE3 (b) is attached to VPMN (b).

2.2.3.2 Action

UE1 (a) calls UE3 (b) using non-international number format Call answered and held for one minute Quality assessed

2.2.3.3 Expected Result

Successful result if the call is established in 30 seconds, and the call is stable during the unanswered and answered phases, and there is no perceptible echo to both users, and call remains in intelligible/high quality conversation phase for one minute. See CCITT Rec P.84 Annex D for instructions on use of Quality Scales. This test will also confirm the correct delivery of Calling Line Identity (CLI) information (or lack thereof) or equivalent parameter in SIP message in a roaming scenario.

2.2.3.4 Comments

This test case confirms that the "Local Number Translation" procedure of IMS entities in HPMN that must support the handling of numbers in non-international format to route the call, as specified in 3GPP TS23.228 [8] and in GSMA PRD IR.65 [6].

2.3 SMS TEST CASES

2.3.1 Mobile Originated and Terminated Short Message Service (SMS-MO and SMS-MT)

2.3.1.1 Precondition

SMS- Mobile Originated / Terminated (MO/MT) Services is provisioned in HSS subscription. UE1 (a) and UE2 (a) are registered in VPMN (b).

UE1 (a) and UE2 (a) are both SMS over IMS capable.

UE1 (a) and UE2 (a) are camping on LTE.

UE1 (a) and UE2 (a) successfully completed IMS Registration.

2.3.1.2 Actions

Switch on UE1 (a). Switch off UE2 (a).

Use UE1 (a) to transmit a 160 character Short Message to UE2 (a) via the Home Country SMS - Service Centre with Message Waiting priority selected.

Switch on UE2 (a).

Await delivery of Short Message to UE2 (a) and check contents of Short Message with those transmitted.

2.3.1.3 Expected Result

Successful result if Short Message is correctly delivered within two (2) minutes of switching UE2 (a) on.

V7.0 Page 13 of 40

2.3.1.4 Comments

This test case confirms correct operation of SMS - Mobile Originated / Terminated Services including "Message Waiting" and "Note UE Present" procedures.

2.4 EMERGENCY TEST CASES

These test cases cover both UE detectable, non-UE detectable emergency calls. With reference to the test methodology in section 5, the tests cover both non-roaming and roaming scenarios.

2.4.1 UE Detectable Emergency call

2.4.1.1 Preconditions

UE1 (a) contains USIM of HPMN (a).

A barring of all outgoing calls is activated on the UE1 (a) for testing UE detectable Emergency Calls.

2.4.1.2 Actions

Power-up UE1 (a) and perform an emergency call to:

- 112 or 911
- A national emergency number of the local country, which is either the one of emergency numbers stored on the USIM and/or UE itself, or provided by the VPMN MME to the UE via the Emergency Number List and Extended Emergency Number List during the attach and Tracking Area Update procedures.

2.4.1.3 Expected Result

Successful result if calls are established with PSAP of the visited country or equivalent simulated PSAP.

2.4.1.4 Comments

This test checks the possibility to make an Emergency Calls both in the case of UE Detectable Emergency Calls.

The domain selection of an emergency session is referred to 3GPP TS 23.167, annex H [11].

The following Emergency Call options are possible, depending on the capabilities of UE, HPMN and VPMN (see also GSMA PRD NG.119 [12]):

CSFB Emergency Call (roaming / non-roaming)

IMS Emergency Call with Emergency Registration (non-roaming case).

IMS Emergency Call without Emergency Registration, i.e. anonymous IMS emergency call (requiring E-CSCF in VPMN) (roaming)

For the roaming case, the appropriate option needs to be specified in bilateral agreement between HPMN (a) and VPMN (b).

V7.0 Page 14 of 40

2.4.2 Non-UE Detectable Emergency call

2.4.2.1 Preconditions

As 2.4.1.1 plus,

Deactivate barring of all outgoing calls on UE1 (a) when testing non UE detectable Emergency Calls.

2.4.2.2 Actions

Power-up UE1 (a) and initiates a call to:

A national emergency number of the local country which is not detected by the UE to be a local emergency code.

Optionally perform a call to a short code of emergency service of HPMN.

2.4.2.3 Expected Result

The call attempt is recognised by the H-IMS to be a local emergency code and rejected with a response code, e.g. to utilize the SIP 380 Alternative Service informing the UE that call should be re-attempted as an emergency call. On receipt of the response code, the UE behaves as in section 2.4.1 and completes the call.

In the roaming scenario, the HPMN IMS is assumed to be aware of local emergency codes in the VPMN as part of the roaming agreement.

A short code service in the HPMN would be terminated successfully in the HPMN.

2.4.2.4 **Comments**

This test checks the possibility to make the Emergency Calls in the case of non UE detectable Emergency Calls. The handling of non UE detectable Emergency Calls is defined in GSMA PRD NG.119 [12] section 2.4.3.

2.5 LAWFUL INTERCEPTION TEST CASES

Disabling encryption for IMS signaling is a precondition for all LI test cases in VPMN.

2.5.1 Lawful Interception on originator side

2.5.1.1 Preconditions

UE1 (a) and UE2 (a) are attached to VPMN (b) and have IMS-APN PDN connectivity, UE1 (a) is targeted for Lawful Interception,

To enable lawful interception within VPMN (b), the P-CSCF (a) in HPMN (a) must set null encryption for IMS signalling at the outbound UE1 (a) and UE2 (a) in VPMN (b).

2.5.1.2 Actions

UE1 (a) establishes call to UE2 (a).

Call answered and held for five minutes.

V7.0 Page 15 of 40

2.5.1.3 Expected Result

Call and Context Information is available in LEMF

2.5.1.4 Comments

In most cases the LEMF is situated within the LEA. In those cases, test has to be supported and result verified by LEA experts.

2.5.2 Lawful Interception on terminator side

2.5.2.1 Preconditions

UE1 (a) and UE2 (a) are attached to the VPMN (b) and have IMS-APN PDN connectivity. UE2 (a) is targeted for Lawful Interception

To enable lawful interception within VPMN (b), the P-CSCF (a) in HPMN (a) must set null encryption for IMS signalling at the outbound UE1 (a) and UE2 (a) in VPMN (b).

2.5.2.2 Actions

UE1 (a) establishes call to UE2 (a).

Call answered and held for five minutes.

2.5.2.3 Expected Result

Call and Context Information is available in LEMF

2.5.2.4 **Comments**

In most cases the LEMF is situated within the LEA. In those cases, test has to be supported and result verified by LEA experts.

2.6 SUPLLEMENTARY SERVICES TEST CASES

These optional test cases cover a number of MMTEL supplementary services. See annex D.3.

3 Equipment & Networks Requirements

3.1 User Equipment Requirement

UEs are supplied based on the bilateral agreement between HPMN (a) and VPMN (b). Two LTE compatible USIMs supplied by HPMN (a). The supply of additional USIMs may be agreed by the HPMN(a) and VPMN(b), typically for the purposes of:

Spare cards in case of failure.
Allocation from different HSSs if applicable.

• One USIMs supplied by VPMN (b).

The device service profile of the UEs supplied for testing, as well as each value deviation of the relevant IMS configuration parameters [4] from that service profile must be specified.

It is expected that manual selection will be used to select the VPMN (b) when using the USIMs supplied by the HPMN (a). To facilitate the subsequent automatic selection, it is

V7.0 Page 16 of 40

required that bits b6 and b5 of byte 2 of the USIM Service Table (Data-field 38) be set to "1", and the chosen the VPMN that is in the PMN Selector (Data-field 30).

In order to replicate the service that general roamers will encounter, it is required that any USIM used in the tests must have one access class out of the classes 0-9 defined. No other access class (for example 10 or 11-15) must be defined.

It is recommended that on any new USIM the Location Update Status field is set to "Status not updated" before the tests start (bit b2 set to "0" and bit b1 set to "1", of byte 11 of Datafield 7E).

3.2 Test Equipment Requirement

Clock capable of being used to allow testing personnel to record call start and chargeable start (that is, answer) time of calls to an accuracy of better than five seconds. If possible, the clock must be adjusted to be in alignment with the clock of MME in VPMN (b) which is used for the Toll Ticketing function. Stopwatch capable of measuring perceived chargeable duration of calls to an accuracy of one second. Packet counter can be prepared as appropriate application installed in UE or Network entities.

The availability of a S6a, S8, and DNS interface monitoring equipment is highly advisable. HPMN may have monitoring equipment in its IMS entities such as P-CSCF, S-CSCF and TAS. It is not mandatory but may be useful for VPMN to have packet analyser that can extract SIP signalling being exchanged over GTP tunnels. SIP traces are supposed to be located between P-CSCF and UE. GTP traces are supposed to be located between P-GW and S-GW.

If a system simulator is used as a test device for testing, it must:

- Select a correct test suite based on the HPMN and VPMN evolving type in accordance with the section 5.1,
- Simulate one of the device service profiles assigned by the HPMN and identify the deviation of the IMS configuration parameters in accordance with the section 5.2.

3.2.1 Specific Test Equipment Requirement for Emergency Call Testing

The availability of an IP and SIP protocol analyser able to show SIP messages is highly advisable.

3.3 Prerequisite of the Network Entities

3.3.1 Prerequisite of the Visited Network Entities

For the VPMN and HPMN to enable S8HR VoLTE roaming, the following conditions must be fulfilled in the EPC and E-UTRAN as specified in GSMA PRD IR.88 [5]. Conditions in IMS are not listed. The VPMN must support the following VoLTE capabilities:

SIP Bearer with QCI=5;

Voice media bearer with QCI=1;

if videocall is supported, then Video media bearer with QCI=2 in case HPMN (a) decides to use GBR bearer, or any non-GBR QCI value.

V7.0 Page 17 of 40

(HPMN and VPMN should agree on another QCI value for videocall if VPMN does not support QCI value of two (2).)

Indication from EUTRAN to the UE on "*ims-EmergencySupport*" in SIB1 cell broadcast Indication from MME to the UE "IMS VoPS Supported Indicator = supported" Indication from MME to the HSS "Homogeneous Support of IMS Voice over PS" based on the conditions specified in 3GPP TS 23.401[13]

Identifying which evolving type the VPMN belongs to.

3.3.2 Prerequisite of the Home Network Entities

For the VPMN and HPMN to enable S8HR VoLTE roaming, HPMN must support the following VoLTE capabilities:

SIP Bearer with QCI=5;

Voice media bearer with QCI=1; and

Video media bearer with QCI=2 (or non-GBR QCI).

Identifying which evolving type the HPMN belongs to

Identifying which device service profile the HPMN provisions to the UEs and identifying the deviation of the IMS configuration parameters from that profile.

As ARP settings are exclusively related to the VPMN service prioritization strategy and may change from one VPMN to another, HPMN should agree with VPMN on a right Priority Level (PL) value to set on IMS default bearer and dedicated bearer in order to ensure that its sessions will be handled with the right priority. QoS (QCI, ARP, AMBR) values should be agreed between HPMN and VPMN.

3.3.3 Additional prerequisite for Emergency Call testing

For the VPMN and HPMN to enable Emergency Calls for non UE detectable emergency numbers based on Emergency Number Lists, the VPMN must support the following capabilities:

ENL in MME

Optional EENL in MME

For the VPMN and HPMN to enable Emergency Calls for non UE detectable emergency numbers based on SIP 380 Alternative Response, the HPMN must support the following capabilities:

VPMN specific emergency number lists in P-CSCF

4 Pre-Testing Data Exchange

It is necessary for the two PMNs to have exchanged the pre-testing data defined in this Section prior to the commencement of testing.

4.1 Testing Contact Information

The following test Co-ordination contact information should be exchanged by both PMNs:

names, telephone numbers, fax numbers, and email address.

V7.0 Page 18 of 40

4.2 USIM associated data supplied by PMN(a)

The following information as stored in the SIM and/or HSS is required individually for each of the two SIMs.

- PIN, PUK/ (SUPER PIN).
- IMSI
- MSISDN
- Basic Service Subscription Information
- Public User Identities

V7.0 Page 19 of 40

5 Test Methodology

VoLTE testing is based on the device-network relationship (defined in GSMA PRD IR.92 [4]). Some devices are certifying the network usage. Roaming eco-system also involves device-network (visited and home). For testing purposes, simulators can be implemented at device and network side. Figure 2 shows a VoLTE test ecosystem.

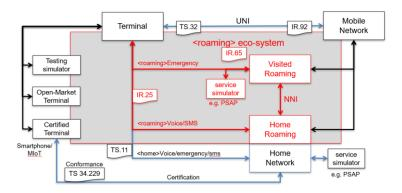


Figure 2: VoLTE Test Ecosystem

To streamline VoLTE test and to reduce device test overhead, it is recommended to break down the VoLTE roaming and non-roaming test in two stages – network test prior device test. The two testing parts complement each other and cannot replace each other.

5.1 VoLTE Network Test

Network test is initially to prove the network by using a commercially available test tool as a reference test system with suitable test suites / test cases following present IR.25. The test system is shown as testing simulator and/or service simulator in the Figure 2 above.

For VoLTE Network Test, the reference test tool is assumed to be configured in one of the device service profiles in accordance with the IMS settings of the home IMS network. The IMS settings are described in Annex B.

5.1.1 Evolution of VoLTE networks under Test

From the service testing view, a VoLTE network (N/W) can be in one of the VoLTE service evolving stages or types. Starting from LTE (type 0), four VoLTE network types (1 - 4) are identified in table 2.

N/W Type	0	1	2	3	4
Voice	legacy	IMS	IMS	IMS	IMS
SMS	legacy	legacy	IMS	legacy	IMS
Emergency	legacy	legacy	legacy	IMS	IMS
Test suite (TS)	0	1	2	3	4

Table 2: VoLTE network types

NOTE: It is assumed that a legacy N/W offering CSFB voice also supports CSFB emergency call.

The test suites correspond to the above N/W Types and defined as:

V7.0 Page 20 of 40

- 1. Test suite0 CSFB Voice, SMSoNAS, CSFB Emergency
- 2. Test suite1 VoLTE, SMSoNAS, CSFB Emergency
- 3. Test suite2 VoLTE, SMSoIP, CSFB Emergency
- 4. Test suite3 VoLTE, SMSoNAS, IMS Emergency
- 5. Test suite4 VoLTE, SMSoIP, IMS Emergency

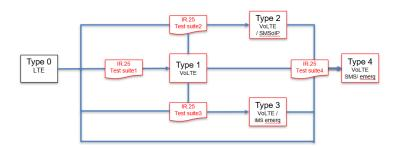


Figure 3: VoLTE evolving types & test suites applied

The test suites in figure 3 provide an evolution path of the VoLTE networks from type 0 towards one of the four types (1 - 4).

Referenced to GSMA PRD IR.38 [14], 3.2.3, an SMSoSGs test case is required by Test Suite1 & Test Suite3. Referenced to GSMA PRD IR.24 [15], 2.2.1 (i), a CSFB emergency test case is required by Test Suite1 & Test Suite2. To build Test Suite0 two CSFB Voice test cases are defined in IR.38 [14], section 3.2.1 and 3.2.2. The test suites ensure that the voice, SMS and emergency services can be tested in the different IMS network types.

The test suites ensure that the voice, SMS and emergency services can be tested:

5.1.2 VolTE roaming test between two VolTE evolving network types

If a VoLTE roaming is established between two types of VoLTE network, the table 3 shows which test suite (TS) abovementioned is selected for VoLTE roaming test.

VoLTE S8HR roamii	ng A to B	HPMN-A	VoLTE N/W Ty	ре
		0	1 or 3	2 or 4
VPMN-B	0	TS0	TS0	TS0
VoLTE N/W Type	1 or 2	TS0	TS1	TS2
	3 or 4	TS0	TS3	TS4

Table 3: Test suite (TS) Selection

V7.0 Page 21 of 40

- It is assumed:SMSoIP service via S8HR is independent from VPMN-B,
- UE detectable emergency service is served by VPMN-B,
- Non-UE detectable emergency service is managed by HPMN-A with 380 Alternative Service

For example, the Test suite2 (TS 2) is applied to the roaming test if a device from a Type2 HPMN (A) is outbound roaming in a Type1 VPMN (B). The S8 home-routed VoLTE and SMSoIP services as well as the CSFB Emergency service in the VPMN (B) are tested.

Another example is when a device from a Type2 HPMN (A) is outbound roaming in a Type3 VPMN (B). Either Test suite4 is applied. 3GPP TS 23.167 [11] Annex H specifies that a VoLTE capable UE supports the IMS emergency and CSFB emergency calls and can select the emergency domain accordingly in the ATTACH or RAU procedure.

5.2 Device Test

5.2.1 Device Service Profiles

Based on the IMS configuration parameters defined in GSMA PRD TS.32 [16] section 3.9, six standard device service profiles are defined to provide the device functionally interoperability test in non-roaming at home and in roaming (referred in short as device test). The profiles cover:

- 2 x Voice over LTE profiles,
- 2 x Voice & SMSoIP over LTE profiles,
- 2 x Voice & SMSoIP over WiFi profiles.

The defined profile details are provided in Annex B.

5.2.2 Device Test Selection (roaming)

A device must be tested in the roaming scenario taking account of all device profiles and all network type combinations. The test selection for a device in the roaming case is shown in table 4 below.

HPMN-A VoLTE	Device service profile	VPMN-B VoLTE network type		
network type		1 or 2	3 or 4	
1 or 3	Voice-1 or Voice-2	TS1	TS3	
2 or 4	Voice&SMS-1 or Voice&SMS-2	TS2	TS4	
	VoWiFi&SMS-1 or VoWiFi&SMS -2	TS2	TS4	

Table 4: Device Test selection in roaming from A to B

NOTE: All roaming tests are assumed to use LTE access only and thus absence of wireless test part contained in TS2w/TS4w in table 4.

V7.0 Page 22 of 40

5.2.3 Device profile differences

The differentiation between the voice profiles is characterised by the following IMS configuration parameters in GSMA PRD IR.92 [4]:

URI derivation, Reliable 18x, Home/Geo-Local, Voice / Voice & Video, Codec options.

The differentiation between Voice and Voice & SMS profiles is characterised by the IMS configuration parameter:

Enabling SMS.

The differentiation between LTE and WiFi Profiles, as well as between the WiFi profiles is characterised by the following IMS configuration parameters:

PS Voice Preference, HO settings (WLAN to LTE).

5.2.4 Parameters impacting roaming

Independent from the device profiles, the setting following IMS configuration parameters has impact on roaming test:

Policy on local numbers,
Media type restriction policy when roaming,
PS Voice Preference Indicator when roaming,
XCAP PS Data Off Exempt,
MMTEL Voice PS Data Off Exempt,
Device Management PS Data Off Exempt,
SMS over IP PS Data Off Exempt,
USSI_PS Data Off Exempt,
PRE AND POST CALL DATA OFF,
MMTEL Video PS Data Off Exempt,
Allow Handover of IMS PDN connection from WLAN to LTE,

RCS VoLTE Single Registration

V7.0 Page 23 of 40

Annex A Appendix IR25.xIsm

This annex contains IR.25 testbook. The test cases / test suites have been designed to apply to VoLTE non-roaming and roaming test.



V7.0 Page 24 of 40

Annex B Device Service Profiles

The six device service profiles are defined in the attached sheets.



B.1 Device test suites

The device test deploys the same test suites defined in section 5.1.1. The behaviours of the networks in the test suites are simulated in a test lab, while the device is under test.

B.2 Test Suite Selection (non-roaming)

A device must be tested against all device service profiles and across all network types. The device EPS attach behaviours are referred to Annex C1. The test selection for a device in the non-roaming case is shown in table 5 below.

		Home VoLTE network type			
		1	2	3	4
Device service profiles	Voice-1 or Voice-2	TS1	-	TS3	-
	Voice&SMS-1 or Voice&SMS-2	-	TS2	-	TS4
	VoWiFi&SMS-1 or VoWiFi&SMS - 2	-	TS2w		TS4w

Table 5: Device Test selection (non-roaming)

- NOTE 1: The profiles Voice-1 and Voice-2 are not applicable to Network Types 2 & 4. The remaining profiles are not applicable to Network Types 1 & 3.
- NOTE 2: The profile TS2w/TS4w refers to TS2/TS4 with the difference that the UE attaches to the EPC via S2b using untrusted WLAN IP access.

V7.0 Page 25 of 40

Annex C LTE-EPS network settings and EPS attach procedure

This section describes the UE and N/W test requirements for the attach procedure as determined by the device service profiles (see section 5.2.1) and N/W types (see section 5.1.1).

All test requirements in this section are based on an assumption that the UE is authorised to access the EPS N/W.

C.1 Device Test Requirements

A UE with a Type0 HPMN does not use IMS and does not have a device service profile (i.e. IMS Enabled=No). Such a UE requests a combined EPS /IMSI attach including Voice Domain Preference & UE's Usage Setting indicating "Voice Centric" and "CS Voice Only".

A UE with device service profiles Voice-1 or Voice-2 must request a combined EPS attach (combined TA/LA updating) with Additional Update Type set to "SMS only".

A UE with device service profile Voice&SMS-1, Voice&SMS-2, VoWiFi&SMS-1 and VoWiFi&SMS-2 must request an EPS attach (TA updating).

For all device service profiles, the UE must include the Voice Domain Preference & UE's Usage Setting indicating "Voice Centric" and "PS Voice Preferred, CS Voice Secondary".

All UEs must support IMS emergency call and CSFB emergency call and correctly prioritise and select the PS or CS domain to initial emergency session based on the UE attach status to PS and CS domains and the network support for IMS emergency and IMS voice over PS (Ref. to TS 23.167 [11], Annex H.5).

V7.0 Page 26 of 40

C.2 Network Test Requirements for N/W type 0 - 4

C.2.1 Network setting in non-roaming

Table 6 shows the N/W settings and EPS attach result based on the Network Type (see section 4.1.1) in the non-roaming scenario.

VoLTE Network	LTE/EPS ne	twork setting			
Туре	EPS attach result	Additional information of attach accept	EPS N/W feature support / IMSVoIP	EPS N/W feature support / EMC BS	EUTRA SIB1 cell broadcast / ims- EmergencySupport
0	Combined EPS/IMSI attach	Absent	No		
1	Combined EPS/IMSI attach	SMS only + a non- broadcast LAI		No	Absent
2	EPS only	CS Fallback not preferred/ Absent (Note)	Yes		
3	Combined EPS/IMSI attach	SMS only + a non- broadcast LAI		Yes	Present
4	EPS only	Cause #18 (CS domain not available)/ Absent (Note)			

Note: Additional attach type is set to CS Fallback not preferred or EMM cause is set to Cause #18 if the UE requests a combined EPS/IMSI attach, otherwise the IE is absent.

Table 6: LTE/EPS network setting and Attach Result (non-roaming)

C.2.2 Network setting in roaming

Table 7 is used to determine the LTE/EPS N/W settings of VPMN in the EPS attach or TAU procedures for inbound VoLTE roaming. In the table, the setting of the three columns of a VPMN for 'EPS attach result', 'Additional information of attach accept' and 'EPS N/W feature support IMSVoIP' are determined by the HPMN Type of the inbound VoLTE roamers and determined by the S8HR VoLTE Roaming agreement (specifically SMS interworking and Voice interworking parameters). The setting of the two columns, 'EPS N/W feature support EMC BS' and 'EUTRA SIB1 cell broadcast *ims-EmergencySupport*', are determined by the VPMN N/W Type.

V7.0 Page 27 of 40

VPMN-B	HPMN- A	VPMN-B L	TE/EPS netwo	ork setting		
Туре	Туре	EPS attach result	Additional information of attach accept	EPS N/W feature support / IMSVoIP	EPS N/W feature support / EMC BS	EUTRA SIB1 cell broadcast / ims- EmergencySupport
0	0, 1, 2, 3 or 4	Combined EPS/IMSI attach	Absent	No	No	Absent
1 or 2	0	Combined EPS/IMSI attach	Absent	No		Absent
	1 or 3	Combined EPS/IMSI attach	SMS only + a non- broadcast LAI	Yes	No	
	2 or 4	EPS only	CS Fallback not preferred/ Absent (Note)			
3 or 4	0	Combined EPS/IMSI attach	Absent	No		
	1 or 3	Combined EPS/IMSI attach	SMS only + a non- broadcast LAI			
	2	EPS only	CS Fallback not preferred/ Absent (Note)	Yes	Yes	Present
	4	EPS only	Cause #18 (CS domain not available) /Absent (Note)			

Note: Additional attach type is set to CS Fallback not preferred or EMM cause is set to Cause #18 if the UE requests a combined EPS/IMSI attach, otherwise the IE is absent.

Table 7- VPMN-B LTE/EPS network setting for inbound roamer from HPMN-A

The networks of Type 1-4 must accept a combined EPS/IMSI attach for the inbound roamers from N/W Type 0.

Irrespective of non-roaming/roaming and N/W Type, the N/W must accept an EPS attach request from the UE.

Irrespective of non-roaming/roaming and N/W Type, on receipt of a combined EPS/IMS attach request from a VoLTE capable UE:

V7.0 Page 28 of 40

- if the UE sets Additional update type to SMS Only in the combined attach request the N/W must accept combined EPS/IMS attach with Additional attach type set to SMS Only and allocate a non-broadcast LAI as described in 3GPP TS 24.301 [16], section 5.5.1.3.4.2,
- determined by the VPMN N/W Type and/or the VoLTE Roaming agreement, the N/W must accept the attach via one of the following options:
 - combined EPS/IMS attach with Additional attach type set to SMS Only and allocate a non-broadcast LAI, or
 - EPS Only attach with Additional attach type set to CS Fallback not preferred (as described in 3GPP TS 24.301 [16], section 5.5.1.3.4.2), or
 - EPS Only attach with EMM cause set to Cause #18 CS domain not available as described in 3GPP TS 24.301 [16], section 5.5.3.3.4.3.

In both the combined and EPS attach procedures the N/W must inform the UE about the support of specific features, such as IMS voice over PS session and emergency bearer services.

The EUTRA SIB1 cell broacast *ims-EmergencySupport* indicates whether the cell supports IMS emergency bearer services via EPC for UEs in limited service mode. If this indicator is absent, IMS emergency call via EPC is not supported by the network in the cell for UEs in limited service mode.

V7.0 Page 29 of 40

Annex D Non-Roaming Network Test (home test)

The test methodology, as described in section 5, requires the testing of the non-roaming scenario prior to the roaming scenario.

The non-roaming test consists of the network test and device test. The latter is described in Annex B.

The network test in non-roaming deploys the same test suites as the roaming test specified in 5.1.1. Depending upon the home VoLTE network type, the test suite selection is referred to table 2 in 5.1.1.

MMTel Supplementary Services features and requirements in IR.92 [4], section 2.3 need to be covered in the test.

D.1 Non-roaming test cases

Functions	H/V	Section	Mand / Opt	Comments
VoLTE registration	Н	2.2.1	М	Check QCI 5 bearer
VoLTE MOC / MTC		2.2.2	М	Check QCI 1 bearer + location
VoLTE call with local number	Н	2.2.3	М	
SMSoIP MO / MT	Н	2.3.1	0	Check location
Emergency call (UE detectable)	Н	2.4.1	0	
Emergency call (non UE detectable)	Н	2.4.2	0	Release by H IMS
Emergency call (foreign SIM, no VoLTE roaming agreement)	Н	D.4.1	0	
Emergency call (foreign unauthenticated SIM)	Н	D.4.2	0	
Emergency call (SIM-less)	Н	D.4.3	0	
Lawful Interception on original side	Н	2.5.1	0	
Lawful Interception on terminator side	Н	2.5.2	0	
Lawful Interception of forwarding call	Н	D.2	0	
OIP	Н	D.3.1	0	Provided by H-IMS
TIP	Н	D.3.2	0	Provided by H-IMS
Communication Hold	Н	D.3.3	0	Provided by H-IMS
Conference	Н	D.3.4	0	Provided by H-IMS
Communication Forwarding on No Reply	Н	D.3.5	0	Provided by H-IMS
Incoming Communication Barred (all calls)	Н	D.3.7	0	Provided by H-IMS
Outgoing Communication Barred (all calls)	Н	D.3.7	0	Provided by H-IMS

V7.0 Page 30 of 40

Outgoing Communication Barred (international calls)	Н	D.3.8	0	Provided by H-IMS
Communication Waiting (CW)	Н	D.3.9	0	Provided by H-IMS

Table 8 – List of non-roaming test cases

D.2 Lawful Interception of forwarded call

D.2.1 Preconditions

- 1. UE1 (a), UE2 (a) and UE3 (a) are attached to HPMN and have IMS-APN PDN connectivity.
- 2. UE2 (a) has call forwarding active to UE3 (a)
- 3. UE2 (a) is targeted for Lawful Interception

D.2.2 Actions

- 1. UE1 (a) establishes call to UE2 (a).
- 2. Call answered and held for five minutes.

D.2.3 Expected Result

1. Call and Context Information is available in LEMF

D.2.4 Comments

In most cases the LEMF is situated within the LEA. In those cases, test has to be supported and result verified by LEA experts.

D.3 SUPPLEMENTARY SERVICES TEST CASES

These optional test cases cover a number of MMTEL supplementary services.

D.3.1 OIP

D.3.1.1 Preconditions

- UE1, UE2 are both registered as in section 2.2.1.
- UE2 is provisioned with the OIP service as described in 3GPP TS 24.607 [18].
- UE1 is not provisioned with the OIR service.

D.3.1.2 Actions

Initiate a call from UE1 to UE2 as described in section 2.2.2.

D.3.1.3 Expected Result

- As section 2.2.2.
- Ensure that the caller's number is conveyed to UE2 for display to the user.

V7.0 Page 31 of 40

D.3.1.4 Comments

This test case confirms that the OIP is applied correctly by H-IMS.

D.3.2 TIP

D.3.2.1 Preconditions

- UE1, UE2 are both registered as in section 2.2.1.
- UE1 is provisioned with the TIP service as described in 3GPP TS 24.608 [19].
- UE2 is not provisioned with the TIR service.

D.3.2.2 Actions

• Initiate a call from UE1 to UE2 as described in section 2.2.2.

D.3.2.3 Expected Result

- As section 2.2.2.
- Ensure that the callee's number is conveyed to UE1 for display to the user.

D.3.2.4 Comments

This test case confirms that the TIP is applied correctly by H-IMS.

D.3.3 Call Hold

D.3.3.1 Preconditions

- UE1 and UE2 are both registered as in section 2.2.1.
- There is an active session between UE1 and UE2 as described in section 2.2.2.
- UE1 is provisioned with the Communication Hold service as described in 3GPP TS 24.610 [20].

D.3.3.2 Actions

- UE1 places the active session on hold by sending a re-INVITE or UPDATE indicating send only media.
- A SDP offer/answer exchange occurs and the active session is placed on hold.
- Optionally, the Network may play an on-hold announcement to the held party.
- After 30 seconds, the active session is resumed via UE1 sending a re-INVITE or UPDATE indicating both way media.
- A SDP offer/answer exchange occurs and the active session is resumed and the onhold announcement (if applicable) is disconnected.

D.3.3.3 Expected Result

Session is held with optional Network provided indication.

V7.0 Page 32 of 40

• After 30 seconds, the active session is resumed and both way speech is re-enabled.

D.3.3.4 Comments

This test case confirms that an active session can be held and restored.

D.3.4 Conference Call

D.3.4.1 Preconditions

- UE1, UE2 and UE3 are all registered as in section 2.2.1.
- There is an active session between UE1 and UE2 as described in section 2.2.2.
- UE1 is provisioned with the conference service as described in 3GPP TS 24.605 [27] and aware of the URI of the IMS Conference Server via the configuration parameter in GSMA PRD TS.32 [17].

D.3.4.2 Actions

- UE1 puts the active session with UE2 on hold as described in annex D.3.3.
- UE1 creates a conference focus as described in subclauses 5.1.2A and 5.1.3 of 3GPP TS 24.229 [21].
- UE1 invites UE2 to the conference by sending a REFER request to the conference focus as described in 3GPP TS 24.147 [22]. UE1 include the Replaces header in the header portion of the SIP URI of the Refer-to header of the REFER request which identifies the active dialog that is replaced by the ad-hoc conference.
- The conference focus initiates a session to UE2.
- On receipt of the invite from the conference focus including the SIP Replaces header, UE2 shall apply the procedures described in RFC 3891 [23] and re-assign the resources of the matched dialog to the new INVITE, and release the existing dialog with UE1.
- UE1 invites UE3 to the conference by sending a REFER request to the conference focus as described in 3GPP TS 24.147 [22].
- The conference focus initiates a session to UE3.

D.3.4.3 Expected Result

- A 3-way conference is established.
- · Quality is assessed.
- The original 2-party session between UE1 and UE2 is released.

D.3.4.4 Comments

This test case confirms that a multi-party conference can be established with (at least) 3 parties connected together.

V7.0 Page 33 of 40

D.3.5 Communication Forwarding on No Reply (CFNR)

D.3.5.1 Preconditions

- UE1, UE2 and UE3 are all registered as in section 2.2.1.
- UE2 is provisioned with the CFNR service as described in 3GPP TS 24.604 [24].
- The CFNR service is activated as described in 3GPP TS 24.604 [24].

D.3.5.2 Actions

• Initiate a call from UE1 to UE2 as described in section 2.2.2.

D.3.5.3 Expected Result

- The call progresses to the alerting stage but is not answered.
- The CFNR timer expires and a CANCEL is sent to UE2 to terminate the dialog and stop the ringing on UE2.
- The call is forwarded to UE3. The SIP INVITE arriving at UE3 contains a SIP History-Info header compliant with 3GPP TS 24.604 [24].
- A 181 (Call is being diverted) provisional response is sent to UE1 with SIP History-Info header complaint with 3GPP TS 24.604 [24].
- The Network may optionally provide an announcement to UE1 in order to inform about the diversion, in accordance with the procedures as described in 3GPP TS 24.628 [25].
- Call answered by UE3 and held for one minute.
- · Quality assessed

D.3.5.4 Comments

This test case confirms that CFNR service is applied correctly by H-IMS of UE2.

D.3.6 Incoming Communication Barring (all calls)

D.3.6.1 Preconditions

- UE1, UE2 are both registered as in section 2.2.1.
- UE2 is provisioned with the incoming call barring (all calls) service as described in 3GPP TS 24.611 [26].
- The incoming calls barring (all calls) service is activated as described in 3GPP TS 24.611 [26].

D.3.6.2 Actions

• Initiate a call from UE1 to UE2 as described in section 2.2.2.

V7.0 Page 34 of 40

D.3.6.3 Expected Result

- The originating user can receive a suitable end of call indication as described in 3GPP TS 24.628 [25].
- The call attempt is rejected and UE1 receives a SIP 603 (decline) response and the session terminates.

D.3.6.4 Comments

This test case confirms that the incoming call barring service is applied correctly by H-IMS.

D.3.7 Outgoing Communication Barring (all calls)

D.3.7.1 Preconditions

- UE1, UE2 are both registered as in section 2.2.1.
- UE1 is provisioned with the outgoing call barring (all calls) service as described in 3GPP TS 24.611 [26].
- The outgoing calls barring (all calls) service is activated as described in 3GPP TS 24.611 [26].

D.3.7.2 Actions

Initiate a call from UE1 to UE2 as described in section 2.2.2.

D.3.7.3 Expected Result

- The originating user can receive a suitable end of call indication as described in 3GPP TS 24.628 [25].
- The call attempt is rejected and UE1 receives a SIP 603 (decline) response and the session terminates.

D.3.7.4 Comments

This test case confirms that the outgoing call barring service is applied correctly by H-IMS.

D.3.8 Outgoing Communication Barring (international calls)

D.3.8.1 Preconditions

- UE1, UE2 are both registered as in section 2.2.1.
- UE1 is provisioned with the outgoing call barring (international calls) service as described in 3GFPP TS 26.611 [26].
- The outgoing calls barring (all calls) service is activated as described in 3GPP TS 24.611 [26].

D.3.8.2 Actions

• Initiate a call from UE1 to UE2 as described in section 2.2.2. The target UE2 is served by a network in a different country from the HPMN of UE1.

V7.0 Page 35 of 40

D.3.8.3 Expected Result

- The originating user can receive a suitable end of call indication as described in 3GPP TS 24.628 [25].
- The call attempt is rejected and UE1 receives a SIP 603 (decline) response and the session terminates.

D.3.8.4 Comments

This test case confirms that the outgoing call barring service (international calls) is applied correctly by H-IMS.

D.3.9 Communication Waiting (CW)

D.3.9.1 Preconditions

- UE1, UE2 and UE3 are both registered as in section 2.2.1.
- There is an active session between UE1 and UE2 as described in section 2.2.2.
- UE1 is provisioned with the terminal based CW service as described in 3GPP TS 24.615 [28].

D.3.9.2 Actions

- UE3 places a call to UE1.
- The INVITE from UE1 is sent to UE3 as described in annex A.2 of 3GPP TS.24.615 [28].
- A SDP offer/answer exchange occurs followed by a 180 (Ringing) being sent from UE1 to UE3 containing the Alert-Info header indicating the CW service. UE1 also provides a CW indication to the user.
- On receipt of the 180 (Ringing) response with the Alert-Info header indicating the CW service, the Network may optionally provide an announcement to UE3 in order to inform about the CW, in accordance with the procedures as described in 3GPP TS 24.628 [25].
- On receipt of the 180 (Ringing) response with the Alert-Info header indicating the CW service, UE3 may indicate to the user that the outgoing communication is being treated as a waiting communication.
- The user accepts the waiting communication and UE1 sends a 200 OK (Invite) response to UE3. The existing communication between UE1 and UE2 can be either placed on hold (see annex D.3.3) or else released.

D.3.9.3 Expected Result

- There is an active session between UE1 and UE3.
- UE2 is either on hold or else has been released.

V7.0 Page 36 of 40

D.3.9.4 Comments

This test case confirms that terminal-based CW is supported on UE1.

D.4 Additional HPMN-only Emergency Call Tests

D.4.1 UE Detectable Emergency call (no VoLTE Roaming Agreement)

D.4.1.1 Preconditions

As section 2.4.1.1. In this case, there is no VoLTE Roaming agreement in place.

D.4.1.2 Actions

As section 2.4.1.2.

D.4.1.3 Expected Result

The UE must attempt the emergency call. It is a matter of Network Policy and local regulation in the HPMN as to whether emergency calls are permitted if there is no VoLTE roaming agreement. Therefore, dependent on network policy and local regulation, the call attempt may result in a successful call establishment with the PSAP of the HPMN or equivalent simulated PSAP, or in a call rejection.

D.4.1.4 Comments

As section 2.4.1.4 with no VoLTE Roaming agreement in place. Whether the call is successfully established in subject to the Network Policy and local regulation of the HPMN.

D.4.2 UE Detectable Emergency call (Unauthenticated SIM)

D.4.2.1 Preconditions

As section 2.4.1.1. In this case, there is no roaming agreement in place and the SIM cannot be authenticated.

D.4.2.2 Actions

As section 2.4.1.2.

D.4.2.3 Expected Result

The UE must attempt the emergency call. It is a matter of Network Policy and local regulation in the HPMN as to whether emergency calls are permitted if the SIM cannot be authenticated. Therefore, dependent on network policy and local regulation, the call attempt may result in a successful call establishment with the PSAP of the HPMN or equivalent simulated PSAP, or in a call rejection.

D.4.2.4 Comments

As section 2.4.1.4 with the SIM in UE1 unable to be authenticated. Whether the call is successfully established in subject to the Network Policy and local regulation of the HPMN.

V7.0 Page 37 of 40

D.4.3 UE Detectable Emergency call (SIM-less)

D.4.3.1 Preconditions

As section 2.4.1.1. In this case, there is no SIM in UE1.

D.4.3.2 Actions

As section 2.4.1.2.

D.4.3.3 Expected Result

The UE must attempt the emergency call. It is a matter of Network Policy and local regulation and local regulation in the HPMN as to whether SIM-less emergency calls are permitted. Therefore, dependent on network policy and local regulation, the call attempt may result in a successful call establishment with the PSAP of the HPMN or equivalent simulated PSAP, or in a call rejection.

D.4.3.4 Comments

As section 2.4.1.4 with no SIM in UE1. Whether the call is successfully established in subject to the Network Policy and local regulation of the HPMN.

V7.0 Page 38 of 40

Annex E Document Management

Document History

Version	Date	Brief Description of Change	Approval	Editor /
			Authority	Company
1.0	19 Feb	New PRD (IREG	IREG #64	Alfonso Della
	2013	CR1001).Approved at PSMC#118	PSMC	Fera, Telecom Italia
2.0	3 May 2016	CR 1002 added with S8HR description	NG #3	Veronique Verhé, SIGOS GmbH
2.1	15 May 2018	IR.25 CR1003 IREG to TADIG validation with one to one mapping of test cases	NG#7	Veronique Verhé, SIGOS GmbH
2.2	11 Oct 2019	IR.25 CR1004 Clean-up embedded Excel Sheets	NG#10	Veronique Verhé, SIGOS GmbH
3.0	6 April 2020	IR.25 CR1005 Clean-up embedded Excel sheets and convergence S8HR-LBO	NG	Veronique Verhé, SIGOS GmbH
4.0	15 Oct 2020	IR.25 CR1006 IR.25 CR LBO Removal	NG#12	Veronique Verhé, SIGOS GmbH
5.0	12 May 2021	IR.25 CR1007 Clarification of EPS attach result of different VoLTE network type etc	NG#13	Veronique Verhé, SIGOS GmbH
6.0	21 Oct 2021	IR.25 CR1008 Adding Text for Supplementary Services CR1009 Adding further MMTEL services + other corrections	NG#14	Veronique Verhé, SIGOS GmbH
6.1	5th May 2022	IR.25 CR1010. Editorial corrections to Test Book in Annex A.	NG#15	Wayne Cutler GSMA
7.0	11th October 2022	IR.25 CR 1011. Adding additional HPMN-only emergency call tests.	NG#16	Wayne Cutler GSMA

Other Information

Туре	Description
Document Owner	NG
Editor / Company	Wayne Cutler (GSMA)

It is our intention to provide a quality product for your use. If you find any errors or omissions, please contact us with your comments. You may notify us at prd@gsma.com

V7.0 Page 39 of 40

Your comments or suggestions & questions are always welcome.

V7.0 Page 40 of 40